Stock Code: 4979



LUXNET CORPORATION

2023 Annual Report

Notice to readers

This English-version annual report is a summary translation of the Chinese version and is not an official document of the shareholders' meeting. If there is any discrepancy between the English and Chinese versions, the Chinese version shall prevail.

Annual report is available at

Market Observation Post System: https://mops.twse.com.tw and

LuxNet website: http://www.luxnetcorp.com.tw

1. Name, title and contact number of spokesperson

Spokesperson

Name: Ya Yu Wang Title: Advisory Specialist Tel: 886-3-4525188

E-mail: kelly.Wang@luxnetcorp.com.tw

Deputy Spokesperson Name: Chien Chu Chih Title: Chief Financial Officer

Tel: 886-3-4525188

E-mail: Frank.Chih@luxnetcorp.com.tw

2. Headquarters, Branches and Plant address and contact number

Name: Headquarters /Plant

Address: No.6, Hejiang Rd., Zhongli Dist., Taoyuan City 32061, Taiwan (R.O.C.)

Tel: 886-3- 4525188

3. Name, address, website and contact number of Stock transfer agency

Name: CTBC Bank Co., Ltd. Transfer Agency

Address: 5F, No. 83, Section 1, Chongqing South Road, Taipei City

Tel: (02)6636-5566

Website: www.ecorp.chinatrust.com.tw

4. Name, Firm, address, and contact number of the acting independent Auditors

Auditors: Cheng, Ching-Piao \ Chen, Kuo-Shuai

CPA Firm: Ernst & Young

Address: 27F., No.1088, Zhongzheng Rd., Taoyuan Dist., , Taoyuan City 33045, Taiwan, R.O.C, Taiwan

Website: https://www.ey.com

Tel: 886-3-319-8888

5. Name of any exchanges where the Company's securities are traded offshore, and the method by which to access information on said offshore securities: N/A

6. Corporate Website: http://www.luxnetcorp.com.tw

Table of Contents	
I. Letter to Shareholders	1
II. Company Profile	3
2.1 Date of Incorporation	3
2.2 Corporate Milestones	3
III. Corporate Governance Report	6
3.1 Organization	
3.2 Information on the Company's Directors, Supervisors, President, Vice President and Manageme all company's divisions and branch units	
3.3Remuneration of Directors, President and Vice President within the most recent year	
3.4 Implementation of Corporate Governance	
3.5 Information on CPA Fees	
3.6 Information on Replacement of CPA.	
3.7 The Chairman, President, or Chief Financial or accounting manager of the Company who has	70
worked for the firm of the CPA or its affiliated companies within the most recent	
year	
3.8 Changes in Shareholding and Shares Pledged by the Directors, Supervisors, Managers and Shareholders with 10% Shareholdings or More during the most recent year and the period before the p	ub-
lished date of annual report	
3.9 Information on relationship among Top ten shareholders	
3.10 The total number of shares and total equity stake held in any single enterprise by the Company	
Directors, Managerial Officers, and any companies controlled either directly or indirectly by the	
Company	
IV. Capital Overview	
4.1 Capital and Shares	
4.2 Status of Corporate Bonds	
4.3 Status of Preffered stocks	
4.4 Status of GDR/ADR	
4.5 Status of Employee Stock Options	
4.6 Status of Restricted Employee Shares	
4.7 Mergers and acquisitions or issuance of new shares by transfer of shares of other companies	
4.8 Implementation of capital utilization plan.	
V. Business Overview	
5.1 Business Overview	
5.2 Market Outlook and Production and Sales Overview	
5.3 Human resouces in the last two years	
5.4 Environmental Protection Expenditure	
5.5 Labor-Management Relationship.	
5.6 Cyber Security Management	
5.7 Major Contract	
VI. Financial Information	
6.1 Financial Summary forFive-Year	
6.2 Financial Analysis for Five-Year	
6.3 Audit Committee's Review Report	
6.4 Consolidated Financial Statements and Independent Auditors' Report	
6.5 Parent Company Only Financial Statements and Independent Auditors' Report	
6.6 Disclosure of the Impact on Company's Financial Status Due to Financial Difficulties experience	
by the Company or its affiliated enterprises	
VII. Financial Status, Financial Performance, and Risk Management	
7.1 Financial Status	
7.2 Financial Performance	
7.3 Cash Flow	
7.4 Major Capital Expenditures and impact on Finance and Business during the recent year	
7.5 Investment Policy in the Last Year, Main Causes for Profits or Losses, Improvement Plans and I vestment Plans for the Coming Year	

7.6 Analysis of Risk Management	128
7.7 Other Materiality	
VIII. Special Disclosure	132
8.1 Summary of Affiliated Companies	132
8.2 Private placement securities for the most recent year and the period before the published	date of
annual report	136
8.3 Holdings or disposals of the Company's shares by affiliates for the most recent year and t	he period
before the published date of Annual report.	136
8.4 Other necessary Supplementary Notes	136
IX. Any Events Had Significant Impacts on Shareholders' Interests or Security Prices as Stat	ed in Item 2
Paragraph 2 of Article 36 of Securities and Exchange Act for the most recent year and the	ne period be-
fore the published date of annual report.	137
Appendix I: Consolidated Financial Statements As of December 31, 2023 and 2022 and for the	he years then
ended	
Appendix II: Parent-company-only Financial Statements As of December 31, 2023 and 2022	and for the
years then ended	

I. Letter to Shareholders

Dear Shareholders.

In 2023, the global economy faced numerous negative impacts such as continued international inflationary pressure, a deadlock in the Ukraine-Russia war, a slowdown in China's economy, and the growing effects of climate change. However, the AI boom swept across the globe, naturally driving the world towards a higher level of technological life. This surge has led to increasingly stringent computational power requirements for data centers, as well as a faster upgrade in the transmission rate of optical communication lines. As a result, in 2023, our company continued to benefit from the global demand for high-speed data center products, which drove steady growth in our performance and an increase in the utilization rate of production capacity. Supported by the company's internal deepening of lean management strategies, there was a significant improvement in revenue and profit in 2023 compared to 2022.

Overview of Business 2023:

- 1. The company upholds the corporate culture of "integrity, harmony, performance orientation, and sustainable management," and adheres to the management belief of "being accountable and continuously innovative." We are committed to the business goal of new product development and continuous improvement of product quality.
 In recent years, the company's core development has been focused on the manufacturing technology and services of high-speed products for data centers. We strive for market differentiation through independent development and manufacturing services while implementing systematic operational management to enhance the company's performance.
- 2. Implementation Results of Business Plans:
 - The company achieved a revenue of NT\$2.96 billion in the fiscal year 2023, an increase of 124% compared to NT\$1.32 billion in fiscal year 2022. The net profit after tax for the fiscal year 2023 was NT\$442 million, with a basic earnings per share of NT\$3.34.
- 3. Financial Income and Profitability Analysis:
 - The cash inflow for the year 2023 was NT\$1.35 billion (including a cash inflow from operating activities of NT\$502 million, cash outflow from investment activities of NT\$55 million, and cash flows from financing activities of NT\$910 million). The ending cash balance was NT\$1.83 billion, with a debt ratio of 14%. In the fiscal year 2023, profitability grew as a result of continued operating revenue growth in North America, as well as ongoing management excellence and product mix optimization. For other financial details, please refer to the attached financial statements.
- 4. Research and development status:

The company's total investment in research and development for the fiscal year 2023 was NT\$53.94 million, a decrease of 19% compared to NT\$66.64 million in fiscal year 2022. In the spirit of efficient utilization of resources, it was prudently assessed that the investment in R&D expenses would result in a slight decrease compared to FY2022.

The products developed by the Company are mainly used in 5G transmission and data center for AI, with transmission distance ranging from 80km to 120km.

The completed transmitter components include 10G/25G DFB LD for 5G forward transmission and 40-63mW CW LD for 400G data transmission. The optical receiver components include PD products such as TO and ROSA. The current focus is on the development of 100mW CW LD for 800G data transmission and Advanced Packaging Technologies.

Although facing uncertainties such as inflation, geopolitical tensions, and the state of the US economy, the global economy is also experiencing the positive impacts brought forth by the flourishing of AI technology. Our company, recognizing these dynamics, is poised to leverage its vertical integration capabilities to develop high-speed products and expand its contract manufacturing business. We are committed to deepening and enhancing our research and development capabilities, while continuously improving through lean management practices to ensure comprehensive customer satisfaction. Through these efforts, we aim to strengthen customer relationships and deliver improved operational performance in 2024 of our existence, as a token of gratitude for the support of our shareholders. We extend our heartfelt appreciation to our shareholders for their unwavering support and trust in our company, and we humbly ask for their continued encouragement. Thank you.

Chairman Huei Ming Chien

II. Company Profile

- 2.1 Date of Incorporation: November 15, 2001.
- 2.2 Corporate Milestones:
 - Dr. Hsien Hsing Kung formally established Luxnet Corporation in Silicon Valley, with a capital of 8 million US dollars, as a photoelectric semiconductor company, focusing on the development of LED, founder Dr. Hsien Hsing Kung as the chairman.
 - Invest in the development of optical communication components with existing optoelectronic semiconductor technology. The capital was increased by US\$18 million.
 - 2001 Luxnet Corporation invested by 華星光通科技有限公司 with a paid-up capital of NT\$90,000 thousand.
 - 2002 Changed registration to a company limited by shares---華星光通科技股份有限公司
 - In order to fully develop the production and sales of optical communication components, Luxnet U.S.A. transferred all business and technology back to Taiwan Luxnet., with Dr. James Chang as the general manager. The capital was increased by NT\$20,500 thousand and the paid-up capital reached NT\$110,500 thousand.
 - In order to build new optical communication sub-module packaging (TO & ROSA) production line, Capital increased by NT\$147,103 thousand, and paid-up capital was NT\$257,603 thousand. Luxnet Corporation began to transfer its shares, which were transferred by the investors who originally held Luxnet Corporation. A total of 7,663,089 shares were transferred with the approval of the Investment Review Committee.
 - 2005 Luxnet Corporation continued to transfer its shares, which were transferred by the investors who originally held Luxnet Corporation. A total of 18,931,311 shares were transferred with the approval of the Investment Review Committee.
 - 2006 Luxnet Corporation continued to transfer its shares, which were transferred by the investors who originally held Luxnet Corporation. A total of 723,508 shares were transferred with the approval of the Investment Review Committee.
 - Venglobal Capital Fund III, L.P. transferred its equity interest to a significant shareholder, Fuding Venture Capital Co., Ltd.
 - In order to expand production capacity demand, the factory was leased in Zhongli Industrial Park to produce packaging and optical sub-module components, and the former Longtan plant mainly produced wafers and entered the FTTH PON market. Established a mainland subsidiary Suzhou Toptrans Optoelectronics Co., Ltd. In January, due to the execution of employee stock options, the capital was increased by NT\$7,070 thousand, and the paid-up capital reached NT\$264,673 thousand. In order to expand production capacity demand and enhance working capital, the capital was increased by NT\$40,000 thousand, and the paid-up capital reached NT\$304,673 thousand in August.
 - The Zhongli plant added a new packaging (TO56) production line and a sub-module packaging (BOSA) production line. In February, due to the execution of employee stock options, the capital was increased by NT\$8,775 thousand, and then the paid-in capital reach NT\$313,448 thousand.
 - Executed employee stock options, increased capital by NT\$9,675 thousand in January and NT\$9,310 thousand in July, respectively, and the paid-up capital reached NT\$332,433 thousand.
 - In February of the 100th year of the Republic of China, due to the implementation of employee stock options, the capital increased by NT\$ 9,765 thousand n, and the total paid-in capital reached NT\$ 342,198 thousand . In August, the surplus and employee dividends were converted into a capital increase of NT\$13,366 thousand , and the total paid-in capital

reached NT\$355,564 thousand. In October, the capital of the executive employee was increased by NT\$22,950 thousand, and the total paid-in capital reached NT\$378,514 thousand . In December, the cash capital increase plan issued new shares and increased the capital by NT\$37,220 thousand for the initial OTC public underwriting, with a total paid-in capital of NT\$415,734 thousand .

- In September, surplus and employee bonuses were increased by NT\$14,027 thousand, resulting in a total paid-in capital of NT\$429,761 thousand, and in November, new shares were issued to increase capital by \$70,000 thousand, resulting in a total paid-in capital of NT\$499,761 thousand.
- In March, the merger of Zhongli and Longtan 2 plants into the new Hejiang plant was completed, and the surplus and employee dividends in September were converted into a capital increase of NT\$104,948 thousand, with a total paid-in capital of NT\$604,709 thousand. In October, the issuance of new shares restricting employee rights increased by NT\$3,300 thousand, and the total paid-in capital reached NT\$608,009 thousand.
- In September, surplus and employee bonuses were increased by \$14,027 thousand, resulting in a total paid-in capital of NT\$429,761 thousand, and in November, new shares were issued to increase capital by NT\$70,000 thousand, resulting in a total paid-in capital of NT\$499,761 thousand.
- In March, \$240 thousand of new shares with restricted employee rights were cancelled, resulting in a total paid-in capital of NT\$672,469 thousand.

In July, the Company issued NT\$890 thousand of new shares with restricted employee rights and cancelled NT\$617 thousand of new shares with restricted employee rights, resulting in a total paid-in capital of NT\$672,742 thousand.

In September, the Company increased its capital by NT\$67,247 thousand by transferring surplus and \$3,730 thousand by issuing new shares with restricted employee rights, resulting in a total paid-in capital of NT\$743,719 thousand.

Ranked in the top 5% of the 2014 corporate governance evaluation.

In March, 131 thousand of new shares restricting employee rights were cancelled, and the total paid-in capital decreased to NT\$743,588 thousand.

In June, 101 thousand of new shares with restricted employee rights were cancelled, and the total paid-in capital decreased to NT\$743,487 thousand. In October, new shares restricting employee rights were issued to increase capital by NT\$3,690 thousand, and treasury shares were cancelled by NT\$8,600 thousand, bringing the total paid-in capital to NT\$738,577 thousand.

Ranked in the top 5% of 2015 corporate governance evaluation.

In June, the Company issued new shares restricting employee rights by NT\$2,080 and cancelled new shares restricting employees' rights by NT\$441,000, resulting in the total paid-in capital of NT\$740,216 thousand.

In July, the Company issued the private placement of ordinary sharesby NT\$170,000, and a total paid-up capital reached NT\$910,216 thousand.

In November, NT\$500 thousand of new shares restricting employee rights were cancelled, and the total paid-in capital was decreased to NT\$909,716 thousand.

Ranked in the top 5% of 2016 corporate governance evaluation.

In February, the Company issued the private placement of ordinary shares by NT\$19,500 thousand, and the total paid-up capital reached NT\$929,216 thousand.

In April, the Company issued common shares by NT\$100,000 thousand, with a total paid-in capital of NT\$1,029,216 thousand.

Ranked in the top 5% of 2017 Corporate Governance Evaluation.

In September, NT\$510 thousand of Restricted Employee Shares was cancelled, and the total paid-up capital was decreased to NT\$1,028,706 thousand.

In January, Director Gong Xingxian resigned as the chairman of the Company due to his personal career planning, and the board of directors resolved to request Director Gong Xingxian to serve as the honorary chairman of the Company, and elected Director Zheng Dunqian to succeed him as the chairman of the Company.

In February, the corporate bonds were converted into ordinary shares of NT\$267 thousand, and the total paid-up capital reached NT\$1,028,973 thousand.

In April, Restricted Employee Shares of NT\$170 thousand was cancelled, and the total paid-up capital was down to NT\$1,028,803 thousand

In August, the issuance of Restricted Employee Shares increased by NT\$26,460 thousand, and the total paid-in capital reached NT\$1,055,263 thousand.

In January, the Company issued new shares to increase the capital by NT\$147,000 thousand, with a total paid-up capital of NT\$1,202,263 thousand.

In February, Restricted Employee Shares of NT\$2,460 was cancelled, and the total paid-in capital was reduced to NT\$1,199,803 thousand.

In June, the company issued Restricted Employee Shares by NT\$3,540 thousand, and Restricted Employee Shares of NT\$730 thousand was cancelled as well, a total paid-in capital was increased to NT\$1,202,613 thousand.

In September, Restricted Employee Shares of NT\$1,370 housand was cancealed, the total paid-in capital was down to \$ NT 1,201,243 thousand.

In February, Restricted Employee Shares of NT\$880 thousand was cancelled, and the total paid-in capital was down to NT\$1,200,363 thousand.

In May, the Company issued the private placement of ordinary shares by NT\$130,000 thousand, and Restricted Employee Shares of NT\$1,060 thousand was cancealed, and the total paid-up capital was increased to NT\$1,329,303 thousand.

In July, the 7th Board of Directors elected Ms. Kan Huimin as the chairman of the Company. In September, Restricted Employee Shares of NT\$\$2,040 thousand was cancelled, the total paid-up capital was decreased to NT\$1,327,263 thousand.

In November, Restricted Employee Shares of NT\$2,148 thousand was cancelled, and the total paid-up capital was down to NT\$1,325,115 thousand.

In April, Restricted Employee Shares of NT\$580 thousand was cancelled, and the total paid-up capital was down to NT\$1,324,535 thousand.

In May, Restricted Employee Shares of NT\$757 thousand was cancelled, and the total paid-in capital was decreased to NT\$1,323,778 thousand.

In August, Restricted Employee Shares of NT\$200 thousand was cancelled, and the total paid-up capital was down to NT\$1,323,578 thousand.

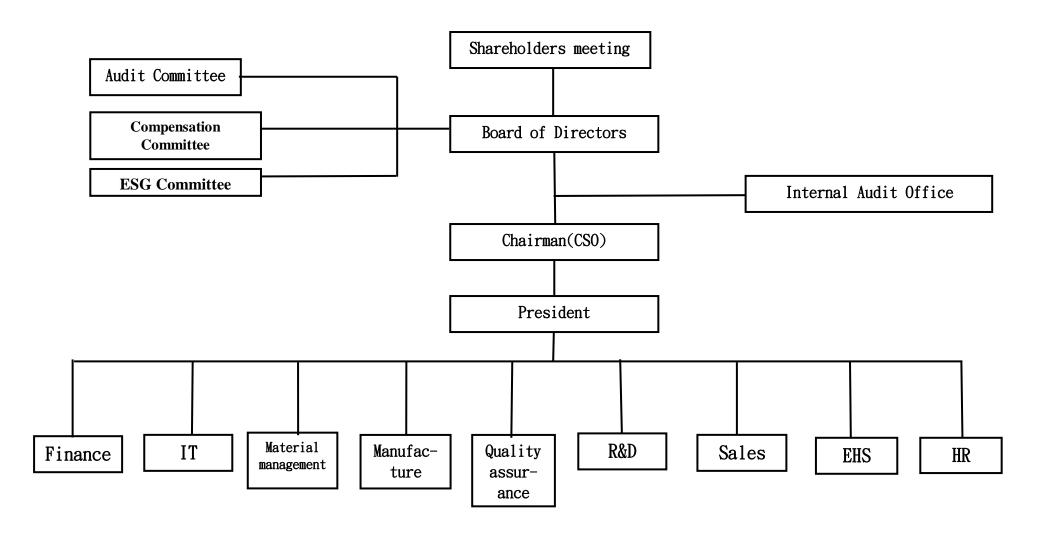
In April, Restricted Employee Shares of NT\$180 thousand was cancelled, and the total paid-up capital was decreased to NT\$1,323,398 thousand.

In December, the Company issued new shares to increase the capital by NT\$85,000 thousand, with a total paid-up capital of NT\$1,408,398 thousand.

III. Corporate Governance Report

3.1 Organization

3.1.1Organization



3.1.2 Major Corporate main Duties

Department	Main Duties Main Duties
Audit Depart- ment	To perform internal audit services of the Company and its subsidiaries. Supervise compliance with internal controls and ensure improvement.
Finance	Company accounting, cost accounting and control, taxation compliance and reporting, budgeting, financial data analysis and reporting preparation, cashier and cash management, foreign exchange risk management. Investor relations and affairs shareholder services.
Quality assurance	Incoming material inspection, shipment inspection, product quality control, RMA processing, quality concept education and publicity, quality system operation, cultural management center.
Material man- agement	Equipment/raw materials and general goods procurement, supplier management, warehousing management, material sending and receiving, product shipment, production planning scheduling, capacity allocation, material requirements planning, etc.
	Process Management: Implementation of mass production, process improvement, enhancement of yield and efficiency.
Manufacture	Equipment Management: Planning, installation, maintenance, and repair of production equipment to increase utilization rates.
	Production Management: Execution of production plans, control of production costs, and management of personnel scheduling.
Sales	Responsible for domestic and foreign business development, marketing, shipment arrangement, customer management, collection management, etc. Market research and analysis, product marketing, pricing strategy, etc.
R&D	Die product design and development, packaging technology and product development, packaging and sub-module packaging component design and development, module design and development, product verification, sample production, etc.
EHS	 Plan and implement ISO14001/ISO45001 and other management systems. Planning, application and change of air/water/waste/toxic permits. Process-related environmental/occupational safety regulations control Planning and implementation of occupational safety/environmental protection education and training. Factory environmental safety inspection and management. Contractor safety management mechanism, supervision and management. Emergency response training and implementation in the factory. Water, electricity, air conditioning, related system equipment management and general/general affairs management in the factory.
IT	Computer network software and hardware management, maintenance and integration of various systems of the company.
HR	Executing internal human resources tasks, including recruitment and selection, training and development, compensation and benefits, employee relations, and performance evaluation.

3.2 Information on the Company's Directors, Supervisors, President, Vice President and Management of all company's divisions and branch units

3.2.1 Directors

3.2.1.1 Information of Directors

2024/4/16: Unit: shares; %

Tide	National	Name	Gender Age	Date of election	Term (Years)	i ii	Shareholding elected		Number of shi		Current shareholding spouse and m children	of	Sharehing by nomine arrange	old- ee	`	Current adjunct positions at the Company and other companies	rela	s or atior	super iship in sec	visor	lirec- s with ouse degree
							Shares	(%)	Shares	(%)	Shares	(%)	Shares	(%)			Title	Name	Relation		
Chair- man(CSO	R.O. C	Huei Ming Chien	Female 51~60	2021/7/7	3	2021/7/7	12,000	0.01	31,541	0.02	508,000	0.36	0	0	ter	CSO LUXNET Corp. Chirman Optoway Technology Inc		_		_	
Vice Chairman	С	TriKnig ht Capital Corporation	-	2021/7/7	3	2017/10/5	14,680,990	11.04	9,730,990	6.91	0	0	0	0	_	_	_	_	_	_	

Title	National	Name	Gender Age	Date of election	Term (Years)	Date (First Elected)	Shareholding elected Shares	when	Number of sh currently held Shares		Current shareholding spouse and n children Shares	ninor	Shareling by nominarrang	ee emen	Main experience (educational back-ground)	Current adjunct positions at the Company and other companies	tor	s or s	super nship in sec	ਰ visors of spo	with use
	R.O. C	Representative: : Duen-Chia	Male 61~70	2021/7/7	3	2018/6/29	70,000	0.05	70,000	0.05	C		0) (MBA, Columbia University, Director, Appier Holdings Inc. Independent Director, TAYA ELECTRIC WIRE &CABLE CO., LTD Chairman, LuxNet Corp Chairman, Clientron Director, Clientron President, UMC Capital Corporation President director, Lien-he management consulting Co., Ltd Executive director and Taiwan President, Morgan Stanley Asia Limited. Executive director, Goldman Sachs Asia L.L.C	Chairman, TGVest Capital Co., Ltd. Chairman, TriKnight Capital Co., Ltd.,. Independent Director EDOM Technology Corp. Independent Director Asia Polymer Corp. Director, FuSheng Precision Co., Ltd. Independent Director, Elite Material Co., Ltd. Director, Advanced Energy Solution Holding Co., Ltd. Director, Minson Integration, Inc Director, AcSiP Technology Corp Director, uPI semiconductor corp Independent Director, Chenhui Biotechnology Co., Ltd.		_	_	_	
Director	R.O. C	Chih Cheng Chien	Male 71~80	2021/7/7	3	2021/7/7	0	0	0	0	() () ()	Da Lin High School Undergraduate Chairman, Optoway Technology Inc Founder, EZCONN CORPORATION	Director, Optoway Technology Inc	_	_	_	_	-
Director	С	YSI Invest- ment	_	2021/7/7	3	2018/6/29	1,878,579	1.41	939,579	0.67	C				_	_	_	_	_	_	

Title	National	Name	Gender Age	Date of election	Term (Years)	Date (First Elected)	Shareholding elected Shares		Number of sh currently held Shares		Current shareholding spouse and n children Shares	ninor	Shareling by nominarrang	ee ement	Main experience (educational background)	Current adjunct positions at the Company and other companies	tor rel or	s or s ation withi	superv ship on sec	isors of spo	with 1se
	R.O.	Corpo- rattion													Master of Civil Engineering, Illinois	President and Chairman, Infostone					
		Representative: : Ming Shi	Male 61~70	2021/7/7		2021/7/7	0	0	0	0)) () () (Institute of Technology, USA Master of Computer Science, Florida Polytechnic University Vice Chairman, KINGSTATE ELEC- TRONICS CORPORATION	Communication Consultant (Shen-	_	_	_	_	
Independent Director	R.O. C	Yung Sheng Liu	Male 81~90	2021/7/7	3	2010/12/1	0	0	0	O			0) (PhD in Applied Physics, Cornell University, USA Bachelor of Physics, National Taiwan University Director of GE Research Center and Chief Director of DARPA's Optical Communication Research Program Vice President of Industrial Technology Research Institute and Director of Institute of Optoelectronics Director of the Institute of Optoelectronics and Director of the Optoelectronics Center of Tsinghua University Wanghong Chair Professor of Electronics, Tsinghua University Vice President of Tsinghua University	Electrical and Electronic Manufacturers' Association Honorary Advisor, Taiwan Honorary Chair Professor of Tsinghua University Member of the Supervisory Committee of the School of Semiconductors, Tsinghua University Executive Director and Chief Consultant of Optoelectronic Industry			_	_	

Title	National	Name	Gender Age	Date of election	Term (Years)	Date (First Elected)	Shareholding elected Shares	when (%)	Number of sh currently held Shares		Current shareholding spouse and m children Shares	inor	Sharehing by nomine arrange Shares	ee ement	Main experience (educational background)	Current adjunct positions at the Company and other companies	tors rela or v	or su tionsl	
															and Vice President of Taiwan Union University System (Tsinghua, Jiaotong University, Central Committee, Yangming).				
Independent Director	R.O. C	Ruei Ming Jamp	Male 71~80	2021/7/7	3	2017/5/26	0	0	0	C	0	C	0	0	Ph.D. in Computer Science, Pennsylvania State University, US Partner Acorn Campus	Partner Acorn Campus Director, WINCOMM CORP. Director, Toplogis, Inc. Director, STRATEGY COMPAN- ION TAIWAN CORP. Director, LIQUIDLEDS LIGHT- ING CORP. Director, Leading Group Biotech- nology Limited Director, Alliance Materials		_	_ Non e

Title	National	Name	Gender Age	Date of election	Term (Years)	Date (First Elected)	Shareholding elected Shares	g when	Number of sh currently held Shares		Current shareholding spouse and m children Shares	ninor	Sharehing by nomine arrange	ee ement	Main experience (educational background)	Current adjunct positions at the Company and other companies	tors	s or s ation withi	superv ship o	eis, directisors with free spouse ond degree
																Director, Virtual Man Director, Aidmics Biotechnology Director, Rob Web Tech Co. Ltd Director, H3 Platform, Inc.				
Independen Director	R.O.	Yi Hua Chung		2021/7/7	3	2018/6/29	0	0	0	C	0	(0	0	Bachelor of Electrical Engineering, National Tsing Hua University President & CEO TPK President Da Shen Investment Corp. Idpbg VP & / BG President Foxcon	Chairman AcSiP Technology Corp Director FENG TAY ENTER- PRISES CO., LTD Director Fanwei Material Technology Co., Ltd. Director YU RUEI CORP.	_	_		Non e

Note: Director Hsing Hsien Kung was automatically dismissed from his position on February 7, 2024, due to transferring more than half of his shares held at the time of his election. Director Chihping Kuo resigned from his position on July 24, 2023, due to personal business commitments.

3.2.1.2 Major Shareholders of Corporate Shareholders

Name of corporate	Name of corporate	Shareholding ratio%
YSI In-vestment Corporation	TriKnight Capital Corporation	100.00
	United Microelectronics Corporation	40.00
	Taiwan Life Insurance Co., Ltd.	15.00
	Mercuries Life Insurance Co., Ltd.	7.50
	WIN CHANNEL LIMITED	6.00
	SUNPLUS TECHNOLOGY CO., LTD	5.00
TriKnight Capital Corporation	SIMPLO TECHNOLOGY CO., LTD.	5.00
S	UNIVERSAL GLOBAL SCIENTIFIC INDUSTRIAL CO., LTD	5.00
	ITE TECH. INC	5.00
	NOVATEK MICROELECTRONICS CORP.	4.67
	PixArt Imaging Inc.	2.50

3.2.1.3 Major Shareholders of Major Corporate Shareholders

Name of Institutional shareholder	Major shareholders of institutional shareholders and	Shareholding ratio%
	JPMorgan Chase Bank, N.A. acting in its capacity as depositary and representative to the holders of ADRs	5.37
	Hsun Chieh Investment Co., Ltd.	3.53
	Fubon Life Insurance Co, Ltd.	3.01
	Silicon Integrated Systems Corp.	2.13
United Microelectronics Corporation	T aiwan Life Insurance Co, Ltd.	1.79
Corporation	Yann Yuan Investment Co., Ltd.	1.54
	New Labor Pension Fund	1.52
	China Life Insurance Co, Ltd.	1.29
	Citibank in custody for Norges Bank	1.28
	Citibank Taiwan in custody for Government of Singapore	1.20
Taiwan Life Insurance Co., Ltd.	CTBC Financial Holding Co., Ltd.	100.00
	Mercuries & Associates Holding Ltd.	32.21
Mercuries Life Insurance Co., Ltd.	Prosper Asia Investment Limited)	4.99
unce Co., Ltu.	Shanglin Investment Co., Ltd.	3.70

Name of Institutional shareholder	Major shareholders of institutional shareholders and	Shareholding ratio%
	Shuren Investment Co., Ltd.	3.70
	Mercury Fu Bao Co., Ltd.	2.72
	Mercuries & Associates,Ltd.	1.69
	Li Chien Hsiung	0.74
	J.P. Morgan Chase Bank as Custodian of Vanguard Emerging Market Stock Index Fund Account	0.64
	Standard Chartered Custody iShares Emerging Markets ETF	0.63
	Chase as Custodian of Advanced Starlight Advanced Aggregate International Stock Index	0.62
	Chou-Chye Huang	15.67
	De-Zhong Liu	2.11
	Global View Co., Ltd.	1.70
	Chih-Hao Gong	1.29
	Polunin Emerging Markets Small Cap Fund, LLC	1.19
	Wen-Qin Lee	1.15
	JPMorgan Chase Bank Taipei Branch is entrusted with	
	the custody of the Van Gard Emerging Markets Stock	
	Index Fund Investment Account of the Manager of the	0.99
SUNPLUS TECH-	Van Gard Group	
NOLOGY CO., LTD	JPMorgan Chase Bank, Taipei Branch is entrusted with the custody of Advanced Starlight Fund Company's series of	0.04
	funds Advanced Aggregate International Stock Index Fund Investment Account	0.94
	Citigroup (Taiwan) Commercial Bank is entrusted with the custody of the investment account of the Norwegian Cen-	0.63
	tral Bank	
	The Business Department of Standard Chartered International Commercial Bank is entrusted to keep the New York City Group Trust Investment Account	0.62
	Fubon Life Insurance Co., Ltd	5.00
	Hyield Venture Capital Co., Ltd.	4.44
SIMPLO TECHNOL-	Bon Shin International Investment Co.,	4.18
OGY CO., LTD.	Standard Chartered Bank ("Fidelity") as custodian of Fidelity Education: Fidelity Investment Account Investment Account	3.51

Name of Institutional shareholder	Major shareholders of institutional shareholders and	Shareholding ratio%
	Chunghwa Post Co., Ltd	2.50
	China Life Insurance Co., Ltd.	2.40
	Standard Chartered Bank (Department of Business) as custodian of Fidelity North Star Fund Account	2.07
	Standard Chartered Bank (Department of Business) as custodian of Swedbank's Robert Global Fund Investment Account	1.62
	Standard Chartered Bank (Department of Business) as custodian of Swedbank's Robotech Investment Account	1.62
	Citibank (Taiwan) Limited as custodian of Norges Bank Investment Account	1.52
UNIVERSAL GLOBAL SCIENTIFIC INDUS- TRIAL CO., LTD	Universal Global Technology Co., Limited HK	100.00
	United Microelectronics Corp	8.66
	Hu, Chun-yang	1.23
	BANK TAIWAN LIFE INSURANCE CO., LTD.	1.12
	Vanguard Emerging Markets Stock Index Fund Account in custody of J.P. Morgan Asset Management	1.07
ITE TECH. INC	Hsien-Jin Star Fund Series – Advanced International ETF Investment Account in custody of JP Morgan Chase Bank Taipei Branch	1.03
	Taipei Fubon Commercial Bank Co., Ltd	0.89
	Tong-An Investment Co., Ltd	0.67
	Rui Meng Financial Advisory Co., Ltd.	0.66
	JIA YUAN Investment Co., Ltd	0.62
	Hsun Chieh Investment Co., Ltd	0.62
	Fubon Life Insurance Co., Ltd	3.64
	Yuanta Taiwan Dividend Plus ETF	3.16
	United Microelectronics Corp.	2.17
	Government of Singapore	1.71
NOVATEK MICROE-	Central Bank of Norway	1.52
LECTRONICS CORP.	Tai-Shung ,Ho	1.40
	JPMorgan Chase Bank N.A., Taipei Branch in custody for Vanguard Total International Stock Index Fund, a series of Vanguard Star Funds	1.24
	New Labor Pension Fund	1.20

Name of Institutional shareholder	Major shareholders of institutional shareholders and	Shareholding ratio%
	JPMorgan Chase Bank, in custody for ABP Retirement Fund	1.20
	Tommy Chen	1.20
	Taiwan Life Insurance Co., Ltd	2.83
	Hsun Chieh Investment Co., Ltd	2.70
	Sen-Huang Huang	2.18
	China Trust in custody of PixArt Imaging Inc. of employ- ee stock trust account	1.82
	Swedbank Robur Technology	1.82
PixArt Imaging Inc.	Yuan Ting Investment Co., Ltd.	1.44
	China Trust in custody of PixArt Imaging Inc. of employ- ee stock trust account	1.41
	PixArt International (Samoa)Ltd. Overseas Foreign Employees Colletive	1.15
	Vanguard Emerging Markets Stock Index Fund, a series of Vanguard International Equity Index Fund	1.10
	United Microelectronics Corp	1.09

3.2.2.The expertise of the directors, the diversity policy of the board and the independence of the board 3.2.2.1 Disclosure of professional qualifications of directors and independence of independent directors .

2024/5/3

Criteria		Independence	Number of Other
		Criteria	Public Companies
Name	Professional Qualifications and		in Which the Indi-
			vidual is Concur-
	Experience		rently Serving as
			an Independent
			Director
Huei Ming			
Chien			-
Duen-Chian	1. Professional qualifications and	Not applied	4
Cneng	experience of directors please refer	Not applica-	4
Chih Cheng	to pages8-12and page18.	ble	
Chien	2 Name of 1'm 4 and in my 1 and a second		-
Ming Shi	2. None of directors is under any of		-
Yung Sheng Liu	the following circumstances of		1
Ruei Ming Jamp	Company Act article 30.	(Note)	-
Yi Hua Chung			-

Note: All independent directors qualify for independence as follows:

1. Not a governmental, juridical person or its representative as defined in Article 27 of

the Company Law.

- 2. No more than three independent directors of other public companies.
- 3. During the two years prior to the election and during the term of office, there has been no of the following circumstances:
- 1. To be an employee of the company or any of its affiliates.
- 2. A director or supervisor of the company or any of its affiliates. Not apply to independent directors appointed in accordance with the Act or the laws and regulations of the local country by, and concurrently serving as such at, a public company and its parent or subsidiary or a subsidiary of the same parent.
- 3. A natural-person shareholder who holds shares, together with those held by the person's spouse, minor children, or held by the person under others' names, in an aggregate of one percent or more of the total number of issued shares of the company or ranking in the top 10 in holdings.
- 4. A spouse, relative within the second degree of kinship, or lineal relative within the third degree of kinship, of a managerial officer under subparagraph 1 or any of the persons in the preceding two subparagraphs.
- 5. A director, supervisor, or employee of a corporate shareholder that directly holds five percent or more of the total number of issued shares of the company, or that ranks among the top five in shareholdings, or that designates its representative to serve as a director or supervisor of the company under Article 27, paragraph 1 or 2 of the Company Act. Not apply to independent directors appointed in accordance with the Act or the laws and regulations of the local country by, and concurrently serving as such at, a public company and its parent or subsidiary or a subsidiary of the same parent.
- 6. If a majority of the company's director seats or voting shares and those of any other company are controlled by the same person: not a director, supervisor, or employee of that other company. Not apply to independent directors appointed in accordance with the Act or the laws and regulations of the local country by, and concurrently serving as such at, a public company and its parent or subsidiary or a subsidiary of the same parent
- 7. If the chairman, president, or person holding an equivalent position of the Company and a person in any of those positions at another company or institution are the same person or are spouses: not a director (or governor), supervisor, or employee of that other company or institution.
- 8. A director, supervisor, officer, or shareholder holding five percent or more of the shares, of a specified company or institution that has a financial or business relationship with the Company.
- 9. A professional individual who, or an owner, partner, director, supervisor, or officer of a sole proprietorship, partnership, company, or institution that, provides auditing services to the Company or any affiliate of the company, or that provides commercial, legal, financial, accounting or related services to the company or any affiliate of the company for which the provider in the past 2 years has received cumulative compensation exceeding NT\$500,000, or a spouse thereof; provided, this restriction does not apply to a member of the remuneration committee.

3.2.2.2 Diversity of the Board of Directors:

Board Diversity: The Company has established a Corporate Governance Practice Code to define the structure of the Board of Directors. Considering the Company's scale of business development and the shareholding status of major shareholders, the appropriate number of director seats shall be determined based on practical operational needs. The composition of the Board should align with the operational and developmental needs of the Company by adopting a suitable diversification policy, including but not limited to the following two major criteria:

- (A) Basic qualifications and values: gender, age, nationality, race and culture, etc.
- (B) Professional knowledge and skills: professional background (e.g., law, accounting, industry, finance, marketing or technology), professional skills and industry experience, etc.

At the 2021 Annual General Meeting of Shareholders (2021/7/7), nine directors (including three independent directors) were elected to the Board of Directors.

Management Objectives:

- (A) The board of directors shall include at least one female director.
- (B) The number of directors who are also managers of the Company shall not exceed one-third of the number of directors.
- (C) No more than two of the directors shall be related to each other by consanguinity or affinity within two degrees.

Target achievement:

- (A) The Board of Directors includes one female director.
- (B) One of the directors of the Company is also a manager of the Company.
- (C) There is no spouse or relative within two degrees of kinship among the directors.

At the Annual General Meeting held on July 7, 2021, the Company elected a total of nine directors (including three independent directors). As of the printing of this annual report, there are seven directors (including three independent directors) due to the automatic dismissal of Director Gong Xingxian on February 7, 2024, for transferring more than half of his shares held at the time of his election, and the resignation of Director Guo Zhiping on July 24, 2023, due to personal business commitments.

The Company is committed to implementing a policy of diversity among the Board of Directors. In terms of professional background, Chairman Chien Hui-min has deep expertise in the optical communication industry, with professional skills ranging from business development to operational management (including finance, accounting, and taxation). Vice Chairman Cheng Tun-chien has a venture capital background, with extensive knowledge of capital markets and the industrial environment. Directors Chien Chih-cheng and Gong Xingxian have decades of experience in the optical communication industry, possessing expertise in industry development and company operations. Director Shih Ming excels in global network communication information, providing diverse intelligence. Director Guo Zhiping has expertise in the R&D of optical communication products. Independent Director Liu Rong-sheng, a pioneer in academic-industrial technologies, brings a blend of academic and industrial expertise. Independent Director Cheng Jui-ming specializes in investment in Silicon Valley startups, offering strategic planning in diverse industries. Independent Director Chung

Yi-hua brings expertise in multinational corporate operations.

All board members are of Taiwanese nationality. At the time of election, the Board consisted of nine directors, including three independent directors, making up 33.33% of the board. The tenure of independent directors ranges from 2 to 14 years. In terms of gender diversity, the board includes one female director, accounting for 11%. Regarding the age distribution, one director is aged 51-60, two directors are aged 61-70, five directors are aged 71-80, and one director is aged 81-90. Additionally, there is one director who is an employee, representing 11.11% of the board.

More than half of the members have industrial experience, and they have extensive experience and expertise in business and management fields, as well as different fields and work backgrounds, so that they can effectively perform the duties of board members and complement each other in a diversified manner, which is in line with the policy management objective of diversified board members.

The members of the Board of Directors are diversified according to their academic experience, areas of expertise and relevant backgrounds:

Core Diversity	Basic in	Basic information Industry Experience/ Professional Skill											
Item Name of Director	Gender	Age	Employee	Judgment of Opera- tion	Analysis of accounting and finance	Business manage- ment	Crisis manage- ment	Industry Knowledge	Perspective of International Market	Leadership	Decision Making		
Huei Ming Chien	Female	51~60	V (note)	v	v	v	v	v	v	v	v		
Duen-Chian Cheng	Male	61~70		v	V	V	V		V	v	v		
Chih Cheng Chien	Male	71~80		v	V	V	V	V	v	v	v		
Hsing Hsien Kung(Note)	Male	71~80		v	V	V	V	V	v	v	v		
Ming Shi	Male	71~80		v	v	v	v	v	v	v	v		
Chih Ping Kuo (Note)	Male	71~80		v		V	V	v	V	v	v		
Yung Sheng Liu	Male	81~90		v			v	v	v	v	v		
Ruei Ming Jamp	Male	71~80		v	v	v	v		v	v	v		
Yi Hua Chung	Male	61-70		v	v	v	v		v	v	v		

Note: Director Hsing Hsien Kung was automatically dismissed from his position on February 7, 2024, due to transferring more than half of his shares held at the time of his election. Director Chihping Kuo resigned from his position on July 24, 2023, due to personal business commitments.

Chairman Huei Ming Chien also assumed the role of Chief Strategy Officer on March 16, 2023.

3.2.2.3 Independence of the Board of Directors:

At the Annual General Meeting on July 7, 2021, a total of nine directors were elected, including three independent directors, making up 33.33% of the board. One independent director has served more than three consecutive terms, but continues to serve because of his ability to provide forward-looking guidance to the Company's industry and his familiarity with related corporate governance, which is beneficial to the Company.

There is no spouse or relative within the second degree among the directors and there is no Article 26-3, Paragraph 3 and Paragraph 4 of the Securities and Exchange Act).

The directors shall exercise with a high degree of self-discipline and shall not participate in the discussion of or vote on any resolution proposed by the board of directors if they have an interest in the resolution or the legal entity they represent, and shall recuse themselves from the discussion of or vote on the resolution if it is harmful to the interests of the Company.

3.2.2 Information on the Company's Directors, Supervisors, President, Vice President and Management of all company's divisions and branch units

2024/4/16 : Unit : Share : %

Title	Nationality	Name	Shareholding Spouse & Minor Shareholding by Nominee Arrangement Experience (Education)		Evention of (Education)	Other Position	Spous	gers whees or Work Degree	Vithin es of							
le	nality	me	ıder	Effective	Shares	%	Shares	%	Shares	%	Experience (Education)		Title	Name	Relation	s) (Note)
Chair- man(CSO)	R.O.C	Huel Willig	Female	2023/3/16	12,000	0.01	30,000	0.02	1,678,000		University of Central Oklahoma Master Chairman, Optoway Technology Inc Chairman, Luxnet corp.	1	_	_	_	None
Vice President	R.O.C	Ta Tsung Lin	Male	2021/8/5	0	0	0	0	0	0	Master of Optoelectronic Engineering, National Chiao Tung University Associate Director of Product R&D Department, Zhengji Technology.	_	_	_	_	None
CFO	R.O.C	Chien Chu Chih	Male	2023/3/16	0	0	0	0	0		Master of Accounting, National Cheng Kung University CFO,MIKOBEAUTE INTERNATIONAL CO.,LTD		_		_	None

Note1: The Board of Directors of the Company approved the appointment of Huei Ming Chien, Chairman, to act as CSO from March 16, 2023 and the Board of Directors of the Company approved the appointment of Ta Tsung Lin, Vice President, to act as President from Nov. 24, 2023.

Note2: Separation/retirement/dismissal: President Chun Lin Tseng (2023/11/23) · VP Ting An Dai (2023/3/3).

3.3 Remuneration of Directors, President and Vice President within the most recent year

3.3.1 Remuneration paid to Directors and Independent Directors

Unit: NT\$ thousands

		Pam	nunera-	1	Remunera	ation to Directors Remunera- Remunera-			The sur B, C an	d D in	Salari	Releva			on Receive	-	Directors		Compe	of Total ensation	Perceived fr	
		tion(A) Pen- on(B)	ti	on(A) asion(B)	` ,		tion(A) Pen- sion(B)		Earnings After Tax (%)		nus and special subsidies(E))		Pension(F		Rep	oay for en	mploye	ee(G)	(A+B+C+D+E +F+G) to Net Income (%)		om invested co
Title	Name	The Company	All companies included into the statement	The Company	All companies included into the statement	The Company	All companies included into the statement	The Company	All companies included into the financial	The Company	All companies included into the financial statement	The Company	All companies included into the statement	The Corr	All companies included into the financial	The Con	npany	into	uded	The Company	All companies included into the financial statement	Perceived from invested companies other than subsidiaries or the parent
			d into the financial		d into the financial		d into the financial		d into the financial	ıpany	d into the financial	ıpany	d into the financial	Company	d into the financial	Cash dividend	Stock dividend	Cash dividend	Stock dividend	ıpany	d into the financial	sidiaries or the par-
Chair-man(C SO)	Huei Ming Chien																					None
Vice Chair-	TriKnight Capital Corporation: Duen-Chian Cheng																					None
Director	Chih Cheng Chien	3,500	3,500	0	0	6,528	6,528	51	51	2.28	2.28	4,424	4,424	0	0	2,900	2,900	0	0	3.93	3.93	None
	Hsing Hsien Kung (Note1)																					None
Director	YSI Investment Corporattion																					None

		Remuneration to Directors Remunera- Remunera- Remunera- Remunera-						The sur	d D in					on Receive	-	ectors		Ratio o	nsation	Perceived from		
		tion(A) Pen- on(B)	ti	on(A) nsion(B)	tion(A	A) Pen- on(B)	tion(A	unera- A) Pen- n(B)	proport Earning Tax		nus and spe	es, bo- ecial dies(E))	Pens	sion(F)	Rep	pay for en	nploye	ee(G)	(A+B++G) Incom	to Net	
Title	Name	The Company	All companies included into the financial statement	The Company	All companies included into the financial statement	The Company	All companies included into the financial statement	The Company	All companies included into the financial	The Company	All companies included into the financial statement	The Company	All companies included into the financial statement	The Company	All companies included into the financial	The Con	npany Stock dividend	All commission included in the commission of the	uded the	The Company	All companies included into the financial statement	invested companies other than subsidiaries or the parent
	: Ming Shi																					
Director	Chih Ping Kuo(Note1)																					None
Independent Director	Yung Sheng Liu																					None
Independent Director	Ruei Ming Jamp	1,800	1,800	0	0	2,985	2,985	152	152	112	1.12	0	0	0	0	0	0	0	0	1.12	1.12	None
Independent Director	Yi Hua Chung						F.I.									1						None

Note1: Director Hsing Hsien Kung was automatically dismissed from his position on February 7, 2024, due to transferring more than half of his shares held at the time of his election. Director Chih Ping Kuo resigned from his position on July 24, 2023, due to personal business commitments.

Note 2: Except for the disclosure of the above table, there were not the remuneration received by the directors of the Company for services rendered to all companies in the financial statements (such as serving as consultants to non-employees) in the most recent year:

Note 3: In addition to what is disclosed in the table above, the remuneration received by the directors of the company for providing services (such as serving as non-employee consultants, etc.) for all companies in the financial report in the most recent year: None.

Range of Remuneration

		Name of	Directors	
Range of Remuneration	Total of (A	A+B+C+D)	Total of (A+B+	-C+D+E+F+G)
range of Remaneration	The company	Companies in the consolidated financial statements	The company	Companies in the consolidated financial statements (I)
	TriKnight Capital Corporation: Duen-Chian Cheng	TriKnight Capital Corporation: Duen-Chian Cheng	TriKnight Capital Corporation: Duen-Chian Cheng	TriKnight Capital Corporation: Duen-Chian Cheng
Less than NT\$ 1,000,000	Chih Cheng Chien	Ü	Chih Cheng Chien	Chih Cheng Chien
Less than 11 \$ 1,000,000	Hsing Hsien Kung	Hsing Hsien Kung	Hsing Hsien Kung	Hsing Hsien Kung
	YSI Investment	YSI Investment	YSI Investment	YSI Investment
	Corporattion	Corporattion	Corporattion	Corporattion
	: Ming Shi	: Ming Shi	: Ming Shi	: Ming Shi
	Chih Ping Kuo	Chih Ping Kuo	Chih Ping Kuo	Chih Ping Kuo
	Yung Sheng Liu	Yung Sheng Liu	Yung Sheng Liu	Yung Sheng Liu
NT\$1,000,000 ~ NT\$1,999,999	Ruei Ming Jamp	Ruei Ming Jamp	Ruei Ming Jamp	Ruei Ming Jamp
	Yi Hua Chung	Yi Hua Chung	Yi Hua Chung	Yi Hua Chung
NT\$2,000,000 ~ NT\$3,499,999	0	0		
NT\$3,500,000 ~ NT\$4,999,999	0	0	0	0
NT\$5,000,000 ~ NT\$9,999,999	0	0	0	0
NT\$10,000,000 ~ NT\$14,999,999	Huei Ming Chien	Huei Ming Chien	Huei Ming Chien	Huei Ming Chien
NT\$15,000,000 ~ NT\$29,999,999		0	0	0
NT\$30,000,000 ~ NT\$49,999,999	0	0	0	0
NT\$50,000,000 ~ NT\$99,999,999	0	0	0	0
Greater than or equal to NT\$100,000,000	0	0	0	0
Total	9	9	9	9

3.3.2Remuneration of Supervisors:

Since the Company has established the Audit Committee in replacement of the supervisors, this is not applicable.

3.3.3 Remuneration of the President and Vice Presidents

Unit: NT\$ thousands

	Salary(A)		alary(A)	Severa	ance Pay (B)	Bonuses and Allowances (C)		Employee Compensation (D)			(D)	Ratio of total tion (A+B+C income	Remuneration from ventures other than sub-	
Title	Name	The com-	Companies in the consoli-dated	The com-	Companies in the consolidated	The company	Companies in the consolidated		ompany	consc	nies in the blidated statements	The company	Companies in the consolidated	sidiaries or from the parent company
		pany	financial statements	pany	financial statements	company	financial statements	Cash	Stock	Cash	Stock		financial statements	(Note)
Chair-ma n(CSO) President Vice President Vice President	(Note1) Chun Lin	4,751	4,751	71	71	5,132	5,132	4,900	1,750	4,900	1,750	3.75	3.75	None

Note1: The Board of Directors of the Company approved the appointment of Huei Ming Chien, Chairman, to act as CSO from March 16, 2023 and the Board of Directors of the Company approved the appointment of Ta Tsung Lin, Vice President, to act as President from Nov. 24, 2023.

Note2: Separation/retirement/dismissal: President Chun Lin Tseng (2023/11/23) · VP Ting An Dai (2023/3/3).

Note 3: The Board of Directors approved the employee compensation of NT\$23,784,293 for 2023 and the amount of employee compensation in this table represents the 2023 actual amount distributed

Range of Remuneration

	Name of Pre	esident and Vice Presidents
Range of Remuneration	The company	Companies in the consolidated financial statements (E)
Less than NT\$ 1,000,000	Ting An Dai	Ting An Dai
NT\$1,000,000 ~ NT\$1,999,999	-	-
NT\$2,000,000 ~ NT\$3,499,999	Chun Lin Tseng	Chun Lin Tseng
NT\$3,500,000 ~ NT\$4,999,999	-	-
NT\$5,000,000 ~ NT\$9,999,999	Ta Tsung Lin	Ta Tsung Lin
NT\$10,000,000 ~ NT\$14,999,999	Huei Ming Chien	Huei Ming Chien
NT\$15,000,000 ~ NT\$29,999,999	-	-
NT\$30,000,000 ~ NT\$49,999,999	-	-
NT\$50,000,000 ~ NT\$99,999,999	-	-
Greater than or equal to NT\$100,000,000	-	-
Total	4	4

3.3.4 The name of the manager who distributes the employee's remuneration and the distribution:

2022/12/31 Unit: NT\$ thousands

						TTT \$ thousands
	Title	Name	Employee Compensation - in Stock (Fair Market Value)	Employee Compensation - in Cash	Total	Ratio of Total Amount to Net Income (%)
Executive	CSO Vice President (act as Presiden)	Huei Ming Chien (Note1) Ta Tsung Lin (Note1)	0	5,430	5,430	1.23
Officers	CFO Corporate Governance Officer	Chien Chu Chih (Note1) Ya Yu Wang (Note1)		3,430	3,430	1.23

Note 1: The Board of Directors of the Company approved the appointment of Huei Ming Chien, Chairman, to act as CSO from March 16, 2023 and the Board of Directors of the Company approved the appointment of Ta Tsung Lin, Vice President, to act as President from Nov. 24, 2023. CFO Chien Chu Chih(2023/3/16) Corporate Governance Officer Ya Yu Wang(2023/3/16).

Note 2: Separation/retirement/dismissal: President Chun Lin Tseng (2023/11/23) · VP Ting An Dai (2023/3/3); Senior Manager, Mr. Ya-Qin Chen, Head of Finance and Corporate Governance (2022/8/4~2023/3/16); Head of Accounting Division, Ms. Fang-Yu Luo (2022/11/3~2023/3/16).

Note 3: The Board of Directors approved the employee compensation of NT\$23,784,293 for 2023 and the amount of employee compensation in this table represents the 2023 actual amount distributed

- 3.3.5 An analysis of the total compensation paid to the Company's directors, president and vice president as a percentage of net income after tax for the last two years of the Company's and all consolidated companies' financial statements, respectively, and a description of the policy, criteria and composition of compensation payments, the process for determining compensation, and the relationship to operating performance and future risks.
 - 3.3.5.1 The ratio of total remuneration paid by the Company and by all companies included in the consolidated financial statements for the two most recent fiscal years to directors, supervisors, president and vice presidents of the Company, to the net income.

Unit: NT\$ thousands

Annual	2023	2022
The Company-Profit after tax	442,388	270,795
The Company- Paid to Directors (%) (Note.1)	5.05	3.31
Companies in the Consolidated Financial Statements- Paid to Directors (%)(Note.1)	5.05	3.31
The Company- Paid to presidents and vice presidents (%)	3.75	4.90
Companies in the Consolidated Financial Statements- Paid to presidents and vice presidents (%)	3.75	4.90

Note 1: Including the remuneration of directors who were employees of the Company.

- 3.3.5.2 The policies, standards, and portfolios for the payment of remuneration, the procedures for determining remuneration, and the correlation with risks and business performance.
- 1. The company's directors' remuneration is based on the relevant provisions of the company's articles of association and the "Measures for the Administration of Directors' Remuneration", and is reviewed by the Salary and Remuneration Committee and the Board of Directors to determine the policies and items for payment of remuneration.

Important evaluation items and proportions of directors' remuneration are as follows:

- (1) Operating performance: Comprehensive consideration with reference to the current year's operating income growth rate of 124% and pre-tax net income growth rate of 63%, and accounts for 90% of the overall evaluation.
- (2) Peer level: It does not account for the overall evaluation, but information such as directors' remuneration is disclosed in the annual reports of listed companies in the same industry, and accounts for 10% of the overall evaluation. To understand whether the company's remuneration is competitive among peers and as a reference for the next adjustment of remuneration or revision of measures.
- 2. The company's managers' remuneration is based on the "Company Articles", "Managers' Salary and Remuneration Management Measures" and "Performance Appraisal and Year-end Bonus Management Measures" to clearly define fixed salaries and variable bonuses to sympathize with and reward employees for their performance. Relevant bonuses will be awarded based on the company's annual operating performance, financial status, operating status and personal work performance for the hard work at work; in addition, if the company makes a profit during the year, 5% to 15% will be appropriated in accordance with the company's articles of association. Employee Compensation.

The performance evaluation results carried out by the company in accordance with the "Performance Appraisal and Year-end Bonus Management Measures" are used as a reference for the issuance of manager bonuses. Manager performance evaluation items are divided into common indicators such as operating income, net profit before tax, etc. and individual indicators. Based on the core competency practice and operational management capabilities set

- by each unit's functions, etc., bonuses will be calculated based on achievement status.
- 3. The combination of remuneration paid by the company is determined in accordance with the organizational regulations of the Salary and Remuneration Committee, including cash remuneration, stock options, dividends, retirement benefits or severance benefits, various allowances and other measures with substantial incentives; its scope is the same as that of publicly issued companies. The standards for matters that should be recorded in annual reports are consistent with the remuneration of directors and managers.
- (2) Procedure for setting remuneration:
- 1. The company determines directors and managers in accordance with the company's articles of association stipulated by the shareholders' meeting and the "Directors' Remuneration Management Measures", "Managers' Salary and Rewards Management Measures" and "Performance Appraisal and Year-end Bonus Management Measures" stipulated by the board of directors. And the performance targets set for the current year are reported to the remuneration committee and submitted to the board of directors for resolution in accordance with the internal control process.

The relevant performance appraisal and remuneration rationality of the company's directors and managers are regularly evaluated and reviewed by the salary and remuneration committee and the board of directors every year. In addition to taking into account individual performance achievement rates and contributions to the company, the company's overall operating performance and industry future are also taken into consideration. Risks and development trends, as well as timely review of the remuneration system at any time based on actual operating conditions and relevant laws. In addition, reasonable remuneration will be given after comprehensive consideration of current corporate governance trends to strike a balance between the company's sustainable operations and risk control. The actual amount of remuneration paid to directors and managers in 2012 will be reviewed by the remuneration committee and then proposed to the board of directors for decision.

- (3) Correlation with operating performance and future risks:
- 1. The review of the payment standards and systems related to the company's remuneration policy takes the company's overall operating conditions as the main consideration, and determines the payment standards based on the performance achievement rate and contribution, in order to improve the overall organizational team effectiveness of the board of directors and management departments. We also refer to industry salary standards to ensure that the company's management remuneration is competitive in the industry to retain outstanding management talents.
 - 2. The company's managers' performance targets are combined with "risk control" to ensure that possible risks within the scope of responsibility can be managed and prevented, and the results of the ratings are based on actual performance and linked to relevant human resources and related salaries. Compensation Policy. Important decisions of the company's management are made after balancing various risk factors. The performance of relevant decisions is reflected in the company's profitability, and the remuneration of the management is related to the performance of risk control.

3.4 Implementation of Corporate Governance

3.4.1 Operations of the Board of Directors

The shareholders' meeting of the Company completed the re-election of the seventh term of directors on July 7, 2021 and took office on the same day for a term ending on July 6, 2024. A total of 4(A) meetings of the Board of Directors were held in the previous year(2023). The attendance of director were as follows:

Title	Name	Attendance in Person (B)	By Proxy	Attendance Rate (%) 【 B/A 】	Remarks
Chairman	Huei Ming Chien	4	0	100	-
Vice Chairman	TriKnight Capital Corporation: Duen-Chian Cheng	4	0	100	-
Director	Chih Cheng Chien	3	1	75	
Director	Hsing Hsien Kung	4	0	100	2024/2/7 Dismissal
Director	YSI Investment Corporattion: Ming Shi	3	1	75	-
Director	Chih Ping Kuo	2	0	100	2023/7/24 Dismissal
Independent Director	Yung Sheng Liu	4	0	100	-
Independent Director	Ruei Ming Jamp	4	0	100	-
Independent Director	Yi Hua Chung	4	0	100	-

The attendance of the independent directors at each board meeting for the most recent year (2023) is as follows:

Date	Yung Sheng Liu	Ruei Ming Jamp	Yi Hua Chung	Attendance in Person (B)
2023/3/16	v	v	V	4
2023/5/4	V	V	V	4
2023/8/3	V	V	V	4
2023/11/9	V	V	V	4
Total	4	4	4	16
v: Attendance ⊚: By Proxy —: Absence				

Other mentionable items:

- 2 Where the operation of a board meeting is subject to one of the following, the board meeting date, session, proposal content, opinion of all independent directors and Company's handling for the opinions of independent directors shall be described:
 - (1) (1) Matters listed in Article 14-3 of the Securities and Exchange Act: The Company has established an Audit Committee, so it is not applicable. For related information, please refer to the operation of the Audit Committee of the Annual Report "Opinions or Resolutions of Independent Directors on Material Motions".
- (2) Resolutions of the Board of Directors that were opposed or qualified by the independent directors and were recorded or stated in writing: None.
- 2 The execution of directors' recusal from stakeholder proposals:

Date	Proposal content	The measure for directors' withdrawal from conflict of interest
2023/3/16	Chairman's remuneration case	The directors attending the meeting, Huei

	The appointment and special	Ming Chien left the meeting after explaining		
awards of the chairman con-		the important content of their interests in this		
	rently serving as the chief strategy	case and did not participate in the discussion		
	officer	and resolution, and Shi Ming, the repre-		
	Lifting the restrictions on	sentative of TriKnight Capital Corporation:		
	non-compete for managers	Duen-Chian Cheng, acted as the chairman.		
		The directors attending the meeting, Huei		
		Ming Chien . Chih Cheng Chien .		
2023/8/3	Handled the company's 2017 year	TriKnight Capital Corporation: Duen-Chian		
	private placement common stock	Cheng and YSI Investment Corporation:		
	supplementary issuance and appli-	Ming Shi left the meeting after explaining		
	cation for OTC listing	the important content of their interests in this		
		case and did not participate in the discussion		
		and resolution.		

3 · Implementation Status of Board Evaluations:

Evaluation cy-	Evaluation period	Scope of evaluation	Evaluation method	Evaluation items
	2023/1/1~2023/12/31	Board of Directors,	internal self-evaluation	There are five major areas: participation in the company's operation, improvement of the quality of board decisions, board composition and structure, selection and continuing education of directors, and internal control.
Once a year.	2023/1/1~2023/12/31	Individual di- rectors,	self-assessment by directors	There are six major areas: mastery of corporate goals and tasks, awareness of di- rectors' responsibilities, par- ticipation in corporate opera- tions, internal relations and communication, professional and continuing education of directors, and internal control.
Once a year.	2023/1/1~2023/12/31	Audit / Salary and Remunera- tion Committee	internal self-evaluation by the Com- mittee	There are five major aspects: participation in the company's operation, awareness of functional committee responsibilities, improvement of the quality of functional committee decisions, composition and selection of functional committee members, and internal control.

^{4 •} Evaluation of the current and most recent year's goals for enhancing the functions of the Board of Directors (e.g., establishing an audit committee, enhancing information transparency, etc.) and their

implementation:

- (1) The Audit Committee was established to strengthen the independent and objective functions of the professional directors and to supervise the operations of the Board of Directors. July 7, 2011, the shareholders' meeting held a re-election of directors, and the elected independent directors, Liu Yung-sheng, Cheng Shui-ming and Chung Yee-wah, were appointed as members of the 5th Audit Committee for the term ending July 6, 2024, to perform the duties of supervisors as required by the relevant laws and regulations. At least two of the independent directors have not served for more than nine consecutive years as of the date of printing of the annual report.
- (2) The Company appointed new independent directors Liu Yung-sheng, Cheng Shui-ming and Chung Yee-wah as members of the Fifth Remuneration Committee upon the completion of the re-election of directors at the shareholders' meeting on July 7, 2021 to assist the Board in formulating and regularly reviewing the policies, systems, standards and structures of performance evaluation and remuneration of directors and managers and their remuneration.
- (3) The number of attendance of board meetings for all directors in 2023 shall be 34, but the actual number of attendance was 32, representing an actual attendance rate of 94.12%.
- (4) In order to continuously improve the transparency of information, the Company continuously updates the information on the Company's website and establishes an investor zone to provide financial and business information, as well as a stakeholder zone to provide stakeholders with access to and effective multi-way communication channels.
- (5) The Company's Board of Directors meeting approved the establishment of a corporate governance officer to assist directors in carrying out their duties and to enhance the effectiveness of the Board of Directors on May 6, 2021,the Company also established the "Standard Operating Procedures for Handling Directors' Requests" to handle directors' requests in a timely and effective manner in order to enhance the Company's support to directors and to strengthen compliance with corporate governance-related laws and regulations. The company's corporate governance officer has completed the statutory 12hour refresher course for initial appointment.
 - (6) The number of training hours for each director in 2023 complied with the requirements of the "Key Points for Implementation of Training for Directors and Supervisors of Listed Overseas Companies", and the number of training hours for each director in 2023 reached 6 hours.
- (7) In 2023, the attendance rate of independent directors, Mr. Liu Yung-Sheng, Mr. Cheng Shui-Ming, and Mr. Chung Yee-Hwa, were 100%, which complied with the requirement that at least one independent director should attend each board meeting in person.

3.4.2 Audit Committee

The Audit Committee has been established since December 16, 2000, and is responsible for carrying out the duties and responsibilities of the supervisors as stipulated in the relevant laws and regulations. On July 7, 2021, the shareholders' meeting held a re-election of directors, and the elected independent directors, Liu Yung-sheng, Cheng Shui-ming and Chung Yee-wah, were elected as members of the 5th Audit Committee for a term ending on July 6, 2024.

The Audit Committee of the Company consists of three independent directors and operates primarily for the purpose of overseeing the following matters:

(1) The fair presentation of the Company's financial statements.

The selection, independence and performance of the certified public accountants.

- 3. The effective implementation of the Company's internal control.
- 4. The Company's compliance with relevant laws and regulations and the control of existing or potential risks of the Company.

A total of 4 (A) Audit Committee meetings were held in the previous period(2023). The attendance of the independent directors was as follows:

Title	Name	Attendance in Person (B)	By Proxy	Attendance Rate (%)	Remarks
Independent Director	Yung Sheng Liu	4	0	100	None
Independent Director	Ruei Ming Jamp	4	0	100	None
Independent Director	Yi Hua Chung	4	0	100	None

Other mentionable items: :

- 1 If the Audit Committee operates under any of the following circumstances, it shall state the date and period of the Audit Committee meeting, the content of the motion, the results of the Audit Committee's resolution, and the Company's handling of the Audit Committee's opinion:
- (1) The matters listed in Article 14-5 of the Securities and Exchange Act: 2022 annual motions were passed by the Audit Committee without objection by all members present and then passed by the Board of Directors without objection by all directors present, and the Company carried out the motions as scheduled.
- (2) Except for the matters listed above, other matters without approval of the Audit Committee were approved by two-thirds or more of all directors: None.
- 2. In the case of recusal of the independent directors from the implementation of the interest motion, please state the name of the independent directors, the content of the motion, the reasons for the recusal and the participation in voting: None.
 - 3. Communication between the independent directors and the internal audit supervisor and CPA (which shall include the significant matters, manner and results of communication regarding the Company's financial and business conditions):
 - (1) The internal audit supervisor sends monthly audit reports to the independent directors in accordance with the audit plan upon completion of the audit projects, and the audit committee and the board of directors conduct audit business reports, and has fully communicated with them regarding the execution and effectiveness of the audit activities and operating.
 - (2) The independent directors communicate and discuss the status of the Company's internal audit execution and internal control operation with the internal audit supervisor by email and telephone from time to time, and the status of interaction and discussion topics for the 2022 are summarized below or please refer to the Corporate Social Responsibility section of the Company's website:

Date	Discuss communication issues	Independent director's opin- opin- ion/recommen dation	Result
2023/3/16	Report the results of the execution of internal audit plan The 2022 Internal Control Statement	uation	Not applicable
2023/5/4	Report the results of the execution of internal audit plan	Committee members has	Not applicable
2023/8/3	Report the results of the execution of internal audit plan	no additional comments for	Not applicable
	Report the results of the execution of internal audit plan	this meeting	Not applicable
2023/11/9	Discuss the 2024 audit plan		After deliberation, it will be sent to the board of directors for resolution

(3) CPA attend a private communication seminar with the Audit Committee twice a year in person (by video) to explain the review or audit of financial reports to assist independent directors to directly understand the company's financial status, and report on important changes in laws and regulations and corporate governance norms, and fully communicate with independent directors and interact well. The 2023 interaction status and discussion topics are excerpted below, or please refer to the Corporate Social Responsibility section of the company's website:

Date	Discuss communication issues	Independent director's
		opinion/recommendation
	1. Explain the results of the 2022 financial report review	
2023/3/16	and key audit matters.	Committee members
	2. Updated Laws and Regulations	has no additional
	1. Explain the results of the review of financial reports for	comments for this
2022/8/4	the second quarter of 2023.	meeting
	2. Updated Laws and Regulations	

4 · Summary of the Audit Committee's work priorities and operations in 2023:

The Audit Committee held a total of 4 meetings this year, and the key matters to be considered include:

- (1) Review of annual and interim financial reports.
- (2) Review the internal control system.
- (3) Assessment of the effectiveness of the internal control system.
- (4) Appointment and remuneration of certified public accountants.
- (5) Appointment of the president, the accounting director, the financial director, the spokesperson and the corporate governance director.
- (6) Raising, issuing or privately placing securities of an equity nature

Audit Committee of operation in 2023

		Matters that	Results of Audit
		were referred	Committee Resolu-
		to in Article	tions and The Compa-
Date	Agenda	14-5 of the	ny's responses to the
		Securities	opinion of the Audit
		and Ex-	Committee
		change Act.	
	The company's 2022annual financial statements	V	Committee members
	and business reports		has no additional
	The Company's Profit Distribution Proposal for	V	comments for this
	2023022		meeting, submitted
	The Company's 2022 Annual Internal Control	V	for Approval and
2023/3/16	System Statement		carried out in ac-
2023/3/10	Amendment to the company's "Articles of As-	V	cordance with the
	sociation"		resolution of the
	Amendment to the Company's "Procedures for	V	Board of Directors.
	Acquisition or Disposal of Assets"		
	Proposal to revise the company's internal con-	V	
	trol system		

	Capital expenditure to expand production capacity	V
	The company plans to handle a private equity placement case to introduce strategic investors	V
	Visa accountant independence and competency	V
	assessment case	
	The company's 2023–2023 visa accountant	V
	appointment and remuneration case It is planned to formulate the company's "gen-	V
	eral policy on pre-approval of non-certified ser- vices"	V
	A capital reduction case is planned to be carried out regarding the withdrawal of new shares with restricted employee rights	V
	Special incentive package for managers of our company	V
	Lifting managers' non-competition restrictions	V
	Change cases of accounting supervisor, finan-	V
	cial supervisor, acting spokesperson and corporate governance supervisor	
	The company's financial statements for the first quarter of 2023	V
2023/5/4	The company's 2017 private equity common stock case, issued an evaluation opinion on ne-	V
	cessity and rationality in accordance with the law	
	The Company's Financial Statements for the Second Quarter of 2023	V
	The company's capital loan and the improvement plan of Suzhou Changrui Optoelectronics Co., Ltd.	V
2023/8/3	Handled the company's 2017 private placement common stock supplementary issuance and application for OTC listing	V
	Plan to handle the company's cash capital increase and issuance of new shares	V
	Case of change of internal audit manager of the company	V
2022/11/2	The company's financial statements for the third quarter of 2023	V
2023/11/9	Revise the company's approval authority table	V
	Formulate the company's –2023 audit plan	V

3.4.3 Corporate Governance Implementation Status and Deviations from "the Corporate Governance Best-Practice Principles for TWSE/TPEx Listed Companies"

			Implementation Status	Deviations from
	Yes	No		"the Corporate
				Governance
Evaluation Item				Best-Practice Prin-
Evaluation item			Summary	ciples for
				TWSE/TPEx Listed
				Companies" and
				Reasons
1. Does the Company establish and disclose the Corpo-	V		The company has formulated the "Code of Practice for Corporate Govern-	None
rate Governance Best-Practice Principles based on			ance" in the 102nd year of the Republic of China, and in March 2023, in	
"Corporate Governance Best-Practice Principles			order to strengthen corporate governance, it revised this method again, and	
for TWSE/TPEx Listed Companies"?			announced it to all employees to know and upload to the company's web-	
			site. Company Website:www.luxnetcorp.com.tw	
2. Shareholding structure & shareholders' rights			1. The company entrusts the agency department of China Trust Commercial	None
(1)Does the Company establish an internal operating	V		Bank to handle shareholders' related affairs, and establishes a spokes-	
procedure to deal with shareholders' suggestions,			person system to deal with shareholders' related issues in accordance with	
doubts, disputes and litigations, and implement			regulations. The spokesperson will regularly report the shareholders' re-	
based on the procedure?			actions and suggestions to the regular meetings of the Board.	
			2. In the investor section of the company's website, disclose the information	
			of contact and consultation.	
(2)Does the Company possess the list of its	V		The company's responsible personnel for stock affairs regularly keep a list of the	None
major shareholders as well as the ultimate owners of			major shareholders who actually control the company and the ultimate controllers	
those shares			of the major shareholders.	
(3)Does the Company establish and execute the	V		1. The company's internal control system has formulated "transaction management	None
risk management and firewall system within its			operations between related persons, group enterprises and specific persons" as	
conglomerate structure?			the operation specifications for financial and business transactions with related	
			enterprises, and "supervision and management operations for subsidiaries" to	
			establish a complete risk control mechanism and firewall for transactions with	
			related enterprises.	

			Implementation Status	Deviations from
	Yes	No		"the Corporate
				Governance
Evaluation Item				Best-Practice Prin-
Evaluation item			Summary	ciples for
				TWSE/TPEx Listed
				Companies" and
				Reasons
			2. At the same time, disclose the integrity management code and internal major	
			information processing procedures in the corporate governance section of the	
			company's website. Company website: <u>www.luxnetcorp.com.tw</u>	
(4)Does the Company establish internal rules against	V		The Company has established "Internal Material Information Processing Operating	None
insiders trading with undisclosed information?			Procedures" to facilitate the implementation of material information notification	
			and disclosure, and prohibits the use of duties in the "Integrity Management Code"	
			to obtain personal benefits.	
3. Composition and Responsibilities of theBoard of Di-				None
rectors	V		1.In order to strengthen the functions of the Board of Directors, Article 20 of	
(1)Does the Board develop and implement adiversified			the Corporate Governance Code of Practice of the Company has formulated a	
policy for the composition of its members?			diversified policy for the composition of the Board of Directors in terms of the	
			needs of the Company's operation and operational development.	
			2.Members of the Board of Directors shall generally possess the knowledge,	
			skills and qualities necessary for the performance of their duties. In order to	
			achieve the desired objectives of corporate governance, the board of directors as	
			a whole should have the following capabilities: (1) Operational judgment abil-	
			ity. (2) Accounting and financial analysis ability. (3) Management ability. (4)	
			Crisis handling ability. (5) Industry knowledge. (6) International market view.	
			(7) Leadership ability. (8) Decision-making ability.	
			3. The Company elected a total of 9 directors (including 3 independent direc-	
			tors) at the 2021 ordinary meeting of shareholders (2021.7.7), of which 33.33%	

			Implementation Status	Deviations from
	Yes	No		"the Corporate
				Governance
				Best-Practice Prin-
Evaluation Item			Summary	ciples for
				TWSE/TPEx Listed
				Companies" and
				Reasons
			were independent directors, 11.11% were employee directors and 11.11% were female directors. A. Management Objectives: (1) The Board of Directors shall include at least 1 female director. (2) The number of directors who are also managers of the company shall not exceed one-third of the number of directors. (3) No more than 2 directors have a spouse or second relative relationship. B. Achievement of Objectives: (1) The Board of Directors includes 1 female director. (2) One director of the Company concurrently serves as the manager of the Company. (3) There is no kinship between the directors such as spouse or second relatives.	
(2)Does the Company voluntarily establish otherfunctional committees in addition to theRemuneration Committee and the Audit Committee?	V		On May 6, 2021, in order to implement social responsibility and strive for sustainable development, the Company added the Social and Sustainable Development Responsibility Committee under the Board of Directors, and in response to the international trend and strengthen the promotion of sustainable development, the Social and Sustainable Development Responsibility Committee of the Company was renamed as the Sustainable Development Committee on November 4, 2022.	None
(3)Does the Company establish a standard to measure the performance of the Board, and implement it annually?	V		1. In 2013, the Company formulated the "Performance Evaluation Measures for the Board of Directors", and in order to strengthen corporate governance, the Company revised the measures on November 5, 2020. At least once a year, at the end of each year, fill in questionnaires through self-assessment and mutual evaluation of directors to evaluate the performance of the Board, individual Board members and functional committees (including the Audit Committee and the Remuneration Committee), and the results of the evaluation will be reported to the Board and used as a reference for the selection of nominee directors and recommendations for improving the operational effectiveness of the Board and	None

			Implementation Status	Deviations from
	Yes	No	_	"the Corporate
				Governance
				Best-Practice Prin-
Evaluation Item			Summary	ciples for
				TWSE/TPEx Listed
				Companies" and
				Reasons
			functional committees.	
			2. 2023 Performance Evaluation Results: The measurement items of the Board	
			of Directors Performance Evaluation include the following five aspects and 12	
			indicator evaluations, and nine directors participated in the evaluation, obtain-	
			ing 90 "good" and 6 "fair". 1. Degree of participation in the company's opera-	
			tions. 2. Improve the decision-making quality of the board of directors. 3.	
			Composition and Structure of the Board of Directors. 4. Election and continu-	
			ing training of directors.5. Internal Control.	
			The measurement items of the (self) performance evaluation of board members	
			include the following six aspects and eleven indicator evaluations, and nine di-	
			rectors participated in the evaluation and obtained 82 "good" and 6 "fair". First,	
			the company's goals and tasks mastery. 2. Awareness of Directors' Responsibil-	
			ities. 3. Degree of participation in the company's operations. 4. Internal rela-	
			tionship management and communication. 5. Professional and continuing edu-	
			cation of directors. 6. Internal Control.	
			The performance evaluation of the Audit Committee and the Remuneration	
			Committee includes the following five aspects and nine indicators, and three	
			independent directors participated in the evaluation, all of which received 27	
			"Good". 1. Degree of participation in the company's operations. 2. Recognition	
			of the responsibilities of the functional committee. 3. Improve the quality of	
			decision-making by functional committees. 4. Composition and Selection of	
			Members of the Functional Committee. 5. Internal Control.	
			The evaluation project includes five aspects: participation in the company's op-	
			eration, improvement of the decision-making quality of the board of directors,	
			composition and structure of the board of directors, selection and continuous	

			Implementation Status	Deviations from
	Yes	No		"the Corporate
				Governance
				Best-Practice Prin-
Evaluation Item			Summary	ciples for
				TWSE/TPEx Listed
				Companies" and
				Reasons
			training of directors, and internal control. The results of the Company's perfor-	
			mance evaluation for 2023 were reported to the Board of Directors on Jan. 25,	
			2024	
(A)D and a Common to be undertailed in land	V		1.77.	NT
(4)Does the Company regularly evaluate the independ-	V		1. The company regularly evaluates (once a year) the independence and suitability	None
ence of Certified Public Accountants (CPAs)?			of certified public accountants, and the evaluation of the independence and suit-	
			ability of certified public accountants, and submits the results to the audit com-	
			mittee and the board of directors on March 8, 2023 for approval and obtains a	
			statement of certification of the certified public accountant's audit quality index	
			(AQI) assessment of independence and suitability.	
			2. This evaluation item includes that the certified public accountant has no direct	
			or indirect material financial interests with the company or its affiliates, the cer-	
			tified public accountant has no material and close business relationship with the	
			company or its affiliates, the certified public accountant has no potential em-	
			ployment relationship with the company or its affiliates, the certified public ac-	
			countant does not hold the shares of the company or its affiliates, the certified	
			public accountant has not accepted gifts or gifts of significant value from the	
			company and its directors, supervisors and managers, and has provided audit	
			services for many consecutive years. Audit service quality and other 13 indica-	
			tors.	
4. Does the listed company appoint a unit or personnel to	V		The Board of Directors of the Company approved Wang Yayu, the Chief Com-	None
be responsible for affairs related to governance (in-			missioner of the Finance and Accounting Department, as the corporate governance	
cluding but not limited to providing information for			officer on March 16, 2023, who has more than three years of experience in the	

		Implementation Status	Deviations from
Evaluation Item	Yes	Summary	"the Corporate Governance Best-Practice Principles for TWSE/TPEx Listed Companies" and Reasons
business of Directors, handling affairs for Board of Directors Meeting and Shareholders' Meeting in accordance with lawful regulations, registering and altering the Company's information, making minutes for Board of Directors Meetings and Shareholders' Meetings, etc.)?		management of legal, regulatory compliance, internal audit, finance, stock affairs or corporate governance related affairs units in publicly offered companies. The main duties of the head of corporate governance are to handle matters related to the meetings of the board of directors and shareholders' meetings in accordance with the law, prepare the minutes of the board of directors and shareholders' meetings, assist directors and supervisors in taking up their posts and continuing training, provide directors and supervisors with information necessary for the execution of business, assist directors and supervisors in complying with laws and regulations, etc., so as to protect the rights and interests of shareholders and strengthen the functions of the board of directors. She has completed 12 hours of training before Dec. 31 2023.	
5. Does the Company establish a communication channel with its stakeholders (including but not limited to shareholders, employees, clients, and suppliers) and build a designated section on its website for stakeholders, as well as handle all issues they care for in terms of corporate social responsibilities?	V	The Company has set up a "Stakeholder Contact Desk" under "Corporate Social Responsibility" to serve any questions or suggestions of the Company that stakeholders are concerned about, and reply to each business leader to maintain a good communication channel.	None
6. Does the Company appoint a professionalshareholder service agency to deal with shareholder affairs?	V	The company's stock agency business is handled by the agency department of China Trust Commercial Bank.	None
7. Information disclosure (1)Does the Company have a corporate websiteto disclose both financial standings and the status of corporate governance?	V	The Company has set up a corporate website to disclose information related to financial operations and corporate governance. Company website: http://www.luxnetcorp.com.tw	None

			Implementation Status	Deviations from
	Yes	No		"the Corporate
				Governance
				Best-Practice Prin-
Evaluation Item			Summary	ciples for
				TWSE/TPEx Listed
				Companies" and
				Reasons
(2)Does the Company have other information disclosure	V		The company's website is set up in Chinese and English to disclose finan-	None
channels (e.g., building an Englishwebsite, ap-			cial, business, corporate governance, corporate social responsibility and	
pointing designated people to handle information			other information. Each functional unit is responsible for collecting and	
collection and disclosure, creating a spokesman			disclosing all information, and disclosing communication channels such as	
system, webcastinginvestor conferences)?			spokespersons, acting spokespersons and other stakeholders.	
(3)Does the Company complete and publicize the an-	V		The company's annual financial report and the first, second and third quar-	None
nual financial statement within 2 months after the fiscal			ter financial reports and the operation of each month are announced and	
year ends, then publicize and register the financial			reported well in advance of the prescribed deadline.	
statements of the first, second, and third quarters as				
well as the operation report of each month?				
8. Is there any other information to facilitate a better	V		1. The company's website has set up "corporate governance" and "corporate social	None
understanding of the Company's corporate govern-			responsibility" special areas to disclose the company's corporate governance re-	
ance practices (e.g., including but not limited to em-			lated systems and policies, corporate governance operations, internal audit or-	
ployee rights employee wellness, investor relations,			ganization and operations, as well as employee welfare, environmental care, so-	
supplier relations, rights of stakeholders, directors'			cial care and environmental protection information. 2. In accordance with the	
and supervisors' training records, the implementa-			provisions of Article 3, Item 2 of the Implementation Points for the Training of	
tion of risk management policies and risk evaluation			Directors and Supervisors of Listed Companies, the Company will arrange at	
measures, the implementation of customer relations			least 12 hours of refresher training courses for new directors in the year of tak-	
policies, and purchasing insurance for directors and			ing office, and at least 6 hours per year from the following year, and all directors	
supervisors)			have reached the required training hours in 2023. 3. The company has been in-	
			sured for directors and supervisors liability insurance since July 1, 99, and has	
			not interrupted the insurance as of the annual report date.	
9. Please offer illustrations improvement on the aspects	V			None
pointed out by the evaluation of governance by Tai-			pany's eighth (2021) corporate governance evaluation will adjust and improve	
wan Stock Exchange TWSE and explanation for			the parts of the newly released revised indicators that can still be scored, and the	
			priority matters for strengthening in 2023 are as follows: 1. Strengthen the dis-	

			Deviations from	
	Yes	No		"the Corporate
				Governance
Evaluation Item				Best-Practice Prin-
Evaluation item			Summary	ciples for
				TWSE/TPEx Listed
				Companies" and
				Reasons
matters and measures as prioritized items to improve.			closure of English information. 2. Interim financial report in English within two	
			months after the filing deadline of the Chinese version of the interim financial	
			report. 3. The Board of Directors shall appoint at least one female Board mem-	
			ber.	

3.4.4 The composition and operation of the Remuneration Committee:

3.4.4.1 Information Regarding Remuneration Committee members

N	Darfording Remuneration		
Criteria	Professional qualifi-	Status of independence	Number of Other Pub-
	cations and experi-		lic Companies in Which
	ence		the Individual is Con-
			currently Serving as a
			Remuneration
Name			CommitteeMember
Independent			
Director			
(Convener)			None
Ruei Ming			
Jamp			
	Please refer to pages 16	Please refer to pages 16	
Independent	and 19 of this annual	and 19 of this annual	
Director	report for information on	report for information	1
Yung Sheng	directors and independ-	on directors and inde-	1
Liu	ent directors.		
	ent directors.	pendent directors.	
Independent			
Director			None
Yi Hua Chung			

3.4.4.2 Responsibilities of the Remuneration Committee

The Committee shall, with the attention of a good administrator, faithfully perform the following functions and powers and submit its recommendations to the Board for discussion. The Committee's powers are set out as follows:

- (1) To formulate and periodically review policies, systems, standards and structures for performance appraisal and remuneration of directors and managers.
- (2) Regularly evaluate and determine the remuneration of directors and managers.
- 3.4.4.3 Information on the functioning of the Remuneration Committee
 - (1) The Company has 3 members of the Remuneration Committee. The remuneration committee of the Company is composed of independent directors, and the Committee operates for the purpose of strengthening corporate governance and risk management, and evaluates and supervises the remuneration system of the Company's directors and managers with the consideration of motivating and retaining talents.
 - (2) Term of office of the current Member : 2021/7/7~2024/7/6

A total of 3 meetings were held in 2023. The attendance record of the Remuneration Committee members was as follows:

Title	Name	Attendance inperson	By proxy	Attendance Rate (%)	Notes
Independent Director	Yung Sheng Liu	3	0	100	None
Independent Director	Ruei Ming Jamp	3	0	100	None
Independent Director	Yi Hua Chung	3	0	100	None

In fiscal 2022, the Salary and Remuneration Committee held three meetings, and the annual operation situation is as follows:

Date	Content of the motion and follow-upmeasures	Resolution	The Company's responses to the opinion of remuneration committee
2023/3/16	The company's 2022 directors' remuneration and employee remuneration case Special incentive package for managers of our company 2023 Manager Performance Appraisal Form Finalized Amendment to the Measures for the Administration of Directors' Remuneration Amendment to the Measures for the Administration of Managers' Salary and Remuneration Chairman's remuneration case Appointment of Chairman and Chief Strategy Officer and Special Incentives Change cases of accounting supervisor, financial supervisor, acting spokesperson and corporate governance supervisor	The proposals were unanimously adopted by allcommittee members.	The proposal was unanimously adopted by all attendees at the Board of Directors meeting.
2023/5/4	Amendments to the Measures for the Management of Directors' Remuneration and the Measures for Managers' Participation in the Remuneration of Employees 2022 manager participation in employee remuneration distribu-		

	tion case
	Plan to formulate the number of
2022/11/0	shares that managers can sub-
2023/11/9	scribe for through cash capital
	increase in 2023s

Other matters that should be recorded:

- 1. If the Board of Directors does not adopt or amend the recommendations of the Remuneration Committee, it shall specify the date, period, content of the proposal, the resolution of the Board of Directors and the Company's handling of the opinions of the Remuneration Committee (if the remuneration is better than the recommendation of the Remuneration Committee, the discrepancy and the reasons shall be stated): None.
- 2. If a member has an objection or reservation and has a record or written statement, the date, period, content of the motion, all members' opinions and the handling of members' opinions should be stated in the Remuneration Committee: None.

3.4.5 F.Implemented sustainable development promotion and the deviation from Sustainable Development Best Practice Principles for TWSE/TPEX Listed Companies and causes thereof:

			Deviations from "the	
	Yes	No	Summary	Corporate Social Re-
Evaluation Item	103	110	Summary	sponsibility Best- Prac-
				tice Principles for
				TWSE/TPEx Listed
				Companies" and Rea-
				sons
1. Does the Company establish a governance structure to pro-	V		On 6 May 2021, the Board of Directors of LuxNet established the	None
mote sustainable development, and set up a designated			Committee on Social and Sustainable Development Responsibility, in	
full-time (or part-time) unit to promote Sustainable De-			order to respond to the international trend and strengthen the promotion	
velopment, and the Board of Directors authorizes senior			of sustainable development, on November 3, 2022, the Board approved	
management to handle this and the Board of Directors su-			the "Code of Practice for Sustainable Development" and changed the	
pervises the situation?			name of the "Committee for Social and Sustainable Development" of	
			the Company to "Committee for Sustainable Development" and	
			amended the organizational rules of the Committee to follow. The	
			Committee is under the Board of Directors, formulates relevant policies	
			and objectives in accordance with the organizational regulations, holds	
			2 meetings in 2023, and reports on the operation of the Committee in	
			2023 to the Board on Jan. 25 16, 2024. The Committee is composed of	
			three independent directors and a management representative, and un-	
			der the supervision of the Committee, it ensures the implementation of	
			the social responsibility mission and strives towards the ultimate goal	
			of sustainable development. The Committee is convened by Lau	
			Yung-sheng Lau, an independent director who has expertise in business	
			management and corporate governance, which meets the professional	
			capabilities required by the Committee.	
2. Does the Company follow the principle of materiality, con-	V		The Company has established a "Sustainable Development Committee"	None
duct risk assessments on environmental, social and corpo-			to promote corporate social responsibility, conduct risk assessments on	

			ntation Status	Deviations from "the		
Evaluation Item	Yes	No			Corporate Social Responsibility Best- Prac-	
						tice Principles for
						TWSE/TPEx Listed
						Companies" and Rea-
						sons
rate governance issues related to company operations, and			environmenta	l, social or	corporate governance issues related to the	
formulate relevant risk management policies or strategies?					ecordance with the materiality principle, and	
			formulate risk			
			Major	Risk eval-	Illustration	
			issue	uationitem		
					Formulate energy conservation and carbon	
				Environ-	reduction control plans and implementa-	
			Environ-	mental	tion plans every year, and regularly review	
			mental	_	and track the progress of various targets.	
				manage-	Environmental protection targets are set	
				ment	annually and progress is reviewed and	
					tracked at quarterly meetings.	
					Committed to ensuring compliance with	
					environmental protection, safety and	
					health related laws and regulations and	
					customer requirements. (1) Establish	
				Safe and	first-aid personnel labels, and strengthen	
			Social	healthy	advocacy to reduce the impact of hazards. (2) Conduct night fire drills, ex-	
				workplace	pand the target and occurrence time of	
					the exercise, and reduce the impact of	
					the occurrence of hazards. (3) Strength-	
					en chemical use and safety training to	
					enhance employees' awareness and vig-	

			Deviations from "the			
Evaluation Item	Yes	No		Corporate Social Re-		
Evaluation item	100	1,0		sponsibility Best- Prac-		
						tice Principles for
						TWSE/TPEx Listed
						Companies" and Rea-
						sons
					ilance of work safety (4) If there is a	
					need to wear personal protective	
					equipment in the workplace, regularly	
					teach the correct way to wear it to pro-	
					tect workers.	
				Compli-	Through the implementation of internal	
			Company	ance with	control mechanisms and the establishment	
			govern-	laws and	of governance organizations, we ensure	
			ance	regula-	that all operations of the Company comply	
				tions	with relevant laws and regulations.	
3. Environmental Issues			Obtain ISO 140	001 environm	nental management certification with a valid-	
(1) Has the Company established an appropriate environmental	V		ity period cover	ring 2021 and	d disclose its validity date.	None
management system based on itsindustry characteristics?			Unit: United I	Registrar of S	Systems Taiwan Ltd	
			Valid period:	2023/4/14~2	026/4/13	
			Certification Da	ate: 2011/4/	′14	
			Certification No	o.: 05884/B	/0001/UK/En	
(2) Has the Company committed itself to improving energy ef-	V		The company a	actively strer	ngthens the resource recycling and recycling	None
ficiency and to using recycled materials with low impact on the			of waste organ	nic solvent r	resources with manufacturers to reduce the	
environment?			environmental	impact caus	sed by waste. The company introduced an	
			electronic onlin	ne sign-off pa	perless system to reduce paper consumption,	
			and the lunch b	oxes in the f	actory were sorted so that resources could be	
			effectively recy	cled.		
(3) Does the Company assess the potential risks and opportuni-	V		According to I	SO14001 sys	stem, evaluate the potential risks and oppor-	None

		Implementation Status							Deviations from "the
Evaluation Item	Yes	Yes No Summary				Corporate Social Re-			
2 (4.0.4.15.1.15.1.1									sponsibility Best- Prac-
									tice Principles for
									TWSE/TPEx Listed
									Companies" and Reasons
ties of climate change for the Company nowand in the future,			tunities o	f climate change to	enterprises no	ow and i	n the future, e	valuate	SOIIS
and has it taken relevant countermeasures?				cement of energy-	-				
100 Aug 20 Marco 1000 Aug 20 Marco 100 Marco 1				onsumption, and ev					
				wer construction pla	-	, or c			
(4) Does the Company count greenhouse gas emissions, water	V			14, the Company h		a volun	tary inventory	in ac-	None
consumption and the volume of total waste in the past			cordance	with the National	Greenhouse (Gas Inve	ntory Method	of the	
two years, and formulate policies for greenhouse gas re-			Environn	nental Protection De	epartment of th	e Execu	tive Yuan.		
duction, water reduction, or other waste management?			1. The t	otal annual greenh	ouse gas equiv	valent en	nissions of the	Com-	
			pany a	are approximately 4	,201 metric to	ns CO2 a	and 4,197 metr	ric tons	
			of CO	2 in 2022 and 2023	, respectively,	as descri	bed below:		
					2023		2022		
					The emission		The emission		
					per unit		per unit		
			Scope	Source	product	(%)	product	(%)	
					(kgCO2e/cm		(kgCO2e/cm		
				E: 4. E	2)		2)		
				Fixed: Emergency generator					
				Moving: Official					
			Scope1	•	50	0.2	8	0. 2	
				vaporization :		0.2			
				extinguishing and					
				protection					

			Deviations from "the						
Evaluation Item	Yes No Summary								Corporate Social Re-
									sponsibility Best- Prac-
									tice Principles for TWSE/TPEx Listed
									Companies" and Rea-
									sons
				Manufacturing					gong
				process:					
				Evaporation					
					4,193	99.8	4,147	98.8	
			Scope2	Purchased Power	r				
				Total	4,197	4,201	100	4,197	
			2. The C	Company's water o	consumption in the	he past tv	wo years:		
						T	Unit:	Tons	
			Item		2023		2022		
			Tap wation	ater consump-	35,3	3370	3.	4,997	
			3. The years	total weight of v	waste used by t	he comp	oany in the pa	st two	
							Unit:	Tons	
				Item	2023		2022		
			Hazaro waste	lous business		8.24		8.24	
			Genera	al business		12.54	1	2.54	
			4. Our c	ompany has set th	he following ener	rgy-savin	ng targets:		
				ycling of packagi					
			than 3,0	00 kg per year. (2	2) Continue to inc	crease th	e recovery of a	cetone	

			Implementation Status	Deviations from "the
Evaluation Item	Yes	No	Summary	Corporate Social Re-
Dividución Item			·	sponsibility Best- Prac-
				tice Principles for
				TWSE/TPEx Listed
				Companies" and Rea-
				sons
			and isopropanol to more than 2,000 kg per year. (3) Introduce ISO	
			14064-1 greenhouse gas inventory activities to analyze the proportion	
			of emissions from each source. (4) Energy use saves more than 1% of	
			electricity. Long-term target 2030: Reduce greenhouse gas carbon	
			emissions by 10% compared to 2021	
4. Social Issues				
(1)Has the Company established related policies and procedures	V		With reference to international human rights conventions, the Code of	None
in accordance with applicable legal rules and the Interna-			Conduct of Responsible Business Alliance and local regulations, the	
tional Convention on Human Rights?			Company has formulated the "Code of Social and Sustainable Devel-	
			opment Responsibility" as the company's management guidelines.	
(2)Does the Company establish and	V		A condition to the commonly entirely of consisting if the commons	None
implement reasonable employee			According to the company's articles of association, if the company	
compensation policies (including the remuneration, leave poli-			makes a profit, after retaining to make up for the loss, 5%~15% of the	
cies, and other welfares) and offer incentives according to			surplus is allocated to employees, and is issued according to the indi-	
operational performance or outcome?			vidual performance of employees.	
(3)Does the Company provide a healthy and safe working envi-	V		The company takes the protection of the life safety of all employees as	None
ronment and organize training on health and safety for its			the highest management principle, establishes and maintains a safe,	
employees on a regular basis?			comfortable, healthy and hygienic working environment, and achieves	
			the goal of "zero accident in industrial safety" through effective man-	
			agement.	
			1.EHS:	
			(1) Certified Environmental Management System (ISO14001) and	
			Occupational Health and Safety Management System	
			(ISO45001).	

			Implementation Status	Deviations from "the
Evaluation Item	Yes	No	Summary	Corporate Social Responsibility Best- Prac-
				tice Principles for
				TWSE/TPEx Listed
				Companies" and Rea-
				sons
			(2) Establish an occupational safety office, prepare occupational safety	
			and health management personnel, and regularly convene occupational	
			safety and health committees to discuss safety and health related issues.	
			(3) Formulate working rules and stipulate safety and health manage-	
			ment matters. (4) Implement operating environment monitoring to en-	
			sure that the monitoring values can meet the statutory standards and	
			protect the health of colleagues. (5) Establish an incident investigation,	
			analysis and improvement system to avoid the recurrence of similar	
			incidents to ensure the safety of personnel. (6) Establish a protective	
			equipment management mechanism, provide appropriate protective	
			equipment, and conduct personal respiratory protective equipment fit	
			test every year to maintain operational safety. (7) Entrust qualified re-	
			moval and treatment manufacturers to clean up business waste, and	
			promote the reduction of circular economy, so that the input of re-	
			sources, waste and emission can achieve the goal of reduction.2.門禁	
			Safety and environmental hygiene: (1) Equipped with access control	
			card and image monitoring system, equipped with security personnel to	
			maintain the safety of the factory 24 hours a day. (2) Ensure that the	
			environment is neat, clean, sufficient lighting, good ventilation, and	
			provide a good working environment for personnel. (3) Monthly	
			maintenance and maintenance of water dispenser equipment.	
			3. Maintenance and inspection of various equipment: (1) Implement	
			fire inspection every year and public safety inspection of build-	
			ings every two years according to law. (2) Formulate an auto-	

			Deviations from "the	
Evaluation Item	Yes	No	Summary	Corporate Social Re-
Evaluation item	100	1,0	~	sponsibility Best- Prac-
				tice Principles for
				TWSE/TPEx Listed
				Companies" and Rea-
				sons
			matic inspection plan and implement regular inspections of ma-	
			chinery and equipment according to its regulations. (3) Arrange	
			regular patrol inspection to ensure equipment safety.	
			4. Emergency response and education and training: (1) Formulate	
			emergency response procedures and plant-wide emergency re-	
			sponse marshalling. (2) Fire and emergency response drills are	
			carried out in May and November every year. (3) Handle more	
			than 4 echelons of safety, health and health hazard prevention	
			education and training every year.	
			5. On-site health services: (1) The company sets up medical staff	
			according to law to provide personalized health care and tracking	
			of colleagues. (2) Handle physical examination for new employ-	
			ees in accordance with the law, special operation health examina-	
			tion every year and regular health examination every 2 years, and	
			hold cancer screening activities with regular health examination.	
			(3) Establish and implement a hierarchical health management	
			system. (4) Formulate management plans for maternal health	
			protection, prevention of diseases caused by abnormal work-	
			loads, prevention of human-caused hazards, and prevention of il-	
			legal infringement in the performance of duties. (5) Design health	
			promotion lectures with multiple themes. (6) Monthly occupa-	
			tional medicine physician temporary health service. (7) Handle	
			more than 2 health lectures every year to advocate.	

			Deviations from "the	
Evaluation Item	Yes	No	Summary	Corporate Social Responsibility Best- Prac-
				tice Principles for
				TWSE/TPEx Listed
				Companies" and Rea-
	X 7			sons
(4)Has the Company provided effective training in career plan-	V		The company formulates learning blueprints, sets training plans ac-	None
ning for employees?			cording to different positions, formulates training plans according to	
			the training needs of various departments every year, and provides em-	
			ployees with perfect cultivation and development; The company also	
			encourages internal job rotation, employees can put forward the expec-	
			tations of future development with the head of the unit, the company	
			tries its best to assist its development, implement the corporate philos-	
			ophy of suitable talents, see page 93 for details of the 2022 education and training performance.	
(5)Has the Company provided effective training in career plan-	V		The company strictly follows the confidentiality commitment with	None
ning for employees?	•		customers to ensure customer privacy; At the product development	None
ining for employees:			stage, the environmental protection of parts is confirmed, such as	
			RoHS/REACH/PFOS/PFOA) and conflict-free minerals and other reg-	
			ulations and international standards, clearly label product information	
			according to regulations, and adhere to the environmental protection	
			concept of not excessive packaging. The company provides customer	
			(consumer) complaint channels and conducts customer satisfaction	
			surveys every year to protect the rights and interests of customers	
			(consumers).	
(6)Has the Company formulated supplier management policies,	V		The company has formulated the "Supplier Code of Conduct" as a	None
where suppliers are required to follow relevant regula-			management policy for suppliers, which is disclosed on the company's	
tions on issues such as environmental protection, occu-			official website, and will conduct supplier evaluations before formal	
pational safety and health or labor and their implementa-			cooperation with suppliers to ensure that suppliers comply with laws	
tion?			and regulations in terms of environmental protection, occupational	

			Deviations from "the	
Evaluation Item		No	Summary	Corporate Social Re-
Evaluation from			•	sponsibility Best- Prac-
				tice Principles for
				TWSE/TPEx Listed
				Companies" and Rea-
				sons
			safety and health, and labor and human rights.2022Completed RBA	
			audits for suppliers and outsourcers.	
5. Does the Company refer to the internationally-prepared re-	V		With reference to the guidelines and guidelines of the fourth edition of	None
porting standards or guidelines, preparation of sustainabil-			the Sustainability Reporting Guidelines (GRI G4) issued by the Global	
ity reports and other reports that disclose the Company's			Sustainable Reporting Initiative, the 2022 ESG Report published in	
non-financial information? Is the			2023 is prepared in accordance with the latest GRI standards, disclos-	
above-mentioned report assured or certified by a third-party			ing the results of promoting corporate social responsibility every year,	
inspector?			and gradually working towards third-party verification in the future.	

6. If the Company has its own sustainable development code in accordance with the Sustainable Development Best Practice Principles for TWSE/TPEX Listed Companies, please describe the differences between its operation and the principles:

The Company has established its Sustainable Development Best Practice Principles and is fully aware that a business plays the part of a social citizen and has its own social responsibilities that must be fulfilled. Therefore, related issues of corporate sustainability have been long given substantial consideration, no matter whether in the design of the Company's systems or in the orientation of its operational strategies. For example, there are active and concrete implementation efforts being made for all aspects of carrying out and promoting corporate governance, developing a sustainable environment, maintaining social welfare, and disclosing corporate sustainability. Furthermore, it takes a positive view of human nature as its starting point along with subtle methods of promotion. With the goal of integrating corporate culture, the entire Company's corporate social responsibility operations are handled in accordance with the relevant principles of the Corporate

Governance Best-Practice Principles for TWSE/TPEx Listed Companies and there are no major differences.

- 7. Other important information helpful to understand the implementation of the promotion of sustainable development: :
 - 1. ESG Committee Operations

A total of 2 meetings were held in 2023 and reported to the Board on Jan. 25, 2024

		1	*
Name	Title	Major specialist	Attendance in person
Independent Director	Chairman	Corporate Gov-	2
Yung Sheng Liu		ernance	

						Deviations from "the			
	Evaluation Item			Yes	Yes No Summary			Corporate Social Re-	
							y	sponsibility Best- Prac-	
								tice Principles for	
								TWSE/TPEx Listed	
								Companies" and Rea-	
								sons	
	Independent Director	committee	Venture Cap	oital		2			
	Ruei Ming Jamp	member							
	Independent Director	committee	Operation M	Ian-		2			
	Yi Hua Chung	member	agement						
	2. For other details, please refer to the Corporate Social Responsibility Zone on the company's official website (http://www.luxnetcorp.com.tw/resource_support.php).								

3.4.6 G.Ethical Corporate Management Deviations from "the Ethical Corporate Management Best-Practice Principles for TWSE/TPEx Listed Companies" and Reasons:

			Implementation Status	Deviations from "the Ethical
				Corporate Management Best-
Evaluation Item	Yes	No	Summary	Practice Principles for
				TWSE/TPEx Listed Compa-
				nies" and
				Reasons
1. Establishment of ethical corporate management policies and				
programs				
(1)Does the Company declare its ethical corporate management	V		(1) The Company has formulated the "Code of Ethical	None
policies and procedures in its guidelines and external documents,			Management" approved by the Board of Directors	
as well as the commitment from its board to implement the poli-			as the policy and practice of Integrity Manage-	
cies?			ment. In order to ensure that directors, managers	
			and employees are aware of and follow, we regu-	
			larly conduct advocacy every year and incorporate	
			it into the internal control system. For disclosures	
			on the Public Information Observatory and the	
			Company's website, please refer to the "Corporate	
			Social Responsibility" section of the Company's	
			website, URL:http://www.luxnetcorp.com.tw.	
(2)Does the Company establish appropriate system to analyze	V		(2) The company has established an assessment mechanism	
risks of unethical conducts, periodically analyze and evaluate			for the risk of dishonest behavior, conducts and analyz-	None
business activities with high potential for unethical conducts and			es it in the fourth quarter of each year, and formulates a	
establish prevent measures accordingly, or listed activities stated			plan to prevent dishonest behavior based on the results.	

		Implementation Status	Deviations from "the Ethical
es 1	No	Summary	Corporate Management Best- Practice Principles for TWSE/TPEx Listed Compa-
			nies" and Reasons
7		(3) In order to prevent dishonest behavior, the company has formulated relevant operating procedures, behavior guidelines, violation punishment and appeal systems, and regularly reviewed them.	
7		Conduct clearly stipulates that before doing business, the legality of suppliers, customers or other business transaction partners should be considered and whether there is a record of dishonest behavior, and transactions with those with a record of dishonest conduct should be avoided. If a contract is signed with another person, the content should include the clause that the business integrity policy	None
			(3) In order to prevent dishonest behavior, the company has formulated relevant operating procedures, behavior guidelines, violation punishment and appeal systems, and regularly reviewed them. (1) Article 17 of the Company's Integrity Code of Conduct clearly stipulates that before doing business, the legality of suppliers, customers or other business transaction partners should be considered and whether there is a record of dishonest behavior, and transactions with those with a record of dishonest conduct should be avoided. If a contract is signed with another person, the content should

			Implementation Status	Deviations from "the Ethical
Evaluation Item	Yes	No	Summary	Corporate Management Best- Practice Principles for
				TWSE/TPEx Listed Compa-
				nies" and
				Reasons
			counterparty is involved in dishonest behavior.	
(2)Does the Company establish an exclusively dedicated unit	V		(2) The Company is promoted by the Sustainable De-	
supervised by the Board to be in charge of corporate integri-			velopment Committee and the operation and im-	
ty, and periodically (at least once a year) report to the Board			plementation of the Committee in 2022was re-	
about its integral policy for management, the policy to pre-			ported to the Board on Jan. 25 2024.	None
vent unethical conducts, and how the implementation is being supervised?				
			(3) Article 17 of the version of the company's integrity	
(3)Does the Company establish policies to prevent conflicts of	V		management code has clearly regulated the re-	
interest and provide appropriate communication channels,			quirements for preventing conflicts of interest and	
and implement it?			avoiding avoidance. When a director or manager	
			encounters a conflict of interest during the board of	
			directors or remuneration committee, he or she	
			recuses himself or herself from the table and does	
			not participate in the discussion and voting.	
			(4) The company has established an effective account-	
			ing system, internal control system and related	None
(4)Has the Company established effective systems for both ac-	V		management measures for the implementation of	
counting and internal control to facilitate ethical corporate			honest operation. Internal audit prepares and audits	

			Implementation Status	Deviations from "the Ethical
Evaluation Item		No	Summary	Corporate Management Best- Practice Principles for TWSE/TPEx Listed Compa- nies" and
				Reasons
management, and are they audited by either internal auditors or CPAs on a regular basis? (5)Does the Company regularly hold internal and external educational trainings on operational integrity?	V		audit plans according to the results of risk assessment, and entrusts accountants to review financial reports and confirm the effectiveness of the internal control system every year. (5) The company regularly holds courses related to integrity management every year, and arranges directors, managers and employees to conduct training. 2023 of insider trading and personal privacy protection education and training.	None
3. Operation of the integrity channel(1)Does the Company establish both a reward/punishment system and an integrity hotline? Can the accused be reached by an appropriate person for follow-up?			(1) The company has formulated the "Whistleblowing and Appeal Management Measures", which are publicly disclosed on the company's official website and announced to all employees, which specify the reporting channels and incentive measures, and assign appropriate personnel for the acceptance of	

			Implementation Status	Deviations from "the Ethical
Evaluation Item	Yes	No	Summary	Corporate Management Best- Practice Principles for
				TWSE/TPEx Listed Compa-
				nies" and
				Reasons
			the reported object.	
(2)Does the Company establish standard operating procedures			(2) The Company's "Measures for the Administration of	None
for confidential reporting on investigating accusation cases?	V		Whistleblowing and Appeals" stipulates the princi-	
			ples of standard operating procedures for investi-	
			gation of whistleblowing matters, follow-up	
			measures for the completion of investigations, and	
			confidentiality of whistleblowers and information.	
(3)Does the Company provide proper whistleblower protection?			(3) The company has formulated the "Whistleblowing	
	V		and Appeal Management Measures", providing	None
			anonymous reporting measures, not disclosing the	
			complainant's information during processing, and	
			protecting the whistleblower from any form of re-	
			taliation or treatment.	
4. Strengthening information disclosure			The company has established a code of ethical management	
Does the Company disclose its ethical corporate management	V		and discloses the operation in the public information obser-	None
policies and the results of its implementation on the Com-			vatory, the company's website and annual reports. Please	
pany's website and MOPS?			refer to the "Corporate Social Responsibility" and "Investor	
			Information" sections of our website.	

			Implementation Status	Deviations from "the Ethical
				Corporate Management Best-
Evaluation Item	Yes	No	Summary	Practice Principles for
				TWSE/TPEx Listed Compa-
				nies" and
				Reasons
			Website:http://www.luxnetcorp.com.tw.	

- 5.If the Company has established the ethical corporate management policies based on the Ethical Corporate Management Best-Practice Principles for TWSE/TPEx Listed Companies, please describe any discrepancy between the policies and their implementation.
 - (1) The Company formulated/revised the internal integrity management code in accordance with the "Code of Integrity Management for Listed OTC Companies" of the FSC, and discussed and approved by the Board of Directors. (2) The company's 2023 in integrity management operation and system are not materially different.
 - 6. Other important information which helps to understand the implementation of the Company's ethical management: (E.g., the Review and amendment of the Company's Ethical Management Best Practice Principles): (1) The Company has formulated the "Code of Integrity Management" and the "Integrity Management Operating Procedures and Conduct Guidelines" for all colleagues, managers, directors and other stakeholders of the Company and its subsidiaries to pay attention to and follow when performing business; The document is published on the Public Information Observatory and the company's website "Corporate Social Responsibility" section. URL: http://www.luxnetcorp.com.tw/resource_support.php
 - (2) In order to ensure the implementation of honest management and actively prevent dishonest behavior, the company revised the "Whistleblowing and Appeal Management Measures" on 2020/7/17 to strengthen the prevention of dishonest behavior.

3.4.7 Access to the Company's Governance Guidelines and relevant regulations: :

Adhering to the spirit of the Code of Practice on Governance of Listed OTC Companies, the Company has renewed (amended) relevant rules and regulations such as the Code of Practice on Corporate Governance, the Organizational Rules of the Audit Committee, the Organizational Rules of the Remuneration Committee, the Organizational Rules of the Sustainable Development Committee, the Rules of Procedure of the Shareholders' Meeting, the Rules of Procedure of the Board of Directors, the Code of Ethical Conduct, the Code of Integrity Management, the Operating Procedures for Internal Material In-

formation Processing, and the Whistleblowing System, with a view to implementing corporate governance; For the above terms and conditions, please refer to the Corporate Social Responsibility section of the Company's website(<u>www.luxnetcorp.com.tw</u>).

3.4.8 Other important information about the corporate governance of the Company:

- 3.4.8.1 The Code of Corporate Governance Practices adopted by the Board of Directors of the Company implements the principles:
 - (1) Timely disclosure of important information to ensure that shareholders enjoy the right to fully know, participate and decide on major matters of the company.
 - (2) The benign interaction and checks and balances between the board of directors and the management team.
 - (3) Maintain a certain proportion of independent director seats.
 - (4) Establish an audit committee to ensure the independence and fairness of accountants.
 - (5) Establish a remuneration committee to strengthen corporate governance and improve the remuneration system for directors and managers of the company.
 - (6) Vote on the resolutions of the shareholders' meeting on a case-by-case basis to implement the exercise of shareholders' rights.
 - (7) Follow the code of ethical conduct, uphold the principle of integrity management and implement the internal audit mechanism.
- 3.4.8.2 The Company regularly arranges refresher courses for directors, independent directors and managers:
 - (1) Training of directors and independent directors:

In response to the continuous updating of domestic laws, regulations, corporate governance and corporate social responsibility, the Company not only organizes its own executive training courses, but also provides diversified courses or seminars organized by external organizations from time to time to improve the professional training of directors.

A.2023

Title	Name	Date	Organizer of the course	Course Title	Hours
Chairman	Hari Min a Chian	2023/11/6 Taipei Foundation Of Finance		Regional Revitalization and Circular Economy	3.0
Chairman	Huei Ming Chien	2022/11/10	Taiwan Corporate Governance Association	_	3.0
Vice	TriKnight Capital Corpora-	2023/5/12	Taiwan Institute of Di- rectors	A Century of Innovation Led by Technology	3.0
Chairman	tion: Duen-Chian Cheng	2023/11/6 Taipei Foundation Of Finance 2022/11/10 Taiwan Corporate Governance in the United States: Historical Evolution and Latest Developments" Taiwan Institute of Directors A Century of Innovation Led by Technology	3.0		

			Institute	Cross-Strait Relations	
		2023/7/26	Taiwan Corporate Governance Association	Diversified External Impact Management to Create Positive Corporate Value	3.0
Director	Chih Cheng Chien	2023/10/26	Securities & Futures Institute	Shareholders' Meetings, Management Rights, and Equity Strategies	3.0
	Chin Cheng Chien	2023/10/27	Taiwan Corporate Governance Association	Family Charter and Family Office	3.0
Director	Heina Heian Kuna	2023/10/27	Taiwan Project Management Association	SDGs and ESG Sustainable Management	3.0
	Hsing Hsien Kung	2023/10/31	Taiwan Project Management Association	Digital Transformation and Information Security	3.0
Director	YSI Investment Corpora-	2023/11/16	_	Performance Management System Operation and Evaluation in Corporate Governance	3.0
	tion: Ming Shi	2023/11/17	I	Financial Statement Analysis and Trends in Financial Accounting	3.0
Independent Director		2023/11/14	Independent Director Association Taiwan	Mergers and Acquisitions Strategy and Post-Investment Management for Groups	3.0
	Yung Sheng Liu	2023/11/24	Taiwan Corporate Governance Association	Unveiling the Mystery of Corporate Governance: Practical Operations of Governance Personnel	3.0
Independent Director		2023/9/26	Taiwan Corporate Governance Association	Trade Secret Risks and Management in Digital Transformation	3.0
	Ruei Ming Jamp	2023/10/4	Securities & Futures Institute	How Non-Financial Directors and Supervisors Should Review Financial Reports	3.0
Independent Director		2023/5/9	Taiwan Corporate Governance Association	The Impact of Climate Change on Financial Reports	3.0
	Yi Hua Chung	2023/8/11	Taiwan Corporate Governance Association	Board Functions and Effectiveness Evaluation	3.0

B.2022

Title	Name	Date	Organizer of the course	Course Title	Hours
		2022/11/3	The company commissions other units for training	Insider Trading Law Primary School	0.5
Chairman	Huei Ming Chien	2022/10/11	Taipei Exchange	he company commissions other units for training 2022 OTC - Independent Directors and Audit Committees Exercise of Powers Reference Guidelines Issued and Directors and Supervisors Advocacy Meeting Taiwan Institute for Sustainable Energy he company commissions other units for training Securities & Futures Institute aiwan Institute of Directors aiwan Institute of Directors aiwan Corporate Governance Association he company commissions other units for training Securities & Futures aiwan Corporate Governance Association he company commissions other units for training Securities & Futures aiwan Corporate Governance Association he company commissions other units for training Securities & Futures Insider Trading Law Primary School The response of the board of directors of the Sino-US convergence of the great future Analyze Ransomware threats and construct information security strategies for listed companies Insider Trading Law Primary School Insider Trading Law Primary School Taining Securities & Futures Insider Trading Law Primary School Trading Law Primary School	3.0
		2022/4/22	Taiwan Institute for Sustainable Energy		3.0
Vice Chairman Vice Chairman TriKnight Capital Corporation: Duen-Chian Cheng Vice Chairman TriKnight Capital Corporation: Duen-Chian Cheng 2022/7/14 2022/5/6 Taiwan Institut	2022/11/3	The company commissions other units for training	Insider Trading Law Primary School	0.5	
	Securities & Futures Institute	1 1	3.0		
Cnairman	tion · Duen-Chian Cheng	2022/5/6	Taiwan Institute of Di- rectors	_	3.0
		2022/4/27	Taiwan Corporate Governance Association	Insider Trading Law Primary School 2022 OTC - Independent Directors and Audit Committees Exercise of Powers Reference Guidelines Issue and Directors and Supervisors Advocacy Meeting Taixin 30th Sustainable Net Zero Summit Forum - Serous Net Zero Achievement Sustainability 2030 Insider Trading Law Primary School Risks and opportunities for business operations froclimate change and net-zero policies The response of the board of directors of the Sino-Uconvergence of the great future Analyze Ransomware threats and construct information security strategies for listed companies Insider Trading Law Primary School M&A Practice Sharing - Centered on hostile M&A Taixin 30th Sustainable Net Zero Summit Forum - Serous Net Zero Achievement Sustainability 2030 Variables of international order and corporate gover	3.0
Director		2022/11/3	The company commissions other units for training	Insider Trading Law Primary School	0.5
	Chih Cheng Chien	2022/10/18	Securities & Futures Institute	M&A Practice Sharing - Centered on hostile M&A	3.0
Vice Chairman Director		2022/4/22	Taiwan Institute for Sustainable Energy		3.0
Director	Hsing Hsien Kung	2022/9/30	Taiwan Corporate Governance Association	1	3.0

		2022/9/23	Taiwan Corporate Governance Associa- tion	Virtual World Explosion: The Future Development of the Metaverse and Cryptocurrency Blockchain	3.0
Director	YSI Investment Corporation: Ming Shi	2022/11/22	Taiwan Corporate Governance Associa- tion	Corporate Social Responsibility – Corporate governance from the perspective of human rights policy	3.0
		2022/11/3	The company commissions other units for training	Insider Trading Law Primary School	0.5
		2022/10/18	Securities & Futures Institute	M&A Practice Sharing - Centered on hostile M&A	3.0
Director	Chih Ping Kuo	2022/9/6	Securities & Futures Institute	Global Risk Perception – Opportunities and Challenges for the Next Decade	3.0
		2022/8/24	Securities & Futures Institute	The latest development trend of international carbon tariffs and their responses	3.0
Independent Director	Yung Sheng Liu	2022/11/3	The company commissions other units for training	Insider Trading Law Primary School	0.5
		2022/9/8	Taiwan Independent Director Association.	The Board reviews the risks and practices of asset value	3.0
		2022/4/22	Taiwan Institute for Sustainable Energy	Taixin 30th Sustainable Net Zero Summit Forum - Serious Net Zero Achievement Sustainability 2030	3.0
Independent Director		2022/11/3	The company commissions other units for training	Insider Trading Law Primary School	0.5
	Ruei Ming Jamp	2022/10/25	Taiwan Corporate Governance Association	Interpretation of important judgments on corporate governance: taking directors' responsibility as the core	3.0
		2022/9/6	Taiwan Corporate Governance Association	The real value created by circular and low-carbon innovation – understanding circular economy and governance	3.0

Independent Director	Yi Hua Chung	2022/11/3	The company commissions other units for training	Insider Trading Law Primary School	0.5
		2022/8/11	L Crovernance Associa-	Prevention and latest practical development of insider trading	3.0
		2022/3/18	Taiwan Corporate Governance Associa- tion	Updates to important laws	3.0

(2) Continuing training for managers:

A.2023

Name	Date	Organizer of the course	Course Title	Hours
Ta Tsung Lin	2023/12/12	The company commis-	Basic Concepts of ESG	1.5
	2023/12/18	sions other units for train-		2.0
		ing	Development Trends of Optical Networks in Data Centers	
	2023/11/14		Statutory Continuing Education Hours for Accounting Su-	6.0
		Accounting Research and	pervisors	
Chien Chu Chih	2023/12/14	Development Foundation	Statutory Continuing Education Hours for Accounting Su-	6.0
			pervisors	
	2023/12/12	The company commis-	Basic Concepts of ESG	1.0
	2023/12/18	sions other units for train-		2.0
		ing	Development Trends of Optical Networks in Data Centers	

Note: Manager Dismissal: General Manager Chun Lin Tseng (2023/11/24)

B.2022

Name	Date	Organizer of the course	Course Title	Hours
Chun Lin Tseng	2022/11/7	The company commis- sions other units for train- ing	Insider Trading Law Primary School	0.5
	2022/11/7		Award Management	0.5
Chun Em 1 seng	2022/8/16		RBA 7.0 (EICC) Code of Conduct, factory inspection practices and audit focus	3.0
	2022/11/21		Types of trade secret infringement and remedies	0.5
TING AN DAI	2022/11/7		Insider Trading Law Primary School	0.5
	2022/11/7		Award Management	0.5
	2022/8/16		RBA 7.0 (EICC) Code of Conduct, factory inspection practices and audit focus	3.0
	2022/11/21		Types of trade secret infringement and remedies	0.5
	2022/11/7		Insider Trading Law Primary School	0.5
Ta Tsung Lin	2022/11/7		Award Management	0.5
	2022/8/16		RBA 7.0 (EICC) Code of Conduct, factory inspection practices and audit focus	3.0
Chi-Chieh	2022/5/10	Accounting Research and	The statutory number of continuing education hours for the	6.0
Kuo(Note)	2022/5/10	Development Foundation	accounting supervisor	
Fang-Yu	2022/11/15~2022/12/31	Accounting Research and	The statutory number of hours of refresher training for the	30.0
Luo(Note)		Development Foundation	first time as the head of accounting	

Note: Manager Dismissal: General Manager Ding-Hang Hu (2022/3/17), Chief Strategy Officer Chih Ping Kuo (2022/9/1), Associate Chi-Chieh Kuo (2022/8/15), Deputy General Manager TING AN DAI (2023/3/3), Senior Manager Ya-Qin Chen's Head of Corporate Governance (2022/8/4~2023/3/16), Senior Manager Ya-Qin Chen's Head of Accounting (2022/8/4~2022/11/3), Accounting Director Fang-Yu Luo (2022/11/3~2023/3/16).

3.4.8.3 Implementation of the Company's risk management policy and risk measurement standards:

(1) The company's risk management policy defines various risks in accordance with the company's operating policy, prevents possible losses, increases shareholder value, and achieves the principle of optimizing resource allocation within the scope of tolerable risks.

(2) Operation of risk management

Important risk assessment matters	Direct Unit for Risk Control (Business Organizer) (First Mechanism)	Risk review and control (second mechanism)	Board of Directors/Audit Committee (Third Mechanism)
 Interest rate, exchange rate and financial risk High-risk and highly leveraged investment, capital lending to others, derivatives trading, financial wealth management investment 	Finance and Accounting	Assessment report and approval authority	Board of Directors/Audit Committee: (Decision making and ultimate con- trol of risk assessment
 3. R&D plan, 4. Policy and legal changes, 5. Technology and industry changes, 6. Corporate image changes 7. Investment, reinvestment and M&A benefits 	R&D General Manager, Legal Affairs R&D, General Manager General Manager, Finance and Accounting	Head of Meet- ing/Accounting and Legal	control)
*	Manage materials, business marketing Shares, Board of Directors	Business Meeting	
12. Litigation and non-contentious matters 13. Other operational matters 14. Personnel conduct, ethics and conduct	Legal Affairs General Manager Supervisors and management at all levels	Personnel Review Committee	
15. Compliance with SOPs and Regulations16. Board of Directors Management	Supervisors at all levels Shares, Board of Directors	Legal Affairs Legal Affairs	

3.4.9 Status of implementation of the internal control system:

3.4.9.1 Statement of Internal Control:

The company's internal audit is an independent unit, directly under the board of directors, which is equipped with a full-time auditor and an agent auditor according to law. In addition to the report at the regular meeting of the board of directors, the internal audit unit sends an audit report to the audit committee every month, and reports the audit business execution at each audit committee meeting to implement the spirit of corporate governance. The Internal Audit Regulations stipulate that the scope of internal audit includes all operations of the Company and its subsidiaries. The audit work is mainly

carried out in accordance with the audit plan adopted by the Board of Directors, and the project audit is carried out as necessary, and the audit results and improvement suggestions are provided to the management in a timely manner to understand the existing or potential internal control system deficiencies, so as to ensure the continuous and effective implementation of the internal control system and assist the Board and management to fulfill their responsibilities. In addition, the internal audit also urges all units and subsidiaries of the company to carry out self-inspection, establish a self-supervision mechanism of the company, and review the results of the self-inspection, and report to the general manager, chairman and board of directors. On March 8, 2024, the board of directors has reported the results of the self-inspection of the internal control system and the results of the implementation of internal audit in 2023.

3.4.9.2 If the accountant is entrusted with the project to review the internal control system, the accountant's review report shall be disclosed: none.

3.4.9.3 Implementation of internal control system

LuxNet Corporation

Statement of Internal Control

Date: March 8, 2024

The company had inspected the 2023 internal control system autonomously with the results illustrated as follows:

- (1) The company is fully aware that the Board of Directors and the management are responsible for the establishment, implementation, and maintenance of the internal control system and it is established accordingly. The purpose of establishing the internal control system is to reasonably ensure the fulfillment of operation effect and efficiency (including profit, performance, and protection of assets safety), financial report reliability, and compliance.
- (2) The internal control system is designed with inherent limitations. No matter how perfect the internal control system is, it can only provide a reasonable assurance to the fulfillment of the three objectives referred to above. Moreover, the effectiveness of the internal control system could be affected by the changes of environment and circumstances. The internal control system of The company is designed with a self-monitoring mechanism; therefore, corrective actions will be activated upon identifying any nonconformity.
- (3) The company has assessed the effectiveness of the internal control system design and implementation in accordance with the criteria provided in the "Regulations Governing the Establishment of Internal Control Systems by Service Enterprises in Securities and Futures Markets" (referred to as "the Regulations" hereinafter). The criteria defined in "the Regulations" include five elements depending on the management control process: (1) environment control, (2) risk assessment, (3) control process, (4) information and communication, and (5) supervision. Each of the five elements is then divided into a sub-category. Please refer to "the Regulations" for details.
- (4) The company has implemented the criteria of the internal control system referred to above to inspect the effectiveness of internal control system design and implementation.
- (5) The company asked on the inspection result referred to above has concluded that the internal control system (including the supervision and management over the subsidiaries) on December 31, 2022 is reasonably effective in achieving the objectives of operation effect and efficiency, financial report reliability, and compliance.
- (6) The statement of Internal Control System is the main content of The company's annual report and published prospectus. Any falsification and concealment of the published content referred to above involves the liability illustrated in Article 20, Article 32, Article 171, and Article 174 of the Securities and Exchange Act.
- (7) The statement of Internal Control System was resolved in the board meeting with the objection of 0 board directors out of the 9 attending board directors on March 8, 2024. The content of the statement has been accepted without any objection.

LuxNet Corporation
Chairman Huei Ming Chien

President Ta Tsung Lin

- 3.4.10 In the most recent year and as of the date of publication of the annual report, whether the Company and its internal personnel have been disciplined according to law, or whether the Company has disciplined its internal personnel for violating the provisions of the Internal Control System. The content of the disciplinary measures should be listed, as well as the main deficiencies and improvements: None.
- 3.4.11 In the most recent year and as of the printing date of the annual report, important resolutions of the shareholders' meeting and Board of Directors:

3.4.11.1 2023 Shareholders' meeting

Important resolutions	Status
	The relevant forms have been submitted to the compe-
Recognition of the 2022 Annual Business	tent authority for reference and announcement declara-
Report and Financial Statements.	tion in accordance with the Company Law and other
	relevant laws and regulations.
Recognition of the Profit Distribution Pro-	Approved by resolution and distributed on August 9,
posal for 2022	2023.
Adoption of amendments to the Company's	Approved by resolution and completed registration
Articles of Association.	change with the Ministry of Economic Affairs on July
Afficies of Association.	14, 2023.
Adoption of amendments to the Rules of	Amondod and implemented according to the ammoved
Procedure of the Company's Board of	Amended and implemented according to the approved
Shareholders.	resolution.
By amending the Company's "Procedures for	This case was resolved by the Board of Directors on
Procedures for Acquiring or Disposing of	March 8, 2024, to discontinue the private placement
Assets".	during the remaining period.

3.4.11.2 Major Resolutions of Board Meetings

	Wajor Resolutions of Board Meetings
Date	Resolution matters
	The company's 2022 annual financial statements and business reports
	The Company's Profit Distribution Proposal for 2022
	The company's 2022 directors' remuneration and employee remuneration case
	The Company's 2022 Annual Internal Control System Statement
	Amendment to the company's "Articles of Association"
	Amendment to the Company's "Procedures for Acquisition or Disposal of Assets"
	Proposal to revise the company's internal control system
	Capital expenditure to expand production capacity
	The company plans to handle a private equity placement case to introduce strate-
	gic investors
	The company's 2023th regular shareholders' meeting date, location, convening
	method and reasons for convening
2023/3/16	Visa accountant independence and competency assessment case
	The company's 2023 -year visa accountant appointment and remuneration case
	It is planned to formulate the company's "general policy on pre-approval of
	non-certified services"
	A capital reduction case is planned to be carried out regarding the withdrawal of new shares with restricted employee rights
	Special incentive package for managers of our company
	2023 Annual Manager Performance Appraisal Form Finalized
	Amendment to the Measures for the Administration of Directors' Remuneration
	Amendment to the Measures for the Administration of Managers' Salary and Re-
	muneration
	Chairman's remuneration case
	Appointment of Chairman and Chief Strategy Officer and Special Incentives
	1 11

	Lifting managers' non-competition restrictions
	Change cases of accounting supervisor, financial supervisor, acting spokesperson
	and corporate governance supervisor
	The company's financial statements for the first quarter of 2020
	Intention to transfer the equity of Suzhou Changrui Optoelectronics Co., Ltd.
	The company's 106-year private equity common stock case, issued an evaluation
	opinion on necessity and rationality in accordance with the law
	Update on the reasons for convening the company's 2023th regular shareholders'
2023/5/4	meeting
2023/3/4	Mega International Commercial Bank Zhuke Zhucun Branch Line Case
	China Trust and Commercial Bank Taoyuan Branch Quota Case
	Amendments to the Measures for the Management of Directors' Remuneration
	and the Measures for Managers' Participation in the Remuneration of Employees
	2022 annual manager participation in employee remuneration distribution case
	The Company's Financial Statements for the Second Quarter of 2011
	The company's capital loan and the improvement plan of Suzhou Changrui Opto-
	electronics Co., Ltd.
	Handled the company's 106-year private placement common stock supplementary
	issuance and application for OTC listing
2023/8/3	Plan to handle the company's cash capital increase and issuance of new shares
	Changhua Commercial Bank Puxin Branch Quota Case
	Taipei Fubon Commercial Bank Line Case
	Taishin International Commercial Bank Line Case
	Case of change of internal audit manager of the company
	The company's financial statements for the third quarter of 2012
	Formulate the company's 2024 annual budget plan
	Revise the company's approval authority table
2023/11/9	Formulate the company's –2024 audit plan
	First Commercial Bank Heping Branch Quota Case
	Plan to formulate the number of shares that managers can subscribe for through
	cash capital increase in 2023
	Adding (revising) the company's internal control system
	The company's related parties provide labor service cases
	Case of the company selling machinery and equipment to related parties
2024/1/25	The company is engaged in derivatives trading operation authorization case
2024/1/23	Taipei Fubon Commercial Bank Derivative Financial Products Transaction Quota
	Case
	Handled the company's 109-year private placement common stock supplementary
	issuance and application for OTC listing
	The company's 2023 financial statements and business reports
	The Company's 2012 Profit Distribution Proposal
	The Company's Directors' Remuneration and Employee Remuneration Case for
	2012
	The company's 2023 internal control system statement
	The company's 2023 private placement of ordinary shares will not continue to
	handle the case
2024/3/8	The company plans to handle a private placement of common shares
	Director re-election case
	The company's 113th regular shareholders' meeting date, location, convening
	method and reasons for convening
	Visa accountant independence and competency assessment case
	The company's 2024 visa accountant appointment and remuneration case
	It is planned to formulate the company's "general policy on pre-approval of
	non-certified services"

	Amendment to the Company's Consultant Management Measures		
	113 Annual Manager Performance Appraisal Form Finalized		
	Year-end bonus case for managers in 2012		
	List of candidates nominated by the Board of Directors for the eighth term (in-		
	cluding independent directors) and review cases		
	In order to propose to the regular meeting of shareholders for approval to lift the		
2024/4/18	non-competition restrictions of the eighth new director		
2024/4/18	Amendment to the company's "Articles of Association"		
	113 Annual Audit Plan Amendment		
	Update on the reasons for convening the company's 113th regular shareholders'		
	meeting		
	The Company's Financial Statements for the First Quarter of 2013		
	Mega International Commercial Bank Zhuke Zhucun Branch Line Case		
	Taishin International Commercial Bank Line Case		
2024/5/3	Changhua Commercial Bank Puxin Branch Quota Case		
2024/5/3	The appointment of the company's internal audit manager		
	Directors' remuneration distribution plan for 2012		
	2023 annual manager participation in employee remuneration distribution case		
	2024 Annual Manager Performance Appraisal Form Revision		

- 3.4.12 For the most recent year and as of the printing date of the annual report, the directors or supervisors have dissenting opinions on important resolutions passed by the board of directors, which are recorded or stated in writing, and the main content: None.
- 3.4.13 Summary of the resignation and dismissal of the chairman, president, head of accounting, head of finance, head of internal audit, head of corporate governance, and head of research and development of the Company for the most recent year and up to the date of printing of the annual report:

2023/5/4

Title	Name	Date of arrival Date of dismissal Reason for resignation or dismissal	Date of arrival Date of dismissal Reason for resignation or dismissal	Date of arrival Date of dismissal Reason for resignation or dismissal
	Ding-Hang Hu	2021/3/18	2022/3/18	Resigned due to the completion of the interim president's duties.
Head of Finance and Head of Corporate Governance	Ya-Qin Chen	2022/8/4	2023/3/17	Resignation due to personal career planning.
Head of Accounting	Fang-Yu Luo	2022/11/3	2023/3/17	Job restructuring.
General Manager	Chun Lin Tseng	2022/3/17	2023/11/24	Resignation due to personal career planning.
Internal Auditor	LIN LI JUAN	2011/10/25	2023/8/3	Job restructuring.
Internal Auditor	CHEN LAI EN	2023/8/3	2023/11/9	Resignation due to personal career planning.

3.5 Information on CPA Fees

3.5.1 Audit fees and non-audit fees paid to the CPAs and their affiliated firms and affiliated enterprises, and the content of non-audit services that should be disclosed:

Unit: NT\$ thousands

Title of CPA Agency	Name of CPA	Audit Period	Audit fee	Non-Audit fee	Total	Remark
Ernst & Young	Ching Piao Cheng, Kuo Shuai Chen	2023/1/1~2023/12/31	1,707	392	2,098	Appointm ents begin in the second quarter

Note: Non-audit public expenses include: tax visas, human resources and financial report seals, etc.

- (1) If the accounting firm is changed and the audit fee paid in the year of replacement is lower than that of the audit fee in the previous year, the amount of audit fee before and after the change and the reason for the change shall be disclosed: none.
- (2) If the audit public expenditure is reduced by more than 10% compared with the previous year, the amount, proportion and reasons for the reduction of the audit public expenditure shall be disclosed: the audit public expenditure decreased by 530,000 yuan compared with the previous year, a decrease of 24%, which is due to the improvement of audit efficiency through good audit planning and the reduction of English financial report translation services.
- 3.5.2 If there is any change in the appointed independent auditor firm and the Company's annual auditing

expenses decreased simultaneously, information regarding the amount and reasons for the decrease in auditing fee shall be disclosed: None.

- 3.5.3 Auditing fee decreased by 10% or above in comparison to the previous year, information regarding the amount, percentage and reasons for the decrease in auditing fee shall be disclosed:. This decrease is attributed to an internal management decision to switch from KPMG to Ernst & Young starting from the second quarter of 2022.
- 3.6 Information on Replacement of CPA:
 - 3.6.1 Regarding the Former CPA:
 - 3.6.1.1 On March 17, 2022, the board of directors of the company approved the rotation of the visa accountant, and Wu Meiping accountant and Hong Shigang accountant served as the visa accountant to handle the visa examination visa and other services of the 2022 annual financial report of the Republic of China.

ciai report of the Republic of China.				
Date of Changing CPA firms	Adopted by the Board of Directors on March 17, 2022			
Reasons for Changing the CPA firms	Due to the internal rotation of Anhou Jianye United Accounting Firm, the company has been replaced by Jilong accountant to Hong Shigang accountant since the 111th year of the Republic of China; The lead accountant will continue to be the accountant Wu Meiping.			
Illustration about termination	The involved party Condition	СРА	Appointer	
of the term of CPA or declining the appointment	Termination ofap- pointment	Not applica- ble.	Not applicable.	
	Declining the extensionof the appointment	Not applica- ble.	Not applicable.	
The review report stating opinions other than unqualified opinion and thereasons over the past two years	Not applicable.			
Any disagreement on the issuers' opinions	Accounting prin practice			
issuers opinions	Yes	Disclosure of financial statement		
	diting mea		d steps ofau- asures	
	No	Others		
	Illustration			
Disclosure of other matters (Content that should be disclosed according to Article 10, subparagraph 6, item 1-4 to item 1-7 of the Guidelines)	None			

3.6.1.2 Due to internal management needs, the Company has appointed Ernst & Young Joint Ac-

countants Ching Piao Cheng, and Accountants Kuo Shuai Chen as the visa accountants of the Company since the second quarter of 2022 to handle visa and other services for financial and tax audit in 2022.

audit in 2022.			
Date of Changing CPA firms	Adopted by the Board of Directors on 5/4/2022		
Reasons for Changing the CPA firms	Due to internal management needs, the Company has changed its accounting firm and certified public accountant since the second quarter of 111; The former accountants Mei Ping Wu ,Shih Kong of Anhou Jianye United Accounting Firm were succeeded by Ernst & Young Joint Accounting Firm Ching Piao Cheng, Accountants and Accountants Kuo Shuai Chen .		
Illustration about termination	The involved party Condition	СРА	Appointer
of the term of CPA or declining the appointment	Termination of appointment		V
	Declining the extensionof the appointment		
The review report stating opinions other than unqualified opinion and thereasons over the past two years	No	t applicable.	
Any disagreement on the issuers' opinions	Yes	practice Disclosure statement	d steps ofau-
	Illustration	<u> </u>	
Disclosure of other matters (Content that should be disclosed according to Article 10, subparagraph 6, item 1-4 to item 1-7 of the Guidelines)	None		

3.6.2 Regarding the Successor CPA:

3.6.2.1On March 17, 2022, the board of directors of the company approved the rotation of visa accountants, and accountants Mei Ping Wu ,Shih Kong served as visa accountants to handle visa verification and other services for the 2022 financial report of the Republic of China.

Title of the CPA firm	KPMG
Name of CPA	Mei Ping Wu ,Shih Kong
Appointment Date	2022/3/17
The suggested item and result about specific ac-	Not applicable
counting methods or	
accounting principles and the financial statement	Not applicable

before the appointment.		
perore the appointment.		

3.6.2.2 Due to internal management needs, the Company has appointed Ernst & Young Joint Accountants Ching Piao Cheng, and Accountants Kuo Shuai Chen as the visa accountants of the Company since the second quarter of 2022 to handle visa and other services for financial and tax audit in 2022.

Title of the CPA firm	Ernst & Young
Name of CPA	Ching Piao Cheng, Kuo Shuai Chen
Appointment Date	2022/5/4
The suggested item and result about specific accounting methods or	Not applicable
accounting principles and the financial statement	Not applicable
before the appointment.	

- 3.6.3 Reply of the former CPA to matters in Article 10 subparagraph 6 item 1 and item 2-3 of the Guidelines: Not applicable.
- 3.7 The Chairman, President, or Chief Financial or accounting manager of the Company who has worked for the firm of the CPA or its affiliated companies within the most recent year: None
- 3.8 The transfer of equity interests and pledge of or change in equity interests during the most recent fiscal year or during the current fiscal year up to the date of publication of the annual report by a director, supervisor, managerial officer, or shareholder with a stake of more than 10 percent during the most recent fiscal year or during the current fiscal year up to the date of publication of the annual report.
 - 3.8.1 Changes in equity of Directors, Supervisors, Managers and Major Shareholders with more than 10% shareholdings

Unit: share

		20	023	2024	4/5/3
		Increase	Increase	Increase	Increase
		(reduc-	(reduction)	(reduc-	(reduction)
Title	Name	tion)in	in the	tion) in the	in the
		the num-	number of	number of	number of
		ber of	pledged	shares in	pledged
		shares in	stocks	possession	stocks
		possession			
Chairman	Huei Ming Chien	1,541	0	0	0
Director (shareholder with a stake of more than 10 percent)	TriKnight Capital Corporation	(1,750,000	0	(3,200,000)	0
Director	TriKnight Capital Corporation:	0	0	0	0
	Duen-Chian Cheng				
Director	Chih Cheng Chien	0	0	0	0
Director	YSI Investment Corporattion	(789,000)	0	0	0

		20	023	2024	4/5/3
		Increase	Increase	Increase	Increase
		(reduc-	(reduction)	(reduc-	(reduction)
Title	Name	tion)in	in the	tion) in the	in the
		the num-	number of	number of	number of
		ber of	pledged	shares in	pledged
		shares in	stocks	possession	stocks
		possession			
Director	YSI Investment				
	Corporattion: Ming	0	0	0	0
	Shi				
Director	Hsing Hsien Kung	(567,239)	0	(99,000)	0
Director /CSO (Note)	Chih Ping	(93,000)	0	0	0
	Kuo(Note2)	(93,000)	U	U	U
Independent Director	Yung Sheng Liu	0	0	0	0
Independent Director	Ruei Ming Jamp	0	0	0	0
Independent Director	Yi Hua Chung	0	0	0	0
Vice President	Ta Tsung Lin	0	0	0	0
CEO	Chien Chu	0	0	0	0
CFO	Chih(Note1)	0	0	0	0
Officer of					
Corporate	Ya Yu Wang (Note1)	15,920	0	(15,000)	0
Governance					
shareholder with a stake	Optoway Technology	15,920	0	(15,000)	0
of more than 10 percent	Inc.		/o. Vv. Wong(2022	,	

Note1: CFO Chien Chu Chih(2023/3/16) Corporate Governance Officer Ya Yu Wang(2023/3/16).

The Board of Directors of the Company approved the appointment of Huei Ming Chien, Chairman, to act as CSO from March 16, 2023 and the Board of Directors of the Company approved the appointment of Ta Tsung Lin, Vice President, to act as President from Nov. 24, 2023.

Director Hsing Hsien Kung was automatically dismissed from his position on February 7, 2024, due to transferring more than half of his shares held at the time of his election. Director Chihping Kuo resigned from his position on July 24, 2023, due to personal business commitments.

Note 2: It is to disclose changes in shareholding while in office.

- 3.8.2 The situation where recipient of the transferred equity is a related parson: None
- 3.8.3 The situation where recipient of the transferred pledge is a related person: None

3.9 Relations and Information about Top 10 Shareholders

2023/4/22 Unit: share

	T		ı	1			ZUZJ/4/2	22 Unit · Si	iaic
							Names	and rela-	
							tions of	top 10	
							sharehol	ders who	
			Chance	in posses-	Shares	in possession	are relate	ed persons	
	Shares in posse	ession of the		•	ofthe	person regis-	specified	l in article	
Name	perso			fthe per-		nder the name	_	the State-	N
	•			spouse or	of a	third-party	ment of	Accounting	О
				n who are		1 7		es, spouses,	Т
			mı	inors			_	ves within	Е
								rees to each	
							other		
	shares	Share-	shares	Share-	shares	Sharehold-	Name	Relations	
	Situres	holding	Shares	holding	Shares	ing rate (%)	Tvanic	Relations	
		rate (%)		rate (%)					
Optoway Technology	15,480,000	10.99%	0	0	0	0			\dagger
Inc.	13, 100,000	10.77/0		J			_	_	-
Representative: : Huei	31541	0.02%	508,0	0.36%	0	0			
_	31341	0.02/0	00	0.30/0			_	_	-
Ming Chien Tri Vni aht Canital	9,730,990	6.91%	0	0	0	0			+
TriKnight Capital	9,730,990	0.9170	U	U	U	U	_	_	_
Corporation	70,000	0.050/	0	0	0	0			
Representative: : Duen	70,000	0.05%	0	0	0	0	_	_	_
Chian Cheng	5 425 626	2.0.60/	0	0	-	0			
Allianz Global Inves-	5,437,626	3.86%	0	0	0	0			
tors Taiwan Smart							_	_	_
Trend Fund Accoun			_		_	_			
Taishin Life Insurance	4,800,621	3.41%	0	0	0	0			
Discretionary Invest-									
ment Account man-							_	_	_
aged by Taishin Secu-									
rities Investment Trust									
Co.									
Allianz Technology	3,315,000	2.35%	0	0	0	0			
Dam Fund Account							_	_	
Public Service Pension	3,023,762	2.15%	0	0	0	0			
Fund Management							_	_	-
Committee									
Allianz Taiwan Dam	2,637,000	1.87%	0	0	0	0			
Fund Account							_	_	-
Mega Bank Custodial	1,950,000	1.38%	0	0	0	0			
Account for Yingfei	,,000			Ŭ					
Technology Invest-							_	_	-
ment									
	1,600,000	1.14%	0	0	0	0			
Chih-Hong Liu	1,000,000	2.1.70		J			_	_	_

Name	Shares in possiperso		sion o son's : childre	in posses- ofthe per- spouse or on who are inors	ofthe tered u	in possession person regis- nder the name third-party	sharehol are relate specified no. 6 of ment of Principle or relativ	and rela- top 10 ders who ed persons I in article the State- Accounting es, spouses, wes within rees to each	N O T E
	shares	Share-holding	shares	Share- holding	shares	Sharehold- ing rate (%)	Name	Relations	
Wan-Yo Fang	1,018,000	rate (%) 0.72%	0	rate (%) 0	0	0	_	_	_

3.10 The total number of shares and total equity stake held in any single enterprise by the Company, its directors and supervisors, managerial officers, and any companies controlled either directly or indirectly by the Company.

2023/12/31 Unit: Shares (thousands)

Affiliated Enterprises (Note1)	Ownersh Com	ip by the pany	Directly or Indi rectors and Sup Managers		Total O	wnership
	Shares	%	Shares	%	Shares	%
Toplight Corporation	4,000	100%	0	0	4,000	100%
Toptrans Corporation Limited	4,000	100%	0	0	4,000	100%
SuzhouToptrans Coporation	(Note)	9.90%	0	0	(Note)	9.90%

Note: It is a limited company, so there is no number of shares.

IV. Capital Overview .

4.1 Capital and Shares

4.1.1Capitalization

4.1.1.1 Issued shares

2024/5/3

		Authori	zed Capital	Pa	id-in Capital	A	uthorized Capit	al
Year and Month	Issuing Price	Amount (NT\$	Quantity (Thousands of	Amount (NT\$ thou-	Quantity (Thousands of shares)	Source of Capital	Capital Increased by Assets Other than Cash	Admitted Date
		thousands)	shares)	sands)				ter
April 2023	-	200,000	2,000,000	132,340	1,323,398	Cancellation of \$180 thousand of new shares with restricted employee rights	None	4/11/023 No.11230056370 issued by the Minis- try of Economic Af- fairs, R.O.C
Jan. 2024	-	200,000	2,000,000	140,840	1,408,398	Capital increase of NT\$85,000,000.		1/19/2024 No.11230248880 issued by the Minis- try of Economic Af- fairs, R.O.C

4.1.1.2 Type of shares

Type of Shares	Aut	thorized capital stock		Remarks
	Issued shares (Note)	Unissued shares	Total	
Common stock	140,839,794	59,160,206	200,000,000	

4.1.1.3 Information about shelf registration system: Not applicable.

4.1.2 Shareholder structure

2024/4/16

Composition of Shareholders Number	Government Agencies	Financial Insti- tutions	Other Corporate	Foreign Institu- tions and over- seasinvestors	Individuals	Total
Number of Shareholders	0	9	295	151	51,460	51,915
Number of Shareholding	0	6,250,932	43,710,786	10,476,602	80,401,474	140,839,794
Shareholding Percentage	0.00%	4.44%	31.04%	7.44%	57.08%	100.00%

4.1.3 Distribution of Stock shares : (per share NT\$10)

2024/4/16

Shareholding Range	Number of Shareholders	Number of Shareholding	Shareholding Percentage
			%
1 to 999	29,286	1,448,708	1.03%
1,000 to 5,000	20,052	35,908,961	25.50%
5,001 to 10,000	1,521	11,558,755	8.21%
10,001 to 15,000	402	5,100,869	3.62%
15,001 to 20,000	197	3,613,908	2.57%
20,001 to 30,000	190	4,821,951	3.42%
30,001 to 40,000	72	2,551,464	1.81%
40,001 to 50,000	49	2,258,348	1.60%
50,001 to 100,000	70	4,887,093	3.47%
100,001 to 200,000	35	4,952,622	3.52%
200,001 to 400,000	17	4,878,306	3.46%
400,001 to 600,000	4	2,037,956	1.45%
600,001 to 800,000	7	5,065,546	3.60%
800,001 to 1,000,000	3	2,762,308	1.96%
Over 1,000,001	10	48,992,999	34.78%
Total	51,915	140,839,794	100.00%

4.1.4 List of Major Shareholders (Top-10 Shareholders)

2024/4/16 Unit : Shares

Shares	Shareholding	ShareholdingPercentage
Major Shareholders		
Optoway Technology Inc.	15,480,000	10.99%
TriKnight Capital Corpration	9,730,990	6.91%
Allianz Global Investors Taiwan Smart Trend Fund Accoun	5,437,626	3.86%
Taishin Life Insurance Discretionary Investment Account	4,800,621	3.41%
managed by Taishin Securities Investment Trust Co.		
Allianz Technology Dam Fund Account	3,315,000	2.35%
Public Service Pension Fund Management Committee	3,023,762	2.15%
Allianz Taiwan Dam Fund Account	2,637,000	1.87%
Mega Bank Custodial Account for Yingfei Technology In-	1,950,000	1.38%
vestment		
Chih-Hong Liu	1,600,000	1.14%

Wan-Yo Fang 1,018,000 0.729

4.1.5 The stock price, net value, profit, earning, and relevant information in the most recent two years.

Unit: NT\$

Year			2022	2023	In the current year up to
Item				March 31, 2024	
Market priceper	Highest		54.90	214.00	174.00
share	Lowest		16.50	38.85	118.50
(Note1)	Average		38.87	102.88	150.79
Net value per	Before distrib	ution	10.71	21.56	20.38
share	After distribut	tion(Note2)	10.65	Note2	Note2
EPS	Weighted average number of		132,146	132,475	140,840
	shares (thous	and shares)			
	Earnings per	share	2.05	3.34	0.74
Dividends per	Cash dividend	ds(Note2)	0.05930807	1.43000433	
share	Stock divi-	0(Note2)	-		0
	dends	0(Note2)	0	-	0
	Accumulated	unpaid dividend	0	0	-
Return analysis	Price-earning	s Ratio (Note3)	0	0	-
	Price-dividend Ratio (Note4)		18.96	30.80	-
	Cash dividend yield(Note5)		655.39	71.94	-

Note 1: Source from OTC.

Note 2: It'll be finalized after the resolution of the 2024 shareholders' meeting..

Note 3: Price-earnings Ratio=Average Closing Price per Share in current year / Earnings per Share.

Note 4: Price-dividend Ratio = Average Closing Price per Share in current year / Cash Dividend per Share.

Note 5: Cash dividend Yield=Cash Dividend per Share/Average closing price per share in current year.

4.1.6 Dividend policy and implementation status

4.1.6.1 Dividend Policy

In accordance with the dividend policy set forth in the Company's Articles of Incorporation, the Company shall first set aside 10% of its annual net income as legal reserve, except when the legal reserve has reached the Company's paid-in capital, and shall set aside a special reserve in accordance with the Company's operating requirements and other laws and regulations. The Board of Directors shall prepare a proposal for distribution of earnings and submit it to the shareholders' meeting for resolution.

The Company will take into consideration the environment and growth stage of the Company, its future capital requirements and long-term financial planning, and will pay 10% to 70% of the undistributed earnings as dividends to shareholders each year.

4.1.6.2 Circumstances of the proposed dividend distribution at this shareholders' meeting

The Company's net income after tax for 2023 was NT\$442,387,814. The Board of Directors resolved on March 8, 2024 to distribute the earnings as follows:

Item	Amount
Accumulate deficit	70,547,680
Loss: Other comprehensive income (Re-measurements of the defined benefit plan)	(928,000)
Add: 2023 Earning after Tax	442,387,814
Sub total	512,007,814
Add: Reversal Special reserve-Add on Shareholder's Equity (Note 1.)	5,489,197
Loss: Legal reserve	(44,145,981)
Distributable net earnings	473,350,710
Distributable items	
Cash dividends to common shareholders (140,839,794 Shares× NT\$1.43000433 per share)	(201,401,515)
Unappropriated Earnings after earnings distribution	271,949,195

Note 1. The special reserve is handled in accordance with Article 41, Paragraph 1 of the Securities and Exchange Act and Financial Supervisory Commission, R.O.C.No. 1090150022 issued on 31 March 2021.

Note 2. According to the provisions of the Taiwan Finance and Taxation No.

871941343 Letter dated April 30, 87 of the Ministry of Finance, when distributing surpluses, individual identification methods should be adopted; The distributable surplus for 2023 is distributed first, and if there is any shortfall, the distributable surplus accumulated before is distributed in the order of the year in which the surplus is generated.

- 4.1.6.3 Material Change in Dividend Policy Is Expected: None.
- 4.1.7 Effect upon Business Performance and Earnings per Share of Any Stock Dividend Distribution Proposed or Adopted at the Most Recent Shareholders' Meeting:

There was no stock dividend distribution proposed or adopted at the most recent shareholders' meeting.

- 4.1.8 Compensation of Employees and Directors
 - 4.1.8.1 The percentage or scope of remuneration for employees and directors as set forth in the Company's Articles of Incorporation:

In accordance with the Company's Articles of Incorporation, 5% to 15% of the Company's annual profit shall be set aside as compensation to employees and not more than 5% as compensation to directors and supervisors. However, if the Company has accumulated losses, the amount of compensation shall be reserved in advance. The aforementioned employee compensation shall be paid in stock or cash to employees of the Company, including those who meet certain criteria for control or subordination.

4.1.8.2 The basis for estimating the amount of employee and director compensation, the basis for calculating the number of shares of employee compensation distributed in stock, and the accounting treatment if the actual distribution differs from the estimated amount:

In accordance with the Company's Articles of Incorporation, the amount of employee and director's remuneration is estimated on a pro rata basis. The difference between the estimated amount and the actual amount approved by the board of directors is recognized as profit or loss in the following year.

4.1.8.3 The Board of Directors approved the distribution of employees' and directors' remuneration:

On March 8, 20243, the Board of Directors resolved to distribute employee compensation and director compensation in the amount of NT\$9,513,716 and employee compensation in the amount of NT\$23,784,293 all of which were distributed in cash. There was no difference between these amounts and the amount recorded in the Company's expense account in 2012.

4.1.8.4Information of 2021 Earnings Set Aside for Employees' Profit Sharing Bonus and Directors' Compensation:

The Company's 110 year is an after-tax net loss, so no employee and director remuneration is allocated.

4.1.9 Buyback of Treasury Stock: None.

- 4.2. Status of Corporate Bonds: None.
- 4.3 Status of Preferred stocks: None.
- 4.4 Status of GDR/ADR: None.
- 4.5 Status of Restricted Employee Shares: None.
- 4.6 Status of Restricted Employee Shares: None.
- 4.7 Mergers and acquisitions or issuance of new shares by transfer of shares of other companies: None
- 4.8 Implementation of capital utilization plan:

The Company is not in the situation with uncompleted public issue or private placement of securities and to such issues and placements that were completed in the most recent 3 years but have not yet fully yielded the planned benefits.

V. OPERATIONAL HIGHLIGHTS

5.1. Business Overview

5.1.1 Business scope

5.1.1.1 Major Business Operated by the Company

The company's current main business is R & D, design, production and sales of the following products: A. FP (Fabry-Perot) edge emitting laser diode die, DFB distribution feedback edge emitting laser diode grain, LED surface emitting diode grain, etc. B. PD (Photo detector) photodiode grain and APD (Avalanche Photodiode) avalanche photodiode grain. C. Optical fiber communication metal seat module (TO), unidirectional joint optical subassembly (OSA). D. Bi-directional OSA (BOSA) in Passive Optical Network (PON) Fiber To The Home (FTTH) application. E. Application of Parallel Optical Engine in the data center market of cloud computing. F. OEM services (ODM & OEM).

5.1.1.2 Net Revenue by Products

Unit: NT\$ thousands

D. I.	2023		
Products	Amount	Percentage	
Component & Transceiver	2,734,665	92.5	
Chip	135,536	4.58	
Others	86,286	2.92	
Total	2,956,487	100.00	

5.1.1.3 Current products (services) of the Company

Currently, the Company sells seven major product categories: optical communication laser chips, optical diode chips, metal mount optical sub modules, unidirectional optical sub modules, bidirectional optical sub modules, high-speed parallel optical engines, and foundry services.

5.1.1.4 New products (services) to be developed

Our products are mainly developed for 5G transmission and AI data center applications, with transmission distances ranging from 80/120km and our current development focus is on 100mW CW LD and advanced packaging technology for 800G applications as well as co-packaged optical (CPO) and silicon photonics applications.

5.1.2 Industry Overview

5.1.2.1 The current situation and development of the industry

The optical communication industry can generally be divided into raw materials (optical fiber, optical cable), components (photoelectric active components, photoelectric passive components) and optical communication equipment, etc., the current situation and development of its industry will be explained as follows:

A. Current Industry Status

Optical communication technology mainly refers to the transmission of digital signals via optical fiber to remote locations with fast and ultra-low loss characteristics. The receiving amplifier IC has the functions of trans conductance amplification, limiting amplification, and clock digital recovery, etc., which, together with the optical diode, can restore the digital optical signal into a digital telecommunication signal.

In recent years, COVID-19 has accelerated the major shift in working and studying from home, which has led to the demand for faster and more reliable networks. In addition, the demand for

data centers has also grown significantly, which has driven the revenue of related applications compared with The telecommunications sector presents obvious differences and accelerates industry competition and integration. In 2020, many mergers and acquisitions were carried out or completed, such as Cisco 's acquisition of Luxtera and Acacia , a company specializing in silicon photonics; Nokia's acquisition of Elenion, a company specializing in silicon photonics; II-VI's acquisition of laser manufacturer Coherent; Lumentum's acquisition of laser manufacturer Neo-Photonics; Lumentum Holdings Inc. acquires optical transceiver module manufacturer Cloudlight. In addition, Marvell, a major network IC design company, acquired Inphi, a major silicon photonics company, for US\$10 billion, all showing a strong intention to actively expand into the field of data center optical communication components

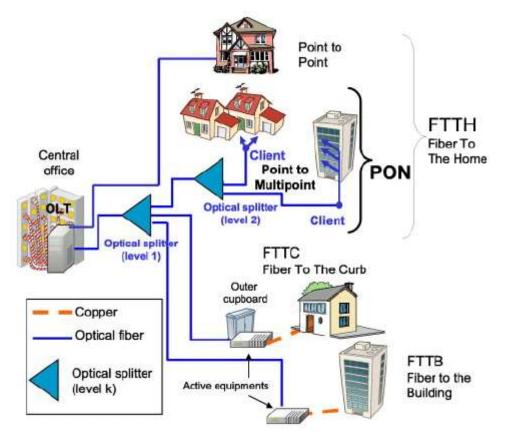
The current development status of the main terminal applications in the optical communication industry, FTTx, mobile communications, cloud com-puting and data centers, is as follows:

(a) FTTx (Fiber to the X)

FTTx technology is mainly used by the regional telecommunications room bureau-end equipment to the user terminal equipment effective transmission of information, related important equipment includes optical line terminal (OLT), optical network unit (ONU) and optical network terminal (ONT), of which the user terminal equipment is ONU or ONT. The FTTx system has the following three classifications according to the communication method of the last mile:

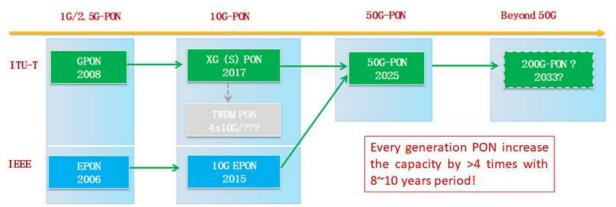
Item	General Information
FTTH(Fiber to The Home)	Deliver fiber directly to the end user's home to provide a variety of different broadband services within the home, such as Video On Demand; VOD), shopping at home, taking classes from home, etc. The United States, Japan and other countries with a large number of sin-
	gle-family houses.
FTTB(Fiber to The Building)	It is mostly used in multi-user buildings such as apartment buildings, and the optical fiber network between the telecom operator's computer room and the building, and then the copper axis cable or VDSL is used from the computer room in the building to the user house on each floor. It is mostly found in countries with dense user residences such as South Korea, Taiwan, and Hong Kong.
FTTC(Fiber to The Curb)	To serve residential users in the community, ONU equipment is placed in a roadside chassis, and cable TV signals are transmitted over ONU's coaxial cable or twisted pair cable is used to transmit telephone and Internet access services.

FTTx is the implementation strategy of optical fiber access network, and its transmission mode is that the OLT in the telecom room divides the downlink optical signal into multiple lines through the optical divergent (Splitter) and transmits it to each ONU; Each ONU synthesizes the upstream signal in reverse through the opt coupler in an optical fiber and transmits it to the OLT in a multiplexed form, so the passive optical fiber network (PON) using optical splitter can not only reduce the cost of network room and equipment maintenance, but also save a lot of optical cable resources and other construction costs, so it has become the main access technology adopted by developed countries around the world in recent years.



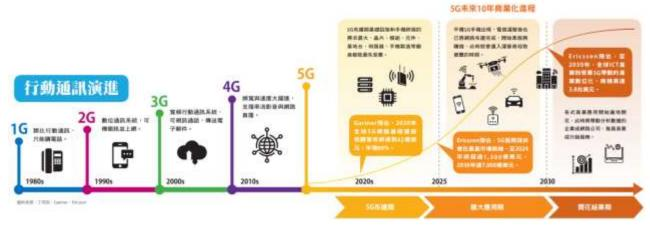
Source: Researchgate (https://www.researchgate.net/)

At present, the standard technology of PON products is EPON (Ethernet PON), GPON (Gigabit-Capable PON), 10G EPON and XG(S)-PON and other technologies, and driven by market demand, technology improvement, cost reduction and other factors, PON technology has entered the next generation (Next-Gen PON) from the current XG(S)-PON, mainly based on the development of 50G-PON. With the release of the 50G-PON standard, ITU-T began to launch the project in 2022 to study the technology; The evolution of PON technology is shown in the following table, which shows that network operators upgrade to the next generation PON every 8~10 years on average, and the bandwidth of each generation increases by at least 4~5 times:



Source: Telecoms.com (https://telecoms.com/)

(b) Mobile communication base station With the rapid development of mobile communication networks and smart phones, mobile communication technology has entered the stage of the fifth generation of communication technology (5G) from 4G, and 5G communication



technology has greatly improved the transmission speed, of which 5G has three characteristics, large bandwidth, low latency, and wide connection, in terms of speed, transmission volume and device coverage, are 10 times or even 100 times more than 100 times in the 4G era, and 2020 is also the year when global telecom operators deploy a large number of 5G mobile communication base stations to start commercial services. From the introduction of the evolution of mobile communication of ITRI, it can be seen that the application of 5G will continue to develop in the next decade.

Source: Ding Bangan \ Gartner \ Ericsson \ Industrial Research Institute

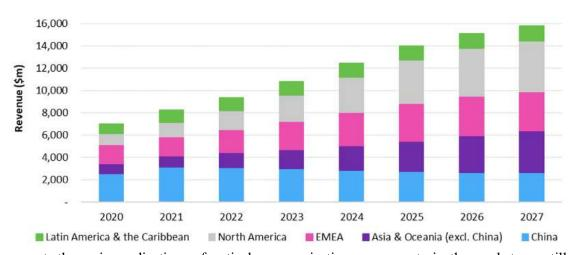
According to the industrial technology review of the Technology Division of the Ministry of Economic Affairs, 'the US-China science and technology war spreads from 5G to 6G, and the potential key technologies of next-generation communications will become a first-level war zone', such as millimeter wave (above 50 GHz), ultra-large-scale MIMO, high-precision network, artificial intelligence native, block chain wireless access network, ubiquitous computing (evolution of edge computing), etc., advanced countries in communication development will continue to promote the technology development and application of 5G as the basis for future 6G development. Another type of technology is the emerging technology that has received less attention in the past, such as terahertz, optical wireless communication, reconfigurable intelligent surface, electromagnetic wave orbital angular momentum, non-terrestrial network communication, tactile Internet, underwater wireless communication, etc., the development path and application scenarios of these emerging technologies are not clear, and it is necessary to continue to pay attention to the technological development direction of 6G in advanced communication development countries.

(C) Cloud computing and data centers

i. Cloud computing Cloud computing services include email, server computing, data storage, data transmission, application software and content and system services, etc., which attract the attention of the market because users do not need to invest a large amount of software and hardware equipment in the early stage. The three major cloud service providers in North America, Amazon, Google and Microsoft provide enterprises with data and computing needs in cloud servers, enterprises do not need to purchase their own data center servers, coupled with the popularity of mobile Internet devices, thus promoting the growth of cloud computing, and today's mobile devices have light, thin and easy-to-use human-machine interfaces, so cloud computing various mobile applications (Apps) will be more popular among users.to. Data Center Based on the development of smart cities, smart home appliances, video streaming, metaverse, mining, e-sports, blockchain and the wide application of mobile Internet access, various telecommunications companies and network communication companies around the world have successively invested in the construction of data centers to im-

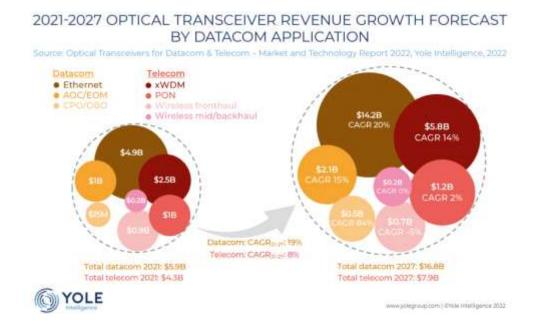
prove the storage, computing, security and other functions of big information. In particular, the capital expenditure of Amazon, Google and Microsoft, the three major cloud service providers in North America, continues to increase, which will drive server demand. According to the research agency Digitimes, global server shipments will continue to grow from 2021 to 2026, from 17,008 units in 2021 to 23,745 units in 2026, showing that data center traffic is increasing year by year, and the growth momentum of data center construction continues to build. In summary, with the development of network multimedia, digital network data circulation will grow rapidly year by year, so the construction and development of data centers will indirectly drive the growth of demand for optical transceiver modules and other related components.

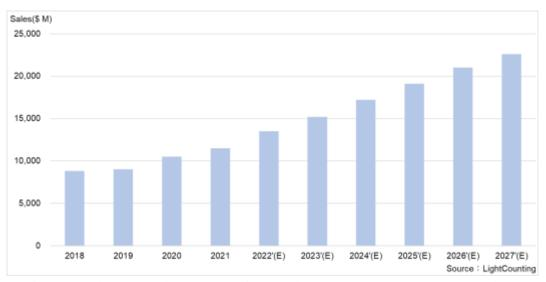
B. Future development of the industry Omdia's forecast reflects PON's support of convergence



At present, the main applications of optical communication components in the market are still FTTx, mobile communication and cloud computing and high-speed products in data centers. In terms of FTTx, its main development markets are mainly Asia, Europe and North America, of which the Asian market is dominated by Chinese mainland, South Korea and Japan, but since 2016, the market growth has slowed down, and Chinese mainland a considerable number of 10GPON OLT ends have been deployed in the past few years, and the demand for ONUs of either 10G EPON or XGS-PON has begun to increase. It is estimated that with the decline in the price of 10G modules in the next few years, 10GPON will grow year by year and replace the traditional low-speed PON market. Market research agency Omdia estimates that the compound annual growth rate of PON equipment sales from 2020 to 2027 will grow at a compound annual growth rate of 12.3%.

In terms of mobile communications, Omdia pointed out in the "2023 Global 5G Trend Observation Focus" report that although 5G started slowly, its influence will be more obvious in 2023 as related technologies gradually mature, cross-industry cooperation deepens, and emerging markets begin to introduce 5G. Omdia predicts that about 31% of global telecom operators will provide 5G services in 2022, and it is expected to rise to 59% by the end of 2023, showing strong growth momentum. In terms of cloud computing and data centers, with the development of network communication and digital multimedia, network data traffic has shown rapid growth year by year, and high-speed optical communication components, especially transmission 100Gbps/200Gbps/400Gbps, have become the main products of data centers. According to Yole market research data, the global revenue of optical fiber communication transceiver modules in data centers in 2021 will be 5.9 billion US dollars, while the telecom market application will be 4.3 billion US dollars, with a total output value of about 10.2 billion US dollars, and the total output value is estimated to reach 24.7 billion US dollars in 2027, as shown below.

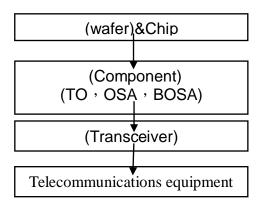




Lightcounting, a market research agency, estimates that the compound annual growth rate of optical communication industry sales from 2022 to 2027 will be 11%.

5.1.2.2 The correlation between the upstream, middle and downstream of the industry The optical communication system is to convert the electrical signal of the transmitting end into a light source with signal through the light-emitting module, and then couple the optical signal into the optical fiber network, and transmit it to the optical receiving module to convert the optical signal into an electrical signal and send it to the receiving user. As far as the optical communication industry is concerned, it can generally be divided into: raw materials (optical fiber, optical cable), components (photoelectric active components, photoelectric passive components) and optical communication equipment and other projects, the company focuses on gallium arsenide (GaAs), indium phosphide (InP) as raw materials for the development and production of optical communication active component components, including: chip (Chip) design and production, metal seat optical sub-module packaging (TO-CAN), sub-module packaging (Optical Sub (OSA), Bi-Direction Optical Subassembly; BOSA), and provide foundry services. The company's product sales and service positioning in the optical fiber communication supply chain mainly are: A. In addition to the sales of optical fiber communication optical active components (Chip, TO, OSA, BOSA, optical engine, etc.)

and active optical fiber cables, the company also provides ODM & OEM services. B. The company's customers are mainly designed and produced optical active component sub-modules (TOSA, BOSA, optical engine) and active optical fiber cables, optical fiber transceiver modules, and the company's products are also sold to communication equipment manufacturers through these customers.



5.1.2.3 Various development trends of products

As the global Internet of Things (IoT) continues to increase in demand for network bandwidth, it is only natural that network communication hardware is growing rapidly, especially in the United States, Asia, and some emerging markets. In the next few years, it is foreseeable that the continuous growth of cloud computing data centers, fiber-to-the-home and 5G wireless communication base stations will also benefit from the demand for optical communication components.

A. Cloud computing, 5G base station In recent years, under the active promotion of Google, Amazon, Microsoft, IBM, Apple, Facebook and other companies, the application of cloud computing has become a must for software and hardware manufacturers, so the demand for communication bandwidth has shown explosive growth. In addition, with the recent demand from companies such as Alibaba, Baidu and Tencent Chinese mainland, most of the computing will be performed through different cloud platforms. In response to these future bandwidth growth needs, the Company will focus on: (A) 10G/25Gbps LD, 20-70mW CW LD and PD development and mass production. (B) Development and assembly of key components in 100G - 400G bps DWDM transceiver module.

B. Fiber-to-the-home (FTTx) In recent years, the deployment of low-speed EPON has slowed down, and GPON, although there is still demand for related BOSA products with the issuance of bids, under the dual influence of policies to encourage the use of domestic products and sharp price declines, the supply chain ecology has changed greatly compared with the past. As for the market demand for 10G GEPON and XG-PON (asymmetric, downlink rate 10Gb/s, uplink rate 2.5Gb/S), XGS-PON (symmetrical, both 10Gb/s uplink and downlink), under the network architecture that can share the existing low-speed PON, a large number of COMBO PON OLT solutions have been adopted, and the demand for ONU has also increased significantly. The company focuses on high-speed 10G EPON, XGS-PON SALES AND RESEARCH AND DEVELOPMENT, AND FADES OUT OF THE LOW-SPEED PON MARKET.

5.1.2.4 Competition situation

In the past, combined with the research and development capabilities of III-V group light-emitting and receiving diode components in the United States, Taiwan's excellent module

production technology and efficient automated packaging and manufacturing technology, the company has achieved a leading position in the global optical fiber communication component market with the best product quality and the most competitive cost. However, since 2016 Chinese mainland manufacturers of optical communication components, regardless of the scale of production or the rapid improvement of component development and manufacturing capabilities, the company will actively operate the development, design and production of its own brand products. Meantime. The company also cooperates with strategic partners to produce highly competitive high-speed optical transceiver products. The analysis of the company's main industry competitors is as follows: (1) The receiving end-receiver diode is GCS, 13 and 29 companies of China Electronics Technology Group, Halo and other companies, while 10G/25G APD is based on Sifotonics, Halo, China Electronics Technology Group 44, Macom and other companies; (2) The main competitors of 10G/25G LD on the transmitter side are Xi'an Yuanjie, Wuhan Minxin, Macom, Melco, Broadcom and other companies.

5.1.3 Technology and R&D Status

5.1.3.1Technical level and research and development

Based on edge-emitting laser (DFB & FP) and photodetector (PIN & APD) dies, we develop various types of metal base optical submodules (TO), optical submodules (OSA & BOSA) and modules suitable for optical communications. In response to the demand for high-speed optical communication components required for cloud computing data centers and 5G wireless base station applications, the company has actively invested in the research and development and mass production of side-emitting laser DFB dies with a speed of more than 25Gbps since 2016, and has been affirmed and adopted by several major customers, and strives to gradually extend the main products to high-end products such as EML-DFB. In order to better respond to the rapidly changing needs of the market, the company's strategy in product technology development adopts short-term to meet customers' high-quality and competitively priced products, and long-term research and development of high-efficiency and diversified products as the main axis, and strengthens the improvement of internal technology and product research and development capabilities, increases industry-university cooperation with domestic and foreign customers and domestic academic research institutions, and aims to deepen more stable and competitive product technology. In terms of R&D personnel and organization, in addition to continuing to recruit senior R&D personnel, on-the-job training is also strengthened to strengthen their professional technology, project management and problem-solving capabilities.

5.1.3.2 Research and development personnel and their academic experience

2024/5/3

			202 17878
Education	Number of peo-	Average years of service	Average years of relevant work expe-
	ple	with the Company	rience accumulated in the past
PhD	2	2.4	11.2
Master	7	3.6	5.7
University	11	5.4	10.6
Specialized	0	0.0	0.0
Undergraduate	3	17.3	0.0
Total	23	6.1	7.8

5.1.2.3 R&D Expenses

 Unit: NT\$ thousands ; %

 Year
 2023

 Item
 2024/3/31

 Research and Development Expenses
 53,938
 11,795

 Operating Revenue
 2,956,487
 656,034

 R&D Expenses / Operating Revenue
 1.82%
 1.80%

5.1.2.4 The techniques and products developed in the most recent year as of printing date of the annual report

A. The techniques and products developed in the most recent year as of printing date of the annual report

Year	Category	Item
	Optical Communication Ac-	(1)10G/25G DFB LD
2022	tive Component Dice	
2023	Optical Communication Ac-	(2) 40~63 mW CW LD
	tive Device Die	
2024/5/2	Optical communication ac-	(1)100mW CW LD
2024/5/3	tive component die	(2)800G Optical Engine

B. Our R&D patent achievements and cooperation plans are as follows:

Certificate No.	Patent	Certificate	Туре
	r atent	Country	Туре
No. 183375	Light emitting diode with improved blocking cur-	Taiwan	Invention
	rent and liquid light structure	Taiwaii	mvention
No. M356319	Light transceivers	Taiwan	Utility model
No. I449958	Microlens manufacturing method	Taiwan	Invention
No. M395173	Assembly and inspection fixtures for optical transceivers	Taiwan	Utility model
No. M439807	Primary alignment base for optical diode arrays	Taiwan	Utility model
No. M452348	Vertically emitting light emitting element and light		Utility model
No. M459412	Optical connector package structure	Taiwan	Utility model
No. M484713	Interchangeable light emitting modules and optical transceivers with interchangeable light emitting modules	Taiwan	Utility model
No. M481421	Optical transmitter package structure	Taiwan	Utility model
No. M505128	Modified optical transmitter package structure	Taiwan	Utility model
No. I529438	Transceiver modules	Taiwan	Invention
No. I583086	Light emitter heat sink structures and light emitters containing them	Taiwan	Invention
No. M533751	Optical Receiver Package Structure	Taiwan	Utility model
No. M536366			Utility model
No. M541579			Utility model

Certificate No.	Patent	Certificate Country	Туре	
	coupling efficiency			
No. M538242	Double-ended drive type high frequency substrate structure and high frequency transmission structure containing it	Taiwan	Utility model	
No. M546046	Combination of semi-conductor and high thermal conductivity thermal substrate		Utility model	
No. M541642	Semiconductor and composite thermal substrate structure	Taiwan	Utility model	
No. M542857	Combination of semi-conductor and grooved thermal substrate	Taiwan	Utility model	
No. M540453	Soldering structure of flexible printed circuit board and rigid printed circuit board	Taiwan	Utility model	
No. M540290	Optical communication module with improved coupling efficiency	Taiwan	Utility model	
No. M537236	High efficiency temperature cycling equipment	Taiwan	Utility model	
No. M554243	Light emitter structure	Taiwan	Utility model	
No. I638496	DC-coupled optical communication module with extinction ratio compensation function and extinction ratio compensation method for high-speed optical communication module	Taiwan Invention		
No. M565873	Improved optical path structure for wavelength splitting multiplexer and demultiplexer	Taiwan	Utility model	
No. M565879	Flip-flop cooled chip and package structure containing it	Taiwan	Taiwan Utility model	
No. M565944	Heat dissipation structure for horizontal optical communication subassemblies	Taiwan Utility model		
No. M565803	Optical transceiver module unlocking mechanism	Taiwan	Utility model	
No. I645517	Photoreceptor electrode stacking structure for preventing the entry of moisture	Taiwan Invention		
No. I672820	Optical receiver and its preparation method	Taiwan	Invention	
No. M599400	Measurement coupled optical platform	Taiwan	Utility model	
No. I703784	Method for manufacturing semiconductor laser components with discontinuous ridge structure	Taiwan	Invention	
No. M612287	Adjustable material carrier	Taiwan	Utility model	
No. I737548	Method for making samples for observing failure areas in failure analysis	Taiwan	Invention	
No. M621501	Semiconductor wafer stripping equipment	Taiwan	Utility model	
No. I756718	Composite Connector for Optical Power Detector	Taiwan	Invention	
No. I777590	Semiconductor Structure of Optical Diode and its Fabrication Method	otical Diode and its Taiwan Invention		
No. I763141	Directly modulated laser diode with GSG coplanar electrode and its manufacturing method	Taiwan Invention		
No. I757808	Light emitter with multi-channel heat dissination		Invention	
Patent No: 6680963	VERTICAL-CAVITY SURFACE EMITTING	USA	Invention	

Certificate No.	Patent	Certificate Country	Type
	LASER; UTILIZING A REVERSED BIASED DIODE FOR INPRONED CURRENT CON- FINEMENT	, and the second	
Patent No: 6553053	VERTICAL-CAVITY SURFACE EMITTING LASER; HAVING IMPROVED LIGHT OUTPUT FUNCTION	USA	Invention
Patent No: 8721194	Optical Transceiver Module	USA	Invention
Patent No: 9129883	Optical Transceiver Package Structure	USA	Invention
Patent No: 9400359	Modified Light Emitter Package Structure	USA	Invention
Patent No: 9419717	Optical transceivers with interchangeable light emitting modules and light emitting modules equipped with interchangeable light emitting modules	USA	Invention
Patent No: 9568695	Optical connector package structure	USA	Invention
Patent No: 9854674	Soldering structure of flexible printed circuit board and rigid printed circuit board	USA	Invention
Patent No: 9847307	Double-ended driven high-frequency substrate structures and high-frequency transmission struc- tures incorporating them	USA	Invention
Patent No: 9991674	Light emitter heat dissipation structure and included light emitter	USA	Invention
Patent No: 10283652	Photoreceptor electrode stacking structure to prevent moisture ingress	USA	Invention
Patent No: 10656355	Heat dissipation structure of horizontal optical USA communication subassembly		Invention
Patent No: 11374382	Method for increasing the bandwidth of an electro- absorption light modulator and its component structure and process	USA	Invention
Patent No: 11428874	Composite connector for optical power detector	USA	Invention
No. 2682183	Optical Transceiver Module	China	Utility model
No. 3513949	Optical connector package structure	China	Utility model
No. 3753308	Optical transmitter package structure	China	Utility model
No. 3807125	Interchangeable light emitting modules and transceivers with interchangeable light emitting modules	China	Utility model
No. 4445706	Modified optical transmitter package structure Chin		Utility model
No. 6021195	Light emitter heat sink structures and light emitters incorporating them	China	Utility model
No. 6191639	Bi-directional transceivers	China	Utility model
No. 6232428	Soldering structure of flexible printed circuit board and rigid printed circuit board	China	Utility model
No. 6235227	Double-ended drive type high frequency substrate structure and high frequency transmission structure containing it	China	Utility model

Certificate No.	Patent	Certificate Country	Туре
No. 6727815	Optical communication module with improved coupling efficiency	China	Utility model
No. 6671691	Semiconductor Heat Dissipation Structure	China	Utility model
No. 6671692	Composite thermal substrate structure	China	Utility model
No. 6664992	Optical communication module with improved coupling efficiency	China	Utility model
No. 7942607	Improved optical path structure for wavelength splitting multiplexer and demultiplexer	China	Utility model
No. 7825170	Optical transceiver module unlocking mechanism	China	Utility model
No. 7410322	Light emitter structure	China	Utility model
No. 8315960	Heat dissipation structure for horizontal optical communication subassemblies	China	Utility model
No. 6872134	Combined structure of semiconductor and high thermal conductivity thermal substrate	China	Utility model
No. 4347816	Inverted cooled wafer and package structure containing it	China	Invention
No. 12176049	Measurement coupling optical platform	China	Utility model
No. 13914704	Adjustable material carriers	China	Utility model
Patent No 10-1624404	Interchangeable light emitting modules and optical transceivers for light emitting modules with interchangeable light emitting modules	Korea	Utility model
Patent No: 3193150	Optical transceiver with interchangeable light emit-		Utility model
Patent No: 2919050	Light transceivers for light emitting modules with		Invention

5.1.4 Long-term and short-term business development plan

5.1.4.1 Short-term development plan

A. Marketing strategy With the widespread use of network products, the vigorous development of optical communication infrastructure has been driven, especially the deployment of data centers, base stations and FTTx. Among them, the United States is the main promoter of ultra-large data centers, and also accounts for nearly half of the ultra-large data centers, while Chinese mainland is the largest FTTx and 4G/5G base station users, and in the future, other governments will also rapidly expand the infrastructure and application of communication networks, and optical fiber communication is an indispensable part of it. The architecture of the data center is mainly based on 850nm 10Gbps multimode module (10G SR), 1310nm 10Gbps singlemode module (10G LR & LR-LITE), 850nm 40Gbps parallel optical multimode module (4x10G SR-4), 40Gbps CWDM singlemode module (4x10G LR-4) and AOC according to different <a href="https://doi.org/10.1006/10.

ments in cloud computing data centers (100G-400Gbps). The company will continue to cultivate the high-speed FTTH market with high-quality customers who have been operating for many years to provide high-quality products and services. In response to the 25 Gbps products required for 5G base stations in 2020, the company has completed the mass production of laser dies and related packaging, and has been certified and adopted by international manufacturers, in addition to Chinese mainland, it also actively develops customized photodetection diodes and related packaging products with mainstream optoelectronic customers in the United States.

B. Production and procurement strategy

Based on the rapid growth of demand for communication network services, optical communication infrastructure in various countries is also actively being deployed. Therefore, the demand for optical communication components will also increase in the future, which will lead to an increase in market supply and downward selling price pressure due to competition. The company will take a positive attitude to manage the stability of key raw material supply, the control of material quality, the strengthening of material bargaining power and the improvement of production efficiency. The company's short-term procurement strategy is based on customers' existing orders, selling prices and effective control of internal inventory to form a reliable and stable partnership with chips, IC suppliers, capacitor suppliers, TO metal material suppliers, PCB rigid boards, flexible boards and metal parts suppliers. In addition, the company's production and manufacturing strategy is to meet the needs of existing customers and delivery as the goal, with high yield, high efficiency and high-quality production methods as the principle, if the production capacity is insufficient, it will give priority to high-quality outsourcing partners to cooperate with joint customer needs.

C. R&D strategy

The company's short-term product development strategy will focus on: (A) Develop high-speed optical communication laser components and high-speed optical receiving components with strategic partners. (B) Design high-speed optical sub module components with its own laser and receiving components to provide customers with high-performance, high-quality products with competitive price and stable supply. (C) Continue to develop various competitive laser diode products with special applications.

D. Operational and financial planning strategy

- (A) Strengthen production engineering technology and improve existing production processes, introduce MES and automation, improve yield and efficiency, and ensure quality.
- (B) Regularly review inventory control and raw material price tracking on a monthly basis to control costs.
- (C) To review the details of accounts receivable and payable on a monthly basis to strengthen financial management.
- (D) Effectively plan the source and use of bank funds and risk control against exchange rate changes.

5.1.4.2. Long-term development plan

A. Marketing Strategy

For high-speed 10Gbps GEPON and XGS-PON, 5G base station fronthaul, midhaul applications, and related high-speed optical communication dies, sub-module optical communication modules in data centers (Intra Data Center) and Inter Data Center (Inter Data Center) high-speed transmission and other independent development and OEM/ODM/JDM products. The company's long-term marketing strategy is: (a) On the customer side, seek and actively operate high-quality strategic partner customers, and jointly serve end customers with com-

petitive high-speed products. (B) Insight into the future market trend, early research and development of high-performance laser, light detector die and optical sub-module, so as to effectively achieve the customer's design (design-win). (C) Provide high-quality, high-efficiency and low-cost optical module foundry services for strategic partners.

B. Production and Sourcing Strategy

The company expects that the demand for optical communication components will increase with the application in the future, but at the same time, competitors will inevitably increase, and the supply, timeliness, and price of key raw materials will be a major factor affecting the competitiveness of products. The company's response policy: (A) In terms of manufacturing and production, we will purchase additional high-performance production tools and testing equipment to produce high-quality and high-performance products. (b) In terms of procurement strategy, we will stabilize the supply of goods through effective internal management and actively form strategic partnerships with high-quality supply chain manufacturers, and from time to time evaluate the combination of new raw materials with the company's products to develop more competitive product opportunities.

C. R& D Strategy

The company's long-term product development strategy will focus on: (A) Working with strategic partners to develop higher performance optical communication components and packaging technologies to meet future market needs. (B) Seek technical cooperation with domestic and foreign research institutions to jointly develop new products and upgrade their own product technology.

5.2 Market Outlook and Production and Sales Overview

5.2.1 Market Analysis:

5.2.1.1 Sales regions of main products Unit: NT\$ thousands

Sale Region		202	2022 2023		2022		23
Sale	Region	Amount	%	Amount	%		
T	aiwan	107,154	8.13	139,243	4.71		
	Chinese mainland	234,535	17.79	110,459	3.74		
Export	North America	948,901	71.96	2,681,905	90.71		
	other	27,956	2.12	24,880	0.84		
	Total	1,318,546	100.00	2,956,487	100.00		

Source: The 2022&2023 financial report of the visa shall be verified by the accountant.

5.2.1.2 Market Share

The company's main products are optical communication active components and modules, wafers and others, and the revenue proportion of various products in the 2022 of the Republic of China was 92.50% \ 4.58% and 2.92% respectively.

According to Light Counting, the annual output value of the global optical communication industry in 2023 is estimated to be about 100 billion US dollars, and the sales value of the company's optical communication component products is about 95million US dollars, accounting for about 0.95% of the total market value.

5.2.1.3 The demand & supply and the potential growth of the market in the future

Although the global economy and trade are still disturbed by uncertainties such as inflation, interest rate hikes, the Russia-Ukraine war, and the US-China technology war, which have caused large enterprises to tighten capital expenditure, according to the "Ericsson Action"

Trends Report" released by telecommunications equipment manufacturer Ericsson on December 20, global mobile Internet data traffic has increased by 38% from the third quarter of 2021 to the third quarter of this year, doubling in the past two years, and is expected to quadruple by 2028. This may indirectly drive revenue growth for the Company's products used in cloud computing and data centers.

5.2.1.4 Niche for competition

The company will actively use its vertical integration capabilities to develop high-speed products and expand its foundry business, and continuously improve through lean management to obtain comprehensive customer satisfaction, thereby deepening customer relationships, improving its ability to develop components and new packaging technologies. The company's 10/25 Gbps high-speed optical communication components have entered the qualified supplier of first-line optical communication equipment manufacturers in Asia; 100G and 400G optical communication components have become the mainstream architecture of data centers.

5.2.1.5 The advantage, disadvantage and the responding measure for future development

A. Favorable factors:

- (A) Grow in tandem with strategic partner customers In addition to maintaining the growth of existing products, the company also cooperates with customers in the United States, China and Japan to develop optical communication components such as components, optical sub-modules and optical transceiver modules, and some products have passed the verification of first- and second-tier equipment manufacturers and continue to be supplied.
- (B) Continuous innovation of R&D capabilities and product technologies The Company has gradually improved its ability and technology in self-developed high-speed components through cooperation with strategic partners and self-training of talents. In the future, based on the existing professional technology, we will be able to continue to innovate in product technology research and development.
- (C) Mass production capacity and product quality In recent years, the company has optimized the process of product development and mass production through lean management and improving the degree of mass production automation, and has achieved the goal of reducing manufacturing costs, meeting customer quality requirements and shortening delivery time.

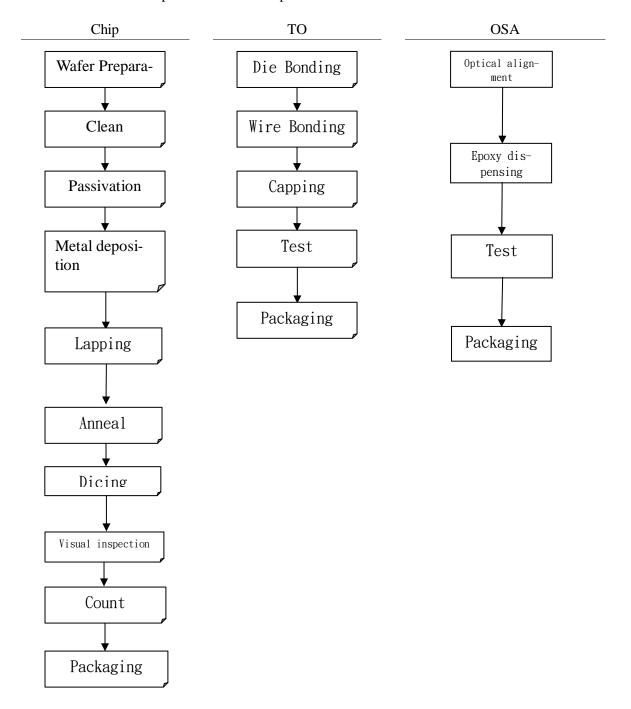
B. Adverse factors and countermeasures:

- (A) Adverse factors In recent years, major European and American manufacturers have rapidly introduced new generation products into the market through vertical integration and expansion, accelerated the development time of high-end products, and began to adopt price reduction strategies to seize market share during the market growth period, so that the life cycle of each generation of products has gradually become shorter. However, China's optical communication competitors adopt low-price strategies in low-end products, resulting in fierce market competition and inability to profit.
- (B) Response measures:
- i. Strengthen the ability and pace of research and development of high-end products, and create product uniqueness and quality.
- ii. Continuously improve the manufacturing cost structure of products.
- iii. Work closely with first-line optical communication industry customers to develop products.
- iv. Continuously strengthen the standardization and simplification of product design to reduce material and production costs.

- v. Strengthen the automation of production equipment and information IT to increase production efficiency and improve product quality.
- 5.2.2 Major application of the products and the applicable wavelength band:

5.2.2.1 Major application

Product Type	Major application
FP & DFB Laser Chip & OSA	Fiber optic communication optical transceiver module for Datacom, Telecom
VCSEL OSA	Fiber optic communication optical transceiver module for Datacom
Photodetector&OSA	Fiber optic communication optical transceiver module for Datacom, Telecom &Security Monitoring
OEM	Datacom · Telecom · LTE Base Station · Cloud Computing · Security Monitoring



5.2.3 Raw Materials and Suppliers

Raw Materials	Suppliers	Condition of supply
TOSA	LV221309	Good Stability
PCB	LV221085	Good Stability
CHIP	LV221076	Good Stability
HOUSING	LV220129 \ LV220704	Good Stability
FPC	LV221208	Good Stability
Base	LV220704	Good Stability

5.2.4 Major Suppliers/Customers Accounting for above 10% (inclusive) of Purchases / Sales in the most recent 2 years :

5.2.4.1 Major Suppliers

Units: NT\$ thousand

Year	2021			2022				2023 Q1 (Note1)				
Item	Name	Amount	AS % of	Rela-	Name	Amount	AS %	Rela-	Name	Amount	AS %	Rela-
			Total	tion			of Total	tion			of Total	tion
			Purchase	with			Pur-	with			Pur-	with
				issuer			chase	issuer			chase	issuer
1	LV221309	1,184,511	67.50	None	LV221309	1,188,515	59.63	None	LV221309	302,470	72.06	None
2	LV221085	161,960	9.23	None	LV221085	272,589	13.68	None	LV221076	40,094	9.55	None
3	LV221076	78,550	4.48	None	LV221076	210,353	10.55	None	LV221085	20,208	4.81	None
	Others	329,800	18.79		Others	321,606	16.14		Others	56,982	13.58	
	Total Net	1,754,821	100.00		Total Net	1,993,063	100.00		Total Net	419,754	100.00	

Note1: Financial information verified by accountants.

Reason for change:

Purchasing material demand is affected by changes in orders from major customers

5.2.4.2 Major Customers

Units: NT\$ thousand

Year	2022			2023			2024 Q1 (Note1)					
Item	Name	Amount	As % of Total Net Reve- nue	Rela- la- tion with issu- er	Name	Amount	As % of Total Net Revenue	Rela la- tion with is- suer	Name	Amount	As % of Total Net Revenue	Rela- tion with issuer

1	LC01082	941,848	71.43	Non	LC01082	2,665,959	90.17	Non	LC01082	589,810	89.91	None
				e				е				
2	LC01055	162,682	12.34	Non	-	-	-	-	-	-	-	-
				e								
	Others	214,016	16.23		Others	290,528	9.83		Others	66,224	10.09	
	Total Net	1,318,546	100.00		Total Net	2,956,487	100.00		Total Net	656,034	100.00	
	Revenue				Revenue				Revenue			

Note 1: Financial information verified by accountants.

Reason for change:

It is mainly due to changes in market demand for terminal products.

5.2.5 Production in the most recent 2 years

Unit: NT\$ thousands; K-pcs

						p • 5	
Year Capacity/Output		2022		2023			
	Capacity	Capacity	Capacity	Capacity	Capacity	Capacity	
Products							
Component & Transceiver	88,240	1,417	1,210,872	88,240	943	2,714,630	
Chip	144,000	6,402	169,904	144,000	4,309	43,507	
Others	0	0	0	0	0	0	
Total	232,240	7,819	1,380,776	232,240	5,252	2,758,137	

5.2.6 Table of sales value in the most recent 2 years

Unit: NT\$ thousands; K-pcs

Year		20	22		2023			
Shipment	Domes	tic sales	Ех	aport	Dome	stic sales	Ex	xport
Net sales Products	Shipment	Net sales	Shipment	Net sales	Shipment	Net sales	Shipment	Net sales
Component & Transceiver	267	25,119	1,162	1,099,310	225	21,184	834	2,713,481
Chip	1,663	78,768	3,507	44,530	2,460	117,667	1,042	17,869
Others	167	3,267	17	67,552	0	392	248	85,894
Total	2,097	107,154	4,686	1,211,392	2,685	139,243	2,124	2,817,244

5.3 Human resources in the last two years

	Year	2022	2023	2024/5/3	
Number of	Direct Staff	231	256	248	
Employees	Indirect Staff	171	181	174	
	Total	402	437	422	
Average Age	;	40.5	40.5	40.5	
Average Year of Service		6.62	6.62	6.62	
	Ph.D.	0.8%	0.69%	0.71%	
	Masters	9.2%	7.55%	7.82%	
Education Ratio (%)	Bachelor's Degree	43.8%	54%	53.55%	
Katio (%)	Senior High School	38.9%	31.35%	31.28%	
	Under Senior High School	7.3%	6.41%	6.64%	

5.4 Environmental Protection Expenditure

5.4.1 For those who are required by law to apply for a pollution facility installation permit or a pollution discharge permit, or to pay pollution prevention and control fees, or to establish a special unit for environmental protection, the application, payment or establishment of the situation is explained. :

The Company has legally obtained permits for the installation of stationary pollution sources, operation permits, water pollution prevention and control permits, and permits for the discharge of industrial parks (to be controlled), and has obtained approval documents for the business waste cleanup plan and toxic chemical substances, paid soil and groundwater pollution remediation fees and water pollution fees for industrial parks in accordance with the law, and set up a dedicated staff for the prevention of Class A air pollution.

5.4.2 List the company's investment in the main equipment for the prevention and control of environmental pollution, its use and possible benefits:

2024/5/3; Unit: NT\$ thousands

Name of equip-		Date of	Acquisition	Non- depre-	Application andpotential benefit
ment	Set	acquisition	Cost	ciation	
				amount	
Wet scrubber	2	2023/1	8,202	0	Treatment of waste gas from manu- facturing procedure
Sewage system	1	2023/1	2,069	0	Treatment of wastewater from manufacturing procedure

5.4.3 A description of the Company's efforts to improve environmental pollution in the most recent year and as of the date of the annual report, and, in the event of a pollution dispute, a description of how it was handled:

The Company has not had any pollution disputes in the most recent year and up to the date of the

annual report.

- 5.4.4 The Company shall state the losses suffered from environmental pollution in the most recent year and as of the date of publication of the annual report (including compensation and environmental protection audit results for violations of environmental protection laws and regulations, and shall state the date of the penalty, the penalty number, the provision of the violation, the content of the violation, and the content of the penalty) and shall disclose the estimated amount of current and future losses and measures to be taken, and if it is impossible to make a reasonable estimate, shall state the fact that it is impossible to make a reasonable estimate. If the Company is unable to make a reasonable estimate; the Company has no loss due to pollution in the latest year and as of the printing date of the annual report.
- 5.4.5 Description of the current pollution situation and the impact of its improvement on the Company's earnings, competitive position and capital expenditure, as well as the estimated significant environmental capital expenditure in the next two years:
 The Company has no pollution situation in the last two years and as of the printing date of the

5.5 Labor-Management Relationship

annual report.

- 5.5.1 List the Company's employee welfare measures, training, training and retirement systems and their implementation, as well as the agreements between employers and employees and measures to protect the rights and interests of employees.
 - 5.5.1.1 Employee welfare measures: The Company's welfare measures are divided into those provided by the Company and those provided by the Employee Welfare Committee. (1) The company provides welfare measures: including annual gifts, group insurance, employee health checkups, medical staff set up in the factory, travel safety insurance, tail-gate dinner, and subsidies for employees to further their degrees and professional licenses.
 - A. New Year's gift: Half a month's salary is given to each of Dragon Boat Festival and Mid-Autumn Festival every year.
 - B. Group Insurance: In 2023, there were 59 claims for group insurance medical benefits, with the total amount of claims approximately NT\$1 million.
 - C. Travel insurance: The company adds travel insurance for each employee to ensure the protection of employees during business trips.
 - D. Degree and Professional License Subsidy: In order to encourage our employees to continue their self-education, the company has established a degree and professional license incentive program to enhance the quality and ability of our employees. 2022 there were 9 times of degree and professional license subsidies for employees, and the total cost was about NT\$40,000.
 - (2) On March 1, 2010, the Employee Welfare Committee was officially established to utilize the welfare benefits based on the three principles of fairness, affordability and universality, and the benefits are managed by the employees themselves and related activities are held from time to time:
 - A. Gift and Allowance: We provide various subsidies such as marriage, childbirth, funeral subsidy, birthday, May Day Labor Day gift, and Mid-Autumn Festival gift.
 - B.. Encourage employees to devote themselves to club activities after work, and provide funding subsidies through the club subsidy mechanism to arrange and plan club activities every month; at present, there are two types of clubs, such as Mountain Walking Club and Love Club.
 - C.. Perfect insurance system: In addition to the company's group insurance, FSC also insures group term life insurance.

- (3) On-site health services: The company has set up medical personnel in accordance with the law to provide individualized health care for employees, and has established and implemented a health classification management system to gate-keep the health of employees.
- A. Entry physical examination: New employees and transferred workers are required by law to undergo physical examination for the company's job selection and job assignment.
- B. Regular health checkups: Health checkups are conducted every two years to avoid wasting health insurance resources and to prevent health hazards and potential disease causing factors through health checkup results.
- C. Health checkups for special hazards are conducted for the characteristics of the operating environment, and are provided by the second level of management and health guidance by medical personnel; the company has no third level of management or above.
- D. Regular monthly on-site occupational medicine physician services, through employee medical examination reports from the intervention of a single risk factor to start health management tracking program, such as: three high disease prevention, cardiovascular disease risk assessment, stress management and stress relief, cancer screening, workplace tobacco prevention.
- E. Provide a cafeteria, breastfeeding-friendly environment, showers and fitness equipment in the factory.

5.5.1.2 Employee Education and Training

The Company provides diversified training courses and on-the-job education, including new employee training, on-the-job training courses, professional courses and various job-related expatriate training courses to train employees.

Number of training hours in 2023.

Туре	Courses	Courses Number of course Tot		Number of employees
	New Employee Training	44	1,997	103
Internal Training	General Studies	9	916	765
Truming	Professionals	6	742	246
External Training	Professionals	22	425	22
	Total	81	4,080	1,136

5.5.1.3 Retirement System

In accordance with labor-related laws and regulations, the company regularly allocates employee pensions, and the remaining system and the new system are explained as follows:

- (1) Old system: Before July 1, 2005, the company implemented the labor retirement reserve in accordance with the provisions of the Labor Standards Law, and deposited the labor retirement reserve every month, which was stored in a special account in a bank in Taiwan, and has been fully allocated to meet the needs of retirement under the old system.
- (2) New system: Since July 1, 2005, the new labor retirement system has been implemented, and the company's employees have chosen the new system, according to the provisions of the labor pension regulations, the company has allocated 6% of the monthly salary of workers to the labor pension account every month (the actual allocation of the new pension in 2022 is about NT\$11.27 million) to ensure the security of the life of colleagues after retirement.
- (3) Actual retirements in 2022: 1.

5.5.1.4 Agreements between labor and management:

The company's regulations are in accordance with the Labor Standards Act, and so far there is no need to coordinate due to labor disputes; In 111, labor-management meetings were actually held every quarter to establish labor-management consultation and communication channels.

2023 Meeting	Date	Agenda	Announce- ment Day
Q1	2023/03/15	 Replacement of Labor and Management Representatives: Reappointment of management representatives and election of labor representatives. Adjustments to Flexible Working Hours. 	2023/03/17
Q2	2023/06/6	Reappointment of Labor and Management Representatives, including reappointment of management representatives. Revision of Work Regulations.	2023/06/16
Q3	2023/8/15	1. Annually obtaining employee consent to implement bi- weekly variable working hours and extended working hours in accordance with the law.	2023/08/23
Q4	2023/10/13	 Reassignment of labor and management representatives, including the reassignment of management representatives. Adjustment of the 2024 calendar and consecutive holidays. Revision of employee work regulations. Change in labor representatives. Reaffirmation of employee regular holidays and rest days. 	2023/10/20
		3. Amendments to the content of employee rewards and penalties.	

5.5.1.5 Measures to protect the rights and interests of employees:

- (1) The company has established a sound document management system and internal announcement platform, and various management measures clearly define the rights and obligations of employees.
- (2) In 2021, an online employee complaint channel was added to strengthen the channel for advocating the response of various opinions, and 1 suggestions were received through the employee complaint channel in2023, both of which were successfully handled and closed.
- 5.5.2 In the latest year and as of the date of publication of the annual report, the losses suffered by the company due to labor disputes, and disclose the estimated amount and countermeasures that may occur in the current and future, if it cannot be reasonably estimated, it should explain the facts that cannot be reasonably estimated:

In addition to complying with the Labor Standards Law, the company attaches importance to employee welfare, provides a good working environment and emphasizes two-way communication among employees, promotes harmonious labor-management relations, and strives to combine the company's future vision with the development goals of colleagues to avoid major labor disputes or

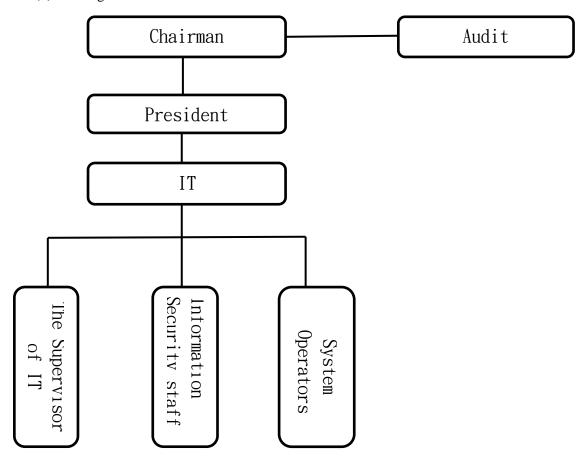
losses. The Company has not suffered any major labor disputes in the latest year and as of the date of publication of the annual report.

5.6 Cyber Security Management

- 5.6.1 Clarify the security risk management framework, information security policy, specific management plan and resources invested in information security management:
 - 5.6.1.1Description of the information security risk management framework

The authority and responsibility unit of the company's information security is the information department, which has a second information supervisor and several professional information personnel, which is responsible for formulating internal information security policies, planning and implementing information security operations and information security policies

(1) The organization chart is as follows:



5.6.1.2 Information security policy

- (1) Protect the company's information software and hardware equipment and intellectual property.
- (2) Avoid leakage of the company's operating information and job secrets.
- (3) Respect intellectual property rights and avoid the possibility of the company and colleagues violating the law.
- (4) Improve the stable and safe information operation environment to improve the overall work efficiency.

5.6.1.3 Specific information security proposal

Information Control	Control Description
Program and data access control	How to control the new and old versions of programs by programmers and developers.
Data output/input control	Data input and output systems to verify and avoid data input errors.
Data processing controls	How to update and save the operation manuals and electronic files.
Room equipment security control	Information room internal and external environment, equipment and physical security control and other related norms.
File backup operation control	Files and production related to the important system backup methods and time and other related norms.
Data Retention Control	According to legal regulations to be retained and the company's important research results in the preservation of data and other relevant norms.
System Recovery Control	Disaster occurs when the response and avoid the expansion of losses and other related norms.
Network Security Control	The company's network intranet and the company's external network in the use of how to protect and other related norms.
Operation-related system usage control	Specify the restrictions on the use of information services used within the company and other relevant norms.

5.6.1.4 The main measures and implementation of information security risk management

ltem	Execution Points
Access Control	• data exchange control.
	Data leakage control.
	 Operation trajectory record.
Anti-virus updates	 Anti-virus and anti-hack protection measures.
	 regularly update the anti-virus software virus code to reduce the
	risk of poisoning.
	 Anti-virus software version updates.
Firewall Protection	 The firewall sets the connection rules, and by default only opens
	the basic network and mail connection.
	 Application service control, restricted access.
	 Monthly monitoring and analysis of firewall protection data.
	 Update firewall firmware.

5.6.2 For the most recent year and up to the date of printing of the annual report, the Company should state the following facts if it is unable to reasonably estimate the loss, possible impact and response measures suffered as a result of a major information security incident:

For the most recent year and as of the date of the annual report, the Company is not aware of any information security incidents that have had or could have a material adverse effect on the Company's business or operations.

5.7 Major Contract

As of the printing date of the annual report, the Company has no significant contracts other than general commercial transactions that are still in effect and have expired in recent years, such as supply and sales contracts, technical cooperation contracts, engineering contracts, long-term loan contracts and other contracts of significance to shareholders' equity. In addition, the Company's "long-term loans" are disclosed in the financial statements on pages 190 and 276 of this annual report.

VI. Financial Information

6.1 Financial Summary for Five-Year

6.1.1 Simplified Balance Sheet and Condensed Statement of Income Simplified balance sheet

Unit: NT\$ thousands

(Not	te2) Year	Financ	ial Summary	for The Last	Five Years (N	Note1)	2024/3/31
Item		2019	2020	2021	2022	2023	(Note1)
Current assets	S	1,048,162	766,759	804,871	1,237,028	2,726,882	2,712,954
Property, Plan Equipment		1,179,633	1,021,021	824,585	706,069	654,255	635,343
Intangible ass	sets	1,279	513	520	618	874	942
Other assets		106,061	382,198	319,002	128,837	138,066	70,185
Total assets		2,335,135	2,170,491	1,948,978	2,072,552	3,520,077	3,419,424
Current lia-	Before distribution	1,033,170	459,849	292,477	435,534	484,091	548,918
bilities	After dis- tribution	1,033,170	459,849	292,477	443,383	685,493 (Note2)	1
Non-current l	iabilities	1,047	320,283	320,000	220,000	0	0
Total liabili-	Before dis- tribution	1,034,217	780,132	612,477	655,534	484,091	548,918
ties	After dis- tribution	1,034,217	780,132	612,477	663,383	685,493 註 2	1
Equity attribushareholders		1,300,918	1,390,359	1,336,501	1,417,018	3,035,986	2,870,506
Capital stock							
Capital surplu	IS	1,202,263	1,201,243	1,325,115	1,323,578	1,408,398	1,408,398
Retained	Before dis- tribution	350,154	85,809	128,386	4,146	1,099,148	1,099,148
earnings	After dis- tribution	(206,428)	(87,453)	(285,203)	109,427	543,038	445,714
Other equity:	interest	(206,428)	(87,453)	(285,203)	101,578	341,637 (Note2)	-
Treasury stoc	k	(45,071)	190,760	168,203	(20,133)	(14,598)	(82,754)
Non-controlli	ng interest	0	0	0	0	0	0
Total equity	Before distribution	1,300,918	1,390,359	1,336,501	1,417,018		
Total equity	After dis- tribution	1,300,918	1,390,359	1,336,501	1,409,169	2,834,585(N ote2)	(Note2)

Note1: Financial information of each year has been certified by CPAs.

Note2: The 2023 earning distribution proposal has not yet been resolved by the ordinary meeting of shareholders.

Simplified Condensed Statement of Income

Unit: NT\$ thousands

Year	Financ	ial Summary	for The Last	Five Years (Note1)	2024/3/31
Item	2019	2020	2021	2022	2023	(Notel)
Operating revenue	1,190,446	1,166,849	866,016	1,318,546	2,956,487	656,034
Gross profit	37,738	46,884	(17,383)	396,786	573,750	118,692
Income from operations	(224,548)	(168,581)	(205,612)	273,509	442,970	82,323
Non-operating income	16,858	80,391	(79,352)	(2,714)	(582)	21,754
Non-operating expenses	(207,690)	(88,190)	(284,964)	270,795	442,388	104,077
Income before tax	(207,690)	(88,190)	(284,964)	270,795	442,388	104,077
Loss of discontinued department		0		0	0	0
Profit	0	0	0	0	0	0
Other Comprehensive Income, after Tax	(207,690)	(88,190)	(284,964)	270,795	442,388	104,077
Comprehensive Income	(2,008)	217,392	(36,057)	(189,804)	4,561	(68,156)
Profit, Attributable to Owners of Parent	(695,017)	(207,690)	(88,190)	(284,964)	270,795	40,162
Profit, Attributable to Non-controlling Interests	(209,698)	129,202	(321,021)	80,991	446,949	35,921
Comprehensive Income, Attributable to Owners of Parent	(207,690)	(88,190)	(284,964)	270,795	442,388	104,077
Comprehensive In come, Attributable to Non-controlling Interests	0	0	0	0	0	0
Earnings Per Share (expressed in dollars)	0	0	0	0	0	0

Note 1: Financial information of each year has been certified by CPAs.

Simplified Parent-Company-Only Balance Sheet

Unit: NT\$ thousands

Year Financial Summary for The Last Five Years (Note1)							11 \$ tilousalius
Item			Ť		`		2024/3/31
100111		2019	2020	2021	2022	2023	(Note1)
Current asse	ets	1,048,162	766,759	804,871	1,237,028	2,726,882	
Property, Pl	ant and	1,179,633	1,021,021	824,585	706,069	654,255	
Equipment							
Intangible a	ssets	1,279	513	520	618	874	
Other assets	S	106,061	382,198	319,002	128,837	138,066	
Total assets		2,335,135	2,170,491	1,948,978	2,072,552	3,520,077	
	Before dis-	1,033,170	459,849	292,477	435,534	484,091	
Current	tribution						
liabilities	After distri-	1,033,170	459,849	292,477	443,383	685,492	
	bution					註2	
Non-current	t liabilities	1,047	320,283	320,000	220,000	0	
	Before dis-	1,034,217	780,132	612,477	655,534	484,091	
Total liabil-	tribution						
ities	After distri-	1,034,217	780,132	612,477	663,383	685,492	
	bution					註2	NA
	y Attributable	1,300,918	1,390,359	1,336,501	1,417,018	3,035,986	1471
to Owners o							
Capital stoc		1,202,263	1,201,243	1,325,115	1,323,578	1,408,398	
Capital surp		350,154	85,809	128,386	4,146	1,099,148	
	Before dis-	(206,428)	(87,453)	(285,203)	109,427	543,038	
Retained	tribution						
earnings	After distri-	(206,428)	(87,453)	(285,203)	101,578	341,637	
	bution					註 2	
Other equity		(45,071)	190,760	168,203	(20,133)	(14,598)	
Treasury sto		0	0	0	0	0	
Non-control	lling interest	0	0	0	0	0	
	Before dis-	1,300,918	1,390,359	1,336,501	1,417,018	3,035,986	
Total equity	tribution	1,500,710	1,570,557	1,550,501	1,117,010	3,033,700	
Total equity	After distri-	1,300,918	1,390,359	1,336,501	1,409,169	2,834,585	
	bution	1,000,010	=,0,0,00	-,000,001	1,.07,107	= ,00 .,000	

Note1: Financial information of each year has been certified by CPAs.

Note2: The 2023 earning distribution proposal has not yet been resolved by the ordinary meeting of shareholders.

Simplified Parent-Company-Only Income of Statements

Unit: NT\$ thousands

	ı				OIIIt. 1	1 \$ tilousailus
Year Item	Financ	ial Summary	for The Last	Five Years (N	ote1)	2024/3/31 (Notel)
	2019	2020	2021	2022	2023	
Operating revenue	1,190,446	1,166,849	866,016	1,318,546	2,956,487	
Gross profit	37,738	46,884	(17,383)	396,786	573,750	
Income from operations	(224,548)	(168,581)	(205,612)	273,509	442,970	
Non-operating income	16,858	80,391	(79,352)	(2,714)	(582)	
Non-operating expenses	(207,690)	(88,190)	(284,964)	270,795	442,388	
Income before tax	(207,690)	(88,190)	(284,964)	270,795	442,388	
Loss of discontinued department	0	0	0	0	0	
Profit	(207,690)	(88,190)	(284,964)	270,795	442,388	
Other Comprehensive Income, after Tax	(2,008)	217,392	(36,057)	(189,804)	4,561	
Comprehensive Income	(209,698)	129,202	(321,021)	80,991	446,949	NA
Profit, Attributable to Owners of Parent	(207,690)	(88,190)	(284,964)	270,795	442,388	
Profit, Attributable to Non-controlling Interests	0	0	0	0	0	
Comprehensive Income, Attributable to Owners of Parent	(209,698)	129,202	(321,021)	80,991	446,949	
Comprehensive come ,Attributable to Non-controlling Interests	0	0	0	0	0	
Earnings Per Share (expressed in dollars)	(2.02)	(0.75)	(2.22)	2.05	3.34	

Note 1: Financial information of each year has been certified by CPAs.

6.1.2 Auditors' Opinions from 2019 to 2023

Year Accounting Firm CPA Audit Opinion	Year Accounting Firm CPA Audit Opinion	Year Accounting Firm CPA Audit Opinion	Year Accounting Firm CPA Audit Opinion
2019	KPMG	Mei Ping Wu、 Chi Lung Yu	Unqualified opinion
2020	KPMG	Mei Ping Wu、 Chi Lung Yu	Unqualified opinion
2021	KPMG	Mei Ping Wu、 Chi Lung Yu	Unqualified opinion
2022	Ernst & Young	Cheng, Ching-Piao Chen, Kuo-Shuai	unqualified opinion on the parent-company-only financial statements of the Company as of and for the year then ended December 31, 2022
2023	Ernst & Young	Cheng, Ching-Piao Chen, Kuo-Shuai	Unqualified opinion

6.2 Financial Analysis for Five-Year

6.2.1 Consolidated Financial Analysis – Based on IFRS

Year (Note1)		Financial Analysis for The Last Five Years				2024/3/3	
Item (Not	re2)	2019	2020	2021	2022	2023	1 (Note1)
Financial	Debt Ratio	44.29%	35.94%	31.43%	31.63%	13.75%	16.05%
structure	Ratio of long-term capital to	110.37%	167.54%	200.89%	231.85	464.04%	451.80%
(%)	property, plant and equipment				%		
	Current ratio	101.45%	166.74%	275.19%	284.03 %	563.30%	494.24%
Solvency (%)	Quick ratio	71.05%	96.83%	174.25%		446.50%	392.44%
	Interest earned ratio (times)	(13)	(9)	(39)	39	96	0
	Accounts receivable turnover (times)	5.89	7.38	6.28	6.83	10.66	6.68
	Average collection period	62	49	58	53	34	55
Operating	Inventory turnover (times)	3.60	3.61	2.94	2.43	4.64	
perfor-	Accounts payable turnover (times)	6.54	7.59	7.34	4.26	7.17	7.27
mance	Average days in sales	101	101	124	150	79	95
	Property, plant and equipment turnover (times)	0.97	1.06	0.94	1.72	4.35	4.07
	Total assets turnover (times)	0.51	0.52	0.42	0.66	1.06	0.76
	Return on total assets (%)	(8.43%)	(3.61%)	(13.56%	13.75%	15.95%	12.00%
	Return on stockholders' equity (%)	(17.04%)	(6.55%)	(20.90%)	19.67%	19.87%	14.10%
Profitabil- ity	Pre-tax income to paid-in capital (%)	(17.27%)	(7.34%)	(21.50%)	20.46%	31.41%	29.56%
	Profit ratio (%)	(17.45%)	(7.56%)	(32.91%)	20.54%	14.96%	15.86%
	Earnings per share (NT\$)	(2.02)	(0.75)	(2.22)	2.05	3.34	0.74
	Cash flow ratio (%)	5.05%	(1.60%)	(9.39%)	58.79%	103.78%	(33.25%
Cash flow	Cash flow adequacy ratio (%)	32.98%	(12.31%)	(50.06%)	53.38%	107.88%	84.02%
	Cash reinvestment ratio (%)	2.31%	(0.26%)	(0.98%)	8.83%	11.26%	(4.31%)
Lavarage	Operating leverage	(0.86)	(1.31)	(0.71)	2.07	1.63	1.84
Leverage	Financial leverage	0.94	0.95	0.97	1.03	1.01	1.00

Explanation of Changes in Financial Ratios for the Last Two Years (Analysis is omitted for changes less than 20%)

- 1. Debt to Asset Ratio Decrease: Primarily due to a cash capital increase in 2023, resulting in total assets increasing by NT\$1,447,525 thousand compared to 2022.
- 2. Long-term Funds to Fixed Assets Ratio Increase: Mainly due to shareholders' equity increasing by NT\$1,618,968 thousand in 2023 compared to 2022.
- 3. Current Ratio and Quick Ratio Increase: Primarily due to a cash capital increase in 2023, resulting in current assets increasing by NT\$1,489,854 thousand compared to 2022.
- 4. Interest Coverage Ratio Increase: Mainly due to pre-tax net profit increasing by NT\$171,593 thousand in 2023 compared to 2022.
- 5. Receivables Turnover Ratio Increase: Primarily due to net sales increasing by NT\$1,637,941 thousand in 2023 compared to 2022.
- 6. Average Collection Period Decrease: Mainly due to the increase in the receivables turnover ratio in 2023.
- 7.Inventory Turnover Ratio Increase: Primarily due to the cost of goods sold increasing by NT\$1,460,977 thousand in 2023 compared to 2022.
- 8. Payables Turnover Ratio Increase: Mainly due to the cost of goods sold increasing by NT\$1,460,977 thousand in 2023 compared to 2022.
- 9. Average Days to Sell Inventory Decrease: Primarily due to the increase in the inventory turnover ratio in 2023.
- 10. Fixed Asset Turnover Ratio and Total Asset Turnover Ratio Increase: Mainly due to net operating income increasing by NT\$1,637,941 thousand in 2023 compared to 2022.
- 11.Return on Assets, Return on Equity, Pre-tax Profit to Paid-in Capital Ratio, and Earnings Per Share Increase: Primarily due to pre-tax net profit increasing, with post-tax net profit increasing by NT\$171,593 thousand in 2023 compared to 2022.
- 12. Net Profit Margin Decrease: Mainly due to net operating income increasing by NT\$1,637,941 thousand in 2023 compared to 2022.
- 13. Cash Flow Ratios (Cash Flow Adequacy Ratio, Cash Reinvestment Ratio) Increase: Primarily due to cash inflow from operating activities increasing by NT\$246,364 thousand in 2023 compared to 2022.
- 14. Operating Leverage Decrease: Mainly due to operating profit increasing by NT\$169,461 thousand in 2023 compared to 2022.
 - Note1: Financial data from 2019 to 2023 has been audited by certified public accountants.
 - Note2: The financial data for the first quarter of 2024 has been reviewed by certified public accountants.
 - Note3: For calculation formulas, please refer to Table (ii) below for detailed explanations.

6.2.2 Parent-Company-Only Financial Analysis – Based on IFRS

Ti (N	Year (Note1)	Fina	ıncial Analys	sis for The La	st Five Year	rs .	2024/3/
Item (No	te2)	2019	2020	2021	2022	2023	(Note1)
Financial	Debt Ratio	44.29%	35.94%	31.43%	31.63%	13.75%	
structure (%)	Ratio of long-term capital to property, plant and equipment	110.37%	167.54%	200.89%	231.85%	464.04%	
Solvency	Current ratio	101.45%	166.74%	275.19%	284.03%	563.30%	
(%)	Quick ratio	71.05%	96.83%	174.25%	174.49%	446.50%	
(70)	Interest earned ratio (times)	(13)	(9)	(39)	39	96	
	Accounts receivable turnover (times)	5.89	7.38	6.28	6.83	10.66	
	Average collection period	62	49	58	53	34	
Operat-	Inventory turnover (times)	3.60	3.61	2.94	2.43	4.64	
ing per-	Accounts payable turnover (times)	6.54	7.59	7.34	4.26	7.17	
formance	Average days in sales	101	101	124	150	79	
	Property, plant and equipment turnover (times)	0.97	1.06	0.94	1.72	4.35	NA
	Total assets turnover (times)	0.52	0.52	0.42	0.66	1.06	
	Return on total assets (%)	(8.51%)	(3.61%)	(13.56%)	13.75%	15.95%	
	Return on stockholders' equity (%)	(17.04%)	(6.55%)	(20.90%)	19.67%	19.87%	
Profita- bility	Pre-tax income to paid-in capital (%)	(17.27%)	(7.34%)	(21.50%)	20.46%	31.41%	
	Profit ratio (%)	(17.45%)	(7.56%)	(32.91%)	20.54%	14.96%	
	Earnings per share (NT\$)	(2.02)	(0.75)	(2.22)	2.05	3.34	
Cash	Cash flow ratio (%)	5.05%	(1.60%)	(9.39%)	58.79%	103.78%	
flow	Cash flow adequacy ratio (%)	33.00%	(10.21%)	(43.17%)	58.03%	107.88%	
IIOW	Cash reinvestment ratio (%)	2.31%	(0.26%)	(0.98%)	8.83%	11.26%	
Lavanaca	Operating leverage	(0.86)	(1.31)	(0.71)	2.07	1.63	
Leverage	Financial leverage	0.94	0.95	0.97	1.03	1.01	

Analysis of financial ratio differences for the last two years. (Not required if the difference does not exceed 20%)

- 1.Debt to Asset Ratio Decrease: This is mainly due to the cash capital increase in 2023, resulting in a total asset increase of NT\$1,447,525 thousand compared to 2022.
- 2.Long-term Capital to Property, Plant, and Equipment Ratio Increase: This is mainly due to an increase in shareholders' equity by NT\$1,618,968 thousand in 2023 compared to 2022.
- 3. Current Ratio and Quick Ratio Increase: This is mainly due to the cash capital increase in 2023, resulting in an increase in current assets by NT\$1,489,854 thousand compared to 2022.
- 4.Interest Coverage Ratio Increase: This is due to an increase in net profit before tax in 2023, which led to an increase in the interest coverage ratio.
- 5. Accounts Receivable Turnover Rate Increase: This is mainly due to an increase in net sales by NT\$1,637,941 thousand in 2023 compared to 2022.
- 6. Average Collection Period Decrease: This is due to the increase in the accounts receivable turnover rate in 2023.
- 7. Inventory Turnover Rate Increase: This is mainly due to an increase in the cost of goods sold by NT\$1,460,977 thousand in 2023 compared to 2022.

8Accounts Payable Turnover Rate Increase: This is mainly due to an increase in the cost of goods sold by NT\$1,460,977 thousand in 2023 compared to 2022.

- 9. Average Days to Sell Inventory Decrease: This is due to the increase in the inventory turnover rate in 2023.
- 10. Fixed Asset Turnover Rate and Total Asset Turnover Rate Increase: This is mainly due to an increase in net sales by NT\$1,637,941 thousand in 2023 compared to 2022.
- 11. Return on Assets, Return on Equity, Pre-tax Profit to Paid-in Capital Ratio, and Earnings Per Share Increase:
- This is due to an increase in net profit before tax and an increase in net profit after tax by NT\$171,593 thousand in 2023 compared to 2022.
- 12.Net Profit Margin Decrease: This is mainly due to an increase in net sales by NT\$1,637,941 thousand in 2023 compared to 2022.
- 13Cash Flow Ratio, Cash Flow Adequacy Ratio, and Cash Reinvestment Ratio Increase: This is mainly due to an increase in cash inflow from operating activities by NT\$246,364 thousand in 2023 compared to 2022.
- 14. Operating Leverage Decrease: This is due to an increase in operating profit by NT\$169,461 thousand in 2023 compared to 2022. If you need further translations or additional details, feel free to ask!

Note1: Financial data from 2019 to 2023 has been audited by certified public accountants.

Note2: For calculation formulas, please refer to Table (ii) below for detailed explanations.

The Formula of Financial Analysis:

- 1. Financial Structure Analysis (%)
- (1) Debt Ratio = Total Liabilities / Total Assets
- $(2) \ Long-term \ Funds \ to \ Property, \ Plant \ and \ Equipment = (Total \ Equity + Non-current \ Liabilities) \ / \ Property, \ Plant \ and \ Equipment, \ Net$
- 2. Solvency (%)
- (1) Current Ratio = Current Assets / Current Liability
- (2) Quick Ratio = (Current Assets Inventories Prepaid Expenses) / Current Liability
- (3) Times Interest Earned Ratio = Profit before Credit for Income Tax / Current Interest Expense
- 3. Operating Ability
- (1) Accounts Receivable Turnover = Sales / Average Accounts Receivable
- (2) Days to Collect Accounts Receivable = 365 / Accounts Receivable Turnover
- (3) Average Inventory Turnover = Cost of Sales / Average Inventories
- (4) Accounts Payable Turnover = Cost of Sales / Average Accounts Payable
- (5) Average Days to Sell Inventory = 365 / Average Inventory Turnover
- (6) Property, Plant and Equipment Turnover = Sales / Average Property, Plant and Equipment, Net
- (7) Total Assets Turnover = Sales / Total Assets
- 4. Profitability
- (1) Return on Total Assets = [Profit + Interest Expense X (1 Tax Rate)] / Average Assets
- (2) Return on Equity = Profit / Average Total Equity
- (3) Profit before Tax to Issued Capital = Profit before Tax / Issued Capital
- (4) Profit to Sales = Profit / Sales
- (5) Earnings Per Share = (Equity Attributable to Owners of Parent Dividend-preferred stock) / Weighted Average Outstanding Shares
- 5. Cash Flow
- (1) Cash Flow Ratio = Net Cash Flows from Operating Activities / Current Liability
- (2) Cash Flow Adequacy Ratio = 5-year Net Cash Flows from Operating Activities / 5-year (Capital Expense + Increase in Inventories + Cash Dividends)
- (3) Cash Flow Reinvestment Ratio = (Net Cash Flows from Operating Activities Cash Dividends) (Property, Plant and Equipment, Net + Long-term Investments + $\frac{1}{2}$

Other Non-current Assets + Operating Capital)

6. Leverage

net worth.

- (1) Operating Leverage = (Net Sales Variable Operating Costs and Expenses) / Operating Income
- (2) Financial Leverage = Operating Income / (Operating Income Interest Expenses)
- Note 3: For the equation of earnings per share above, special attention is required for the following whenmeasuring:
- (1) The earnings should be based on the weighted average number of common shares, instead of the number of shares outstanding at the end of the year.
- (2) For cash capital increase or treasury stock trading, the circulation period shall be considered to determine the weighted average number of shares.
- (3) For capital increase out of earnings or capital reserves, retrospective adjustments shall be made according to the capital increase ratio, regardless of the issuance period of the capital increase, when calculating earnings per share for previous years and half-years.
- (4) If the preferred stocks are non-convertible accumulated ones, the dividends for the current year (whether paid or not) shall be deducted from the after-tax net profit or added to the after-tax net loss. If the preferred stocks are non-cumulative and if there is a net profit after tax, the preferred stock dividends shall be deducted from the net profit after tax; no adjustment is required if it is a loss.

Note 4: the following shall be considered in cash flow analysis:

- (1) Net cash flow from operating activities refers to the net cash inflow from operating activities in the cash flow statement.
- (2) Capital expenditure refers to the annual cash outflow of capital investment.
- (3) The increase in inventory is included only when the balance at the end of the period is greater than the balance at the beginning of the period. If the inventory decreases at the end of the year, it is calculated as zero.
- (4) Cash dividends include cash dividends of common and preferred stocks.
- (5) Real estate, properties and equipment refer to the total amount of real estate, properties and equipment before deduction of accumulated depreciation.

Note 5: the operating costs and operating expenses shall be classified into fixed and variable by their natures, and the rationality and consistency shall be maintained if estimates or subjective judgments are involved. Note 6: for a foreign company, the ratio of paid-in capital mentioned above shall be calculated as the ratio of

- 6.3 Audit Committee's Review Report : Please refer to Appendix I and Appendix II.
- 6.4 Consolidated Financial Statementst: Please refer to Appendix I.
- 6.5 Parent Company Only Financial Statements: Please refer to Appendix II.
- 6.6. Disclosure of the Impact on Company's Financial Status Due to Financial Difficulties experienced by the Company or its affiliated enterprises:
 - The Company should disclose the financial impact to the Company if the Company and its affiliated companies have incurred any financial or cash flow difficulties in 2022 and as of the date of this Annual Report: None.

VII. Financial Status, Financial Performance, and Risk Management

7.1 Financial Status

Unit: NT\$ thousands

				int. N 1 5 mousanus
Thomas .	2023	2022	Amount	Ratio Variance
Item			Variance	(%)
Current Assets	2,726,882	1,237,028	1,489,854	120.44%
Fixed Assets	654,255	706,069	(51,814)	(7.34%)
Intangible assets	874	618	256	41.42%
Other Assets	138,066	128,837	9,229	7.16%
Total Assets	3,520,077	2,072,552	1,447,525	69.84%
Current Liabilities	484,091	435,534	48,557	11.15%
Other Liabilities	0	220,000	(220,000)	(100.00%)
Total Liabilities	484,091	655,534	(171,443)	(26.15%)
Capital stock	1,408,398	1,323,578	84,820	6.41%
Capital surplus	1,099,148	4,146	1,095,002	26,411.05%
Retained Earnings	543,038	109,427	433,611	396.26%
Other Equity	(14,598)	(20,133)	5,535	(27.49%)
Total Stockholders' Equity	3,035,986	1,417,018	1,618,968	114.25%

Significant changes in assets, liabilities, and equities in the most recent two years (when the change is over 20 percent and the absolute amount of change amounts to NT\$ 10 million dollars), the main reason, the impact, and the Company's responsive measures:

1.Increase in Current Assets and Total Assets:

This is primarily due to the cash increase in 2023, resulting in cash and cash equivalents increasing by NT\$1,348,440 thousand compared to 2022.

2.Decrease in Other Liabilities and Total Liabilities:

This is mainly due to the cash capital increase in 2023, leading to the repayment of long-term loans amounting to NT\$200,000 thousand.

3.Increase in Capital Surplus and Shareholders' Equity:

This is primarily due to the cash capital increase of 8.5 million shares in 2023, with each share issued at a premium of NT\$139, resulting in a total fundraising amount of NT\$1,181,500 thousand.

4.Increase in Retained Earnings:

This is mainly due to the company's increased profitability in 2023.

7.2 Financial Performance

Unit: NT\$ thousands

Item	2023	2022	Amount Variance	Ratio Variance (%)
Operating Revenue	2,956,487	1,318,546	1,637,941	124.22%
Operating Cost	2,382,737	921,760	1,460,977	158.50%
Gross profit(Loss)	573,750	396,786	176,964	44.60%
Operating expenses	130,780	123,277	7,503	6.09%
Operating income	442,970	273,509	169,461	61.96%
Non-operating income and expenses	(582)	(2,714)	2,132	(78.56%)
Income Before Tax	442,388	270,795	171,593	63.37%
Tax Benefit (Expense)	-	-		
Net profit	442,388	270,795	171,593	63.37%
Other comprehensive income (after tax)	4,561	(189,804)	194,365	(102.40%)
Total comprehensive income	446,949	80,991	365,958	451.85%

Significant changes in assets, liabilities, and equities in the most recent two years (when the change is over 20 percent and the absolute amount of change amounts to NT\$ 10 million dollars), the main reason, the impact, and the Company's responsive measures:

^{1.} Increase in Operating Revenue, Operating Costs, and Gross Profit (Loss):

This is primarily due to the increased demand for high-margin products in 2023.

^{2.}Increase in Operating Profit (Loss), Pre-tax Profit (Loss), Net Profit (Loss), and Total Comprehensive Income (Loss):3. This is mainly due to an increase in gross profit by NT\$176,964 thousand in 2023 compared to 2022.

^{3.}Increase in Other Comprehensive Income (Loss): This is primarily due to a decrease in unrealized valuation losses on equity instrument investments measured at fair value through other comprehensive income, which reduced by NT\$196,249 thousand in 2023 compared to 2022.

^{4.}Increase in Total Comprehensive Income (Loss):This is due to the increase in net profit (loss) and other comprehensive income (loss) for the period.

7.3 Cash Flow

- 7.3.1 Cash Flow Analysis for the Current Year
- 7.3.1.1 Analysis of cash flow change of the most recent year

Item	2023	2022	Ratio Variance
Cash flow ratio (%)	103.78%	58.79%	44.99%
Cash flow adequacy ratio (%)	107.88%	53.38%	54.50%
Cash reinvestment ratio (%)	11.26%	8.83%	2.43%

Analysis of change in cash flow in the current year:

- 1.Cash flow ratio: The cash flow ratio increased by 44.99%, mainly due to the increase of NT\$246,364 thousand in cash inflow from operating activities in 2023 compared with that in 2022.
- 2. Cash flow adequacy ratio: The cash flow adequacy ratio increased by 54.50%, mainly due to the increase in cash inflow from operating activities of NT\$477,213 thousand in 2012 compared with that of 2022 years.

7.3.1.2 Cash Flow of the Current Year

				Unit: NT\$ thousands
Cash balance at the beginning of the period(2022/12/31)	Operating activities for 2023 the	Financing activi-	of cash. (2023/12/31)	with cash balance
483,826	502,403	846,037	1,832,266	None

- (1) Cash inflow from operating activities of NT\$502,403 thousand: Mainly due to net cash inflow from after-tax income.
- (2) Cash outflow from investing activities of NT\$55,037 thousand: Mainly attributable to the purchase of machinery and equipment.
- (3) Cash outflow from financing activities of NT\$901,074 thousand: Mainly due to cash inflow of NT\$1,181,500 thousand..
 - 7.3.2 Remedy for Cash Deficit and Liquidity Analysis: Not applicable.

7.3.3 Cash Flow Analysis for the Coming Year:

Unit: NT\$ thousands

Cash balance – beginning of the period	flow of operating activities	nancing activities	l'The estimated	Responsive r with cash bal Investment plan	
1,832,266	40,271	(1,205,826)	666,711	No	ne

- (1) Operating activities: Based on the operating plan for FY113, it is estimated that operating activities will generate a cash inflow of NT\$40,271 thousand.
- (2) Investing activities: In FY113, it is estimated that NT\$87,222 thousand will be generated from the purchase of equipment, NT\$2,755 thousand will be generated from the purchase of software, and NT\$1,108 thousand will be generated from the purchase of financial assets measured at amortized cost.

Financial assets at amortized cost amounted to NT\$1,108,000 thousand, resulting in a net cash outflow from investing activities of NT\$1,197,977 thousand.

- (3) Fund-raising activities: Dividends are expected to be paid in FY113, resulting in a net cash outflow of NT\$7,849 thousand from fund-raising activities.
- 7.4 Major Capital Expenditures and impact on Finance and Business during the recent year

The Company's capital expenditure in the most recent year was mainly the replacement of machinery and equipment and routine maintenance, and there was no major capital expenditure.

- 7.5 Investment Policy in the Last Year, Main Causes for Profits or Losses, Improvement Plans and Investment Plans for the Coming Year
 - 7.5.1 The Company's reinvestment policy

The company's reinvestment policy is mainly based on the investment targets related to the basic business, and does not engage in investment in other industries, and currently has "investment cycle operating procedures" and "procedures for acquiring or disposing of assets" for the management and control of the reinvestment business, so as to grasp the financial and business status of the reinvestment business; In order to strengthen the control and supervision of the operational risks of subsidiaries and achieve the objectives of the overall strategy of the Company and its subsidiaries, the "Supervision and Management Operations of Subsidiaries" was formulated to establish a risk management mechanism for subsidiaries.

7.5.2 The main reasons for the profit or loss of switching investment and the improvement plan

		Original Investment Amount		The highest shareholding or capital contribu- tion in the period					Recognize	im-	
Investor Companies	Investee Companies	As of Dec. 31, 2023	As of Dec. 31, 2022		Per- centage of own- ership (%)		Per- centage of own- ership (%)	Book Value	the profit and loss of the current period	the profit nd loss of ment plan	Note
The Company	Toplight Corporation	122,980	122,980	4,000	100%	4,000	100%	131,836	-	-	Not e
Toplight Cor-	Toptrans Corporation	122,980	122,980	4,000	100%	4,000	100%	131,836	-	-	Not

poration	Limited								e
Note: The long-term equity investments listed above have been written off at the time of preparation of the consolidated financial									
statements.									

7.5.3 Investment Plans for the Coming Year: None.

7.6 Analysis of Risk Management

7.6.1 Effects of Changes in Interest Rates, Foreign Exchange Rates and Inflation on Corporate Finance, and Future Response Measures:

7.6.1.1 Interest Rates:

The Company is financially sound and has no loans from financial institutions, and future interest rate changes are not expected to have a material impact on the Company's overall operations.

7.6.1.2 Foreign Exchange Rates:

Most of the income and expenses of the Company's business activities are mainly in foreign currencies, so exchange rate fluctuations may affect operating income, operating costs and even profit performance denominated in foreign currencies. Based on foreign currency assets and liabilities as at 31 December 2023, when NTD appreciates or depreciates by 5% against the US dollar, net profit before tax will increase or decrease by NT\$13,595 thousand, respectively. In order to reduce the impact of exchange rate changes on profit and loss, the Company adopts the principle of natural hedging, which can significantly eliminate exchange rate risk by offsetting foreign currency assets and liabilities, and continue to forecast and manage foreign currency income and expenditure, and reduce foreign currency exposure by undertaking forward foreign exchange contract transactions when necessary.

7.6.1.3 Inflation on Corporate Finance:

Up to now, the Company's operations have not had a significant impact on inflation, and it will continue to pay close attention to inflation, adjust product selling prices and inventory levels appropriately, so as to minimize the impact on profit and loss.

- 7.6.2 Policies, Main Causes of Gain or Loss and Future Response Measures with Respect to High-risk, High-leveraged Investments, Lending or Endorsement Guarantees, and Derivatives Transactions:
 - 7.6.2.1 High-risk, High-leveraged Investments: The Company is focused on its business and is not engaged in high-risk, highly leveraged investments.

7.6.2.2 Lending:

A. Policies:

All loans of funds from the Company and the consolidated financial statements to others are handled in accordance with the "Procedures for Lending Funds to Others" of the respective companies.

B. Main Causes:

The lending of funds between the Company and the individual entities in the consolidated financial statements is due to the short-term financing needs of the lending parties..

C. Future Response Measures:

Conduct the necessary control measures in accordance with the procedures for lending funds to others.

- 7.6.2.3 Endorsement Guarantees: None.
- 7.6.2.4 Derivatives Transactions: For the most recent year and as of the date of the annual report,

we have not engaged in derivative transactions and have established the "Procedures for the Acquisition or Disposal of Assets" as a guideline for engaging in derivative transactions, and we are conservative and prudent and aim to hedge exchange rate risk only.

- 7.6.2.5 The Company has established "Procedures for the Acquisition or Disposal of Assets" and "Procedures for the Lending and Endorsement of Funds", which were approved by the shareholders' meeting, and will be implemented in accordance with these rules and regulations in the future.
- 7.6.3 Future Research & Development Projects and Corresponding Budget:

The products of the Company's future R&D plan are mainly used in 5G transmission and AI data centers, with a transmission distance of 80km~120km, and the short-term development focus is on 100mW CW LD and advanced packaging technology for applications above 800G, and the R&D expenses are expected to account for 3% to 7% of operating revenue.

7.6.4 Effects of and Response to Changes in Policies and Regulations Relating to Corporate Finance and Sales:

The Company's operations are conducted in accordance with relevant domestic and foreign laws and regulations. The Company's operations in recent years have not been affected by changes in domestic and foreign policies and laws. The Company will keep an eye on the development of relevant domestic and foreign policies and changes in relevant laws and regulations, so that it can consult with professionals as soon as possible, and appoint them to evaluate, recommend and plan countermeasures when necessary.

7.6.5 Effects of and Response to Changes in Technology and the Industry Relating to Corporate Finance and Sales:

The Company focuses on the technological development of the optical communications industry and changes in the business environment, and collects credible market research information to make timely adjustments to the Company's business strategies and product competitiveness.

With respect to information security risks, in order to strengthen information security management and ensure the confidentiality, integrity, and availability of information, as well as the reliability of information equipment and network systems, the Company has established information security control measures in its corporate rules and regulations to serve as a guideline for information security risk management. Meanwhile, under the information security risk management framework, the Company has built an intrusion prevention system, an e-mail anti-spam system, and an endpoint anti-virus system to gradually improve information security protection, and regularly conducts drills on data off-site backup systems and disaster recovery mechanisms to ensure uninterrupted service. As of the publication date of the Company's annual report, the Company has not been affected by any technological changes (including information security risks) or industry changes that may affect the Company's financial operations.

7.6.6 The Impact of Changes in Corporate Image on Corporate Risk Management, and the Company's Response Measures:

Since its establishment, the company has not acted in any way that has caused a bad corporate image or caused a corporate crisis. The company's business philosophy is to continuously innovate product technology and services to meet customer needs, after years of efforts, and constantly improve operating performance and product quality, it is now a high-performing company in the industry. With the continuous growth of the company, while pursuing the rights and interests of shareholders, the company will also give care to all employees, their families and socially disadvantaged groups to fulfill corporate social responsibility, and promote various environmental protection activities. In the latest year and as of the date of publication of the annual report, there

- have been no changes in the company's corporate image that have had an impact on corporate crisis management.
- 7.6.7 Expected Benefits from, Risks Relating to and Response to Merger and Acquisition Plans:

 The Company has no plans to acquire other companies in the recent year or as of the date of the annual report. If there are any future mergers and acquisitions, the Company will assess the benefits and control the risks in a prudent manner in accordance with the rules and regulations, with a view to maximizing profits and minimizing risks to the Company's overall operations.
- 7.6.8 Expected Benefits from, Risks Relating to and Response to Factory Expansion Plans: None.
- 7.6.9 Risks Relating to and Response to Excessive Concentration of Purchasing Sources and Excessive Customer Concentration:
 - 7.6.9.1 Purchasing: The raw materials required by the company's products due to vertical integration are large, the range of raw materials covers semiconductor process chips, surface treatment coatings and packaging metal components, precious metals, ICs, capacitors and other electronic parts, the main suppliers throughout Europe, America, Japan, Southeast Asia and mainland China, and are long-term cooperation with the company suppliers, so can provide the company stable supply and qualified quality, at the same time the company for the supply of various raw materials, try to adopt the principle of decentralized procurement, in order to achieve the balance of cost price, Stable quality ensures uninterrupted supply sources. Over the years, the company has not been out of stock, and has taken necessary measures to achieve a significant reduction in the risk of purchase concentration.
 - 7.6.9.2 Sales: The products that the company cooperates with the largest customers are growing rapidly, resulting in the phenomenon of concentrated sales, but the company's products from die to packaging sub-modules are diversified, and the target customers are scattered in the United States, Chinese mainland, Japan and Taiwan, and will continue to develop new customers to diversify risks. The Company has established appropriate risk assessment control for each customer in order to ensure the recovery of accounts receivable and reduce the Company's credit risk.
- 7.6.10 Effects of, Risks Relating to and Response to Large Share Transfers or Changes in Shareholdings by Directors, Supervisors, or Shareholders with Shareholdings of over 10%:

 There have been no changes in control over the Company in the most recent year and up to the date of publication of the annual report.
- 7.6.11 Effects of, Risks Relating to and Response to the Changes in Management Rights:

 There have been no changes in control over the Company in the most recent year and up to the date of publication of the annual report.
- 7.6.12 If the Company', the Company's director, supervisor, general manager, actual ower, shareholders possessing over 10 percent of outstanding shares, and the affiliations is involved in a lawsuit event, a non-contentious case, or an administrative lawsuit event which is convicted or still under the lineage until the printing date of annual report, which has great impact on equity of shareholder or price of stock, and such condition has significant impact on shareholders' equities, the major impact should be revealed: None. : None.
- 7.6.13 Other Major Risks:

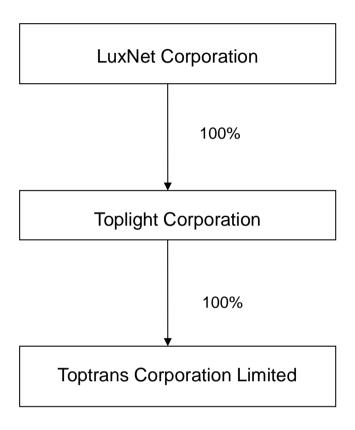
Information security risks: In order to strengthen information security management, ensure the confidentiality, integrity and availability of information, and the reliability of information equipment and network systems, the company has established information security control measures in the company's regulations as the criteria for information security risk management.

At the same time, under the framework of information security risk management, we have built intrusion prevention systems/email anti-spam systems/endpoint anti-virus systems to gradually improve information security protection, and regularly conduct remote data backup systems and disaster recovery mechanism drills to ensure uninterrupted services.

7.7 Other Materiality: None.

VIII. Special Disclosure

- 8.1 Summary of Affiliated Companies
 - 8.1.1 Summary of Affiliates
 - 8.1.1.1 Organization of Affiliates



8.1.2 Basic Information on Affiliates

2023/12/31 Unit: US\$ thousand

Name of Affiliate	Relationship to the Affiliated Enterprise	Date of Incorporation	Paid-in Capital	Address	Main Business
Toplight Corporation	Subsidiary Company	2008.2.28	4,000	NO.4, Franky Building Providence Industrial Estate, Mahe, Seychelles	Investment Companies
Toptrans Corporation Limited	The Company has control over the transfer of investments	2008.3.11	4,000	Room.804,Sino Center,582-592 Na- than Road., Kln, HK	Investment Companies

8.1.3 Directors, Supervisors, Presidents of Affiliates

2023/12/31 Unit: US\$ thousand

Name of	Relationship							Directors,	
Affiliate	to the	Shares Held			Affiliates hold shares in the Company			Supervisors, Presidents of	
	Affiliated								
	Enterprise					T	1	Affiliates	
		%	Shares	Paid-in Capital	%	Shares	Paid-in Capital	Title	Name
Toplight Corporatio	Subsidiary Company	100	4,000	4,000	0	0	0	Directors	Chien Chu Chih
Toptrans Corporatio n Limited	The Company has control over the transfer of investments	100	4,000	4,000	0	0	0	Directors	Chien Chu Chih

- 8.1.4 Information on the same shareholders who are presumed to be in a controlling and subordinate relationship: None.
- 8.1.5 Description of the industry covered by the overall relationship enterprise's business operations
 The business of the Company and its affiliates covers the design, research and development,
 production and sales of laser components, photo detector diodes and optical communication sub
 modules and optical fiber communication optical transceiver modules.
- 8.1.6 Operational Highlights of the Company Subsidiaries

2023/12/31 Unit: NT\$ thousand

Name of Affiliate	Capital	Ttotal Assets	Total Liabilities	Oprating Revenue	Oprating Income	Net Income (after tax)	Carring Amount	EPS
Toplight Corporation	122,980	131,836	0	0	0	0	131,836	0
Toptrans Corporation Limited	122,980	131,836	0	0	0	0	131,836	0

8.1.7 The Affiliate's Consolidated Financial Statements

Please refer to Annual Report page 159 to 269

MANAGEMENT REPRESENTATION LETTER

The entities that are required to be included in the combined financial statements of LuxNet Corporation as of December 31, 2023 and for the year then ended under the Criteria Governing the Preparation of Affiliation Reports, Consolidated Business Reports and Consolidated Financial Statements of Affiliated Enterprises are the same as those included in the consolidated financial statements prepared in conformity with the International Financial Reporting Standard No. 10, "Consolidated Financial Statements." In addition, the information required to be disclosed in the combined financial statements is included in the consolidated financial statements. Consequently, LuxNet Corporation and Subsidiaries do not prepare a separate set of combined financial statements.

Very truly yours,

LuxNet Corporation

By

Isabella Chien

Chairman

March 8th, 2024

- 8.1.8 Relationship Report: None..
- 8.2 Private placement securities for the most recent year and up to the date of printing of the annual report:

 None.
- 8.3 Holdings or disposals of the Company's shares by affiliates for the most recent year and as of the date of the annual report: None.
- 8.4 Other necessary Supplementary Notes:
- The Company's application for the listing of its shares on the Taiwan Stock Exchange (TSE) and the current status of implementation of the undertaking required by the ROC Over-the-Counter Securities Trading Center (OTC) in its letter No. 1000018645 dated July 18, 2011 are as follows
- (1) After listing, the Company shall participate in the evaluation of its corporate governance system at least every two years, and the evaluation results shall be reported in the shareholders' meeting; and when revising the relevant internal control and internal audit system, the Company shall refer to the "Code of Corporate Governance Practices for Listed and OTC Companies".
- Implementation: In March 2014, the Company obtained the corporate governance system assessment certification from the Chinese Corporate Governance Association, and the Company's "Code of Conduct on Integrity" has been updated in accordance with the "Code of Corporate Governance Practices for Listed and OTC Companies" and submitted to the shareholders' meeting on June 22, 2012. The results of the Company's 2022 corporate governance evaluation are listed in the top 20% of listed companies.
- (2) Undertake to add "The Company shall not forgo any capital increase to Toplight Corporation (hereinafter referred to as "Toplight") in each future year; Toplight shall not forgo any capital increase to Toptrans Corporation Limited (hereinafter referred to as "Toptrans") in each future year" to the "Procedures for Acquisition or Disposal of Assets". (hereinafter referred to as "Toptrans"); Toptrans shall not give up its capital increase to Suzhou Changrui Company Limited (hereinafter referred to as "Suzhou Changrui") in each future year. If the Company needs to give up its capital increase to Toptrans or dispose of its equity interest in Toptrans in the future due to strategic alliance consideration or other reasons agreed by the Center, a special resolution must be approved by the Board of Directors of the Company. If there is any amendment to this policy, it shall be entered into the Public Information Observation Post System for disclosure of material information and reported to the Center for review.
- Implementation: This commitment has been included in the "Procedures for the Acquisition or Disposal of Assets" of the Company, and the revised method was approved by a special resolution of the Board of Directors on April 26, 2012 and submitted to the shareholders' meeting on June 22, 2012 for recognition.
- On March 6, 2018, the Company sent a letter to the OTC to apply for the abandonment of the capital increase of its subsidiary, Suzhou Changrui, due to strategic alliance consideration.
- On April 25, 2019, the Company sent a letter to the GreTai Securities Market ("GTSM") to apply for the waiver of the capital increase of Suzhou Changrui, after which the Company held 16.9207% of the shares.
- On June 1, 2010, the Company wrote to the OTC to apply for the release of the undertaking "Toptrans shall not give up its commitment to increase the capital of Suzhou Changrui Company Limited in the future years", which was approved by the OTC Supervision Letter No. 1090005917. In addition, the Company

- approved the amendment to the "Procedures for Acquisition or Disposal of Assets" at the shareholders' meeting on July 7, 2021.
- (c) If necessary, the OTC may request the Company to appoint an accountant or institution designated by the OTC to conduct an external professional examination in accordance with the scope of the examination specified by the OTC and submit the examination results to the OTC at the Company's expense.
- Implementation status: As of the date of submission, no such situation has occurred. If the OTC must appoint an outside party to conduct the professional inspection, the Company will cooperate and bear the related expenses.

IX. Any Events Had Significant Impacts on Shareholders' Right or Security Prices as Stated in Item 2 Paragraph 2 of Article 36 of Securities and Exchange Act for the most recent year and as of the date of the annual report: None.

Appendix I: Consolidated Financial Statements As of December 31, 2023 and 2022 and for the years then ended

English Translation of Financial Statements and a Report Originally Issued in Chinese

Ticker: 4979

LUXNET CORPORATION AND SUBSIDIARIES CONSOLIDATED FINANCIAL STATEMENTS WITH A REPORT OF INDEPENDENT AUDITORS AS OF DECEMBER 31, 2023 AND 2022 AND FOR THE YEARS THEN ENDED

Address: No. 6, Hejiang Road, Zhongli, Taoyuan City, Taiwan 32061

Telephone: (03)452-5188

The reader is advised that these consolidated financial statements have been prepared originally in Chinese. In the event of a conflict between these financial statements and the original Chinese version or difference in interpretation between the two versions, the Chinese language financial statements shall prevail.

English Translation of Financial Statements and a Report Originally Issued in Chinese

Consolidated Financial Statements Index

	Item	Page
1. C	Cover sheet	1
2. I1	ndex	2
3. N	Management representation letter	3
4. R	eport of Independent Auditors	4-9
5. C	Consolidated Balance Sheets	10-11
6. C	Consolidated Statements of Comprehensive Income	12
7. C	Consolidated Statements of Changes in Equity	13
8. C	Consolidated Statements of Cash Flows	14
9. N	Totes to the Consolidated Financial Statements	
(1) History and organization	15
(2	2) Date and procedures of authorization of financial statements for issue	15-17
(.	3) Newly issued or revised standards and interpretations	17-18
(4	4) Summary of significant accounting policies	18-40
(:	5) Significant accounting judgments, estimates and assumptions	41-43
((6) Contents of significant accounts	43-69
(′	7) Related party transactions	69-70
(8) Pledged assets	70-71
(9	9) Significant contingencies and unrecognized contract commitments	71
(10) Significant disaster loss	71-72
(11) Significant subsequent events	72
(12) Others	72-82
(13) Other disclosures	82
	1. Information on significant transactions	82
	2. Information on investees	83
	3. Information on investments in Mainland China	83
	4. Information on major shareholders	84
(14) Operating segment	84-85

English Translation of Financial Statements and a Report Originally Issued in Chinese

MANAGEMENT REPRESENTATION LETTER

The entities that are required to be included in the combined financial statements of LuxNet Corporation as of December 31, 2023 and for the year then ended under the Criteria Governing the Preparation of Affiliation Reports, Consolidated Business Reports and Consolidated Financial Statements of Affiliated Enterprises are the same as those included in the consolidated financial statements prepared in conformity with the International Financial Reporting Standard No. 10, "Consolidated Financial Statements." In addition, the information required to be disclosed in the combined financial statements is included in the consolidated financial statements. Consequently, LuxNet Corporation and Subsidiaries do not prepare a separate set of combined financial statements.

Very truly yours,	
LuxNet Corporation	
Ву	
Isabella Chien	
Chairman	
March 8 th , 2024	

English Translation of Financial Statements and a Report Originally Issued in Chinese

REPORT OF INDEPENDENT AUDITORS

To The Board of Directors of LuxNet Corporation

Introduction

We have audited the accompanying consolidated balance sheets of LuxNet Corporation (the "Company") and its subsidiaries as of December 31, 2023, and the related consolidated statements of comprehensive income, changes in equity and cash flows for the year then ended, and notes to the consolidated financial statements, including the summary of significant accounting policies (together referred as "the consolidated financial statements").

In our opinion, the consolidated financial statements referred to above present fairly, in all material respects, the consolidated financial position of the Company and its subsidiaries as of December 31, 2023, and its consolidated financial performance and cash flows for the year then ended, in conformity with the requirements of the Regulations Governing the Preparation of Financial Reports by Securities Issuers and International Financial Reporting Standards, International Accounting Standards, Interpretations developed by the International Financial Reporting Interpretations Committee or the former Standing Interpretations Committee as endorsed by Financial Supervisory Commission of the Republic of China.

Basis for Opinion

We conducted our audits in accordance with the Regulations Governing Financial Statement Audit and Attestation Engagements of Certified Public Accountants and the Standards on Auditing of the Republic of China. Our responsibilities under those standards are further described in the Auditors' Responsibilities for the Audit of the Consolidated Financial Statements section of our report. We are independent of the Company and its subsidiaries in accordance with the Norm of Professional Ethics for Certified Public Accountant of the Republic of China (the "Norm"), and we have fulfilled our other ethical responsibilities in accordance with the Norm. We believe that the audit evidence we have obtained is sufficient and appropriate to provide a basis for our opinion.

Key Audit Matters

Key audit matters are those matters that, in our professional judgment, were of most significance in our audit of 2023 consolidated financial statements. These matters were addressed in the context of our audit of the consolidated financial statements as a whole, and in forming our opinion thereon, and we do not provide a separate opinion on these matters.

Revenue Recognition

We determine that revenue recognition is one of the key audit matters. The Company's consolidated revenue amounting to NT\$ 2,956,487 thousand for the year ended December 31, 2023 is a significant account to the Company's consolidated financial statements. The Company has conducted these sale activities in multi-marketplace. Furthermore, varieties of sale terms and conditions enacted in the main sale contracts or sale orders judging and determining the performance obligation and the time of satisfaction. We therefore conclude that there are significant risks with respect to the topic of revenue recognition. Our audit procedures therefore include, but not limit to, evaluating the properness of accounting policy for revenue recognition, assessing and testing the effectiveness of relevant internal controls related to revenue recognition, sampling-test of details, including obtaining major sale orders or agreements to inspect the terms and conditions, checking the consistency of the fulfillment timing between determining the performance obligation of revenues recognition and the major sales orders or agreements for their terms and conditions, performing analytical review procedures of sale revenues, executing sale cut-off tests, and reviewing the sales return and sales discount after for the years then ended, etc. We have also evaluated the appropriateness of the related disclosure in Notes 4 and 6 to the consolidated financial statements

Market valuation on Inventory

We determine that provision against inventory is also one of the key audit matters. The Company and its subsidiaries' inventory in amount of NT\$559,947 thousand, representing 16% of consolidated total assets, as of December 31, 2023 is significant to the Company's consolidated financial statements. Inventories, including active components for optical communication and modules, are mostly customized products. Considering the rapid changes in communication technology, the calculation of the allowance for inventory market decline and write-off obsolescence involves significant management judgment. With respect to the key audit matter – provision against inventory, our audit procedures include, but not limit to, evaluating the appropriateness of inventory provision policy including how to identify the phased-out or slow-moving items, testing the correctness of inventory aging report, analyzing the reasons for slow-moving inventory and analyzing turnover rate of inventory at the end of period, performing observation on the Company and its subsidiaries' inventory physical taking, and looking into the status of inventory utilization. We have also evaluated the appropriateness of the related disclosure in Notes 5 and 6 to the consolidated financial statements.

Responsibilities of Management and Those Charged with Governance for the Consolidated Financial Statements

Management is responsible for the preparation and fair presentation of the consolidated financial statements in accordance with the requirements of the Regulations Governing the Preparation of Financial Reports by Securities Issuers and International Financial Reporting Standards, International Accounting Standards, Interpretations developed by the International Financial Reporting Interpretations Committee or the former Standing Interpretations Committee as endorsed by Financial Supervisory Commission of the Republic of China and for such internal control as management determines is necessary to enable the preparation of consolidated financial statements that are free from material misstatement, whether due to fraud or error.

In preparing the consolidated financial statements, management is responsible for assessing the ability to continue as a going concern of the Company and its subsidiaries, disclosing, as applicable, matters related to going concern and using the going concern basis of accounting unless management either intends to liquidate the Company and its subsidiaries or to cease operations, or has no realistic alternative but to do so.

Those charged with governance, including audit committee or supervisors, are responsible for overseeing the financial reporting process of the Company and its subsidiaries.

Auditor's Responsibilities for the Audit of the Consolidated Financial Statements

Our objectives are to obtain reasonable assurance about whether the consolidated financial statements as a whole are free from material misstatement, whether due to fraud or error, and to issue an auditor's report that includes our opinion. Reasonable assurance is a high level of assurance, but is not a guarantee that an audit conducted in accordance with the Standards on Auditing of the Republic of China will always detect a material misstatement when it exists. Misstatements can arise from fraud or error and are considered material if, individually or in the aggregate, they could reasonably be expected to influence the economic decisions of users taken on the basis of these consolidated financial statements.

As part of an audit in accordance with the Standards on Auditing of the Republic of China, we exercise professional judgment and maintain professional skepticism throughout the audit. We also:

- 1.Identify and assess the risks of material misstatement of the consolidated financial statements, whether due to fraud or error, design and perform audit procedures responsive to those risks, and obtain audit evidence that is sufficient and appropriate to provide a basis for our opinion. The risk of not detecting a material misstatement resulting from fraud is higher than for one resulting from error, as fraud may involve collusion, forgery, intentional omissions, misrepresentations, or the override of internal control.
- 2.Obtain an understanding of internal control relevant to the audit in order to design audit procedures that are appropriate in the circumstances, but not for the purpose of expressing an opinion on the effectiveness of the internal control of the Company and its subsidiaries.

- 3. Evaluate the appropriateness of accounting policies used and the reasonableness of accounting estimates and related disclosures made by management.
- 4. Conclude on the appropriateness of management's use of the going concern basis of accounting and, based on the audit evidence obtained, whether a material uncertainty exists related to events or conditions that may cast significant doubt on the ability to continue as a going concern of the Company and its subsidiaries. If we conclude that a material uncertainty exists, we are required to draw attention in our auditor's report to the related disclosures in the consolidated financial statements or, if such disclosures are inadequate, to modify our opinion. Our conclusions are based on the audit evidence obtained up to the date of our auditor's report. However, future events or conditions may cause the Company and its subsidiaries to cease to continue as a going concern.
- 5. Evaluate the overall presentation, structure and content of the consolidated financial statements, including the accompanying notes, and whether the consolidated financial statements represent the underlying transactions and events in a manner that achieves fair presentation.
- 6.Obtain sufficient appropriate audit evidence regarding the financial information of the entities or business activities within the Company and its subsidiaries to express an opinion on the consolidated financial statements. We are responsible for the direction, supervision and performance of the group audit. We remain solely responsible for our audit opinion.

We communicate with those charged with governance regarding, among other matters, the planned scope and timing of the audit and significant audit findings, including any significant deficiencies in internal control that we identify during our audit.

We also provide those charged with governance with a statement that we have complied with relevant ethical requirements regarding independence, and to communicate with them all relationships and other matters that may reasonably be thought to bear on our independence, and where applicable, related safeguards.

From the matters communicated with those charged with governance, we determine those matters that were of most significance in the audit of 2023 consolidated financial statements and are therefore the key audit matters. We describe these matters in our auditor's report unless law or regulation precludes public disclosure about the matter or when, in extremely rare circumstances, we determine that a matter should not be communicated in our report because the adverse consequences of doing so would reasonably be expected to outweigh the public interest benefits of such communication.

Others

We have audited and expressed an unqualified opinion on the parent-company-only financial statements of the Company as of and for the year then ended December 31, 2023 and 2022.

/s/Cheng, Ching-Piao

/s/Chen, Kuo-Shuai

Ernst & Young Taiwan, R.O.C. March 8th, 2024

Notices to Readers

The accompanying consolidated financial statements are intended only to present the consolidated financial position, results of operations and cash flows in accordance with accounting principles and practices generally accepted in the Republic of China and not those of any other jurisdictions. The standards, procedures and practices to audit such consolidated financial statements are those generally accepted and applied in the Republic of China.

Accordingly, the accompanying consolidated financial statements and report of independent accountants are not intended for use by those who are not informed about the accounting principles or auditing standards generally accepted in the Republic of China, and their applications in practice. As the financial statements are the responsibility of the management, Ernst & Young cannot accept any liability for the use of, or reliance on, the English translation or for any errors or misunderstandings that may derive from the translation.

9

LUXNET CORPORATION AND SUBSIDIARIES

Consolidated Balance Sheets

As of December 31, 2023 and 2022

(Amounts Expressed In Thousands of New Taiwan Dollars)

Assets			As of December 3	31, 2023	As of December	31, 2022
Code	ounts	Notes	Amount	%	Amount	%
	Current assets					
1100	Cash and cash equivalents	4, 6(1)	\$1,832,266	52	\$483,826	23
1170	Accounts receivables, net	4, 6(3), 6(15)	300,474	8	254,402	12
1200	Other receivables	4, 6(15)	25,509	1	14,160	1
1220	Current tax assets	4	870	-	65	-
130x	Inventories	4, 6(4)	559,947	16	467,024	23
1419	Other prepaid expense		3,552	-	3,196	-
1421	Prepayments		1,903	-	6,856	-
1470	Other current assets		2,361		7,499	1
11xx	Total current assets		2,726,882	77	1,237,028	60
	Non-current assets					
1517	Financial assets measured at fair value through	4, 6(2)	131,836	4	126,347	6
	other comprehensive income					
1600	Property, plant and equipment	4, 6(5), 7, 8	654,255	19	706,069	34
1780	Intangible assets	4, 6(6)	874	-	618	-
1900	Other non-current assets	4, 6(7), 6(10)	6,230		2,490	
15xx	Total non-current assets		793,195	23	835,524	40
1xxx	Total Assets		\$3,520,077	100	\$2,072,552	100

LUXNET CORPORATION AND SUBSIDIARIES

Consolidated Balance Sheets (Continued)

As of December 31, 2023 and 2022

(Amounts Expressed In Thousands of New Taiwan Dollars)

	Liabilities and Equity	As of December 3	1, 2023	As of December 3	1, 2022	
Code	Accounts	Notes	Amount	%	Amount	%
	Current liabilities					
2100	Short-term borrowings	4, 6(8)	\$-	-	\$52,821	2
2130	Contract liabilities	4, 6(14)	6,255	-	2,874	-
2170	Accounts payable		362,421	11	302,121	15
2200	Other payables	4, 6(11)	111,895	3	74,771	4
2220	Other payables - related parties	7	820	-	790	-
2399	Other current liabilities		2,700		2,157	
21xx	Total current liabilities		484,091	14	435,534	21
	Non-current liabilities					
2540	Long-term borrowings	4, 6(9), 8	_		220,000	11
25xx	Total non-current liabilities		_		220,000	11
2xxx	Total liabilities		484,091	14	655,534	32
31xx	Equity attributable to shareholders of the parent	4, 6(12)				
3100	Capital					
3110	Common stock		1,408,398	40	1,323,578	64
3200	Capital surplus		1,099,148	31	4,146	-
3300	Retained earnings					
3310	Legal reserve		10,943	-	-	-
3320	Special reserve		20,088	-	-	-
3350	Unappropriated earnings		512,007	15	109,427	5
3400	Other components of equity		(14,598)		(20,133)	(1)
3xxx	Total equity		3,035,986	86	1,417,018	68
3x2x	Total liabilities and equity		\$3,520,077	100	\$2,072,552	100
		1 () ()	1' 1 4 1 6'	. 1		

LUXNET CORPORATION AND SUBSIDIARIES

Consolidated Statements of Comprehensive Income

For the Years Ended December 31, 2023 and 2022

(Amounts Expressed In Thousands of New Taiwan Dollars, Except for Earnings Per Share)

			2023		2022	
	Accounts	Notes	Amount	%	Amount	%
4000	Operating revenues	4, 6(14), 7	\$2,956,487	100	\$1,318,546	100
5000	Operating costs	6(4)	(2,382,737)	(81)	(921,760)	(70)
5900	Gross profit		573,750	19	396,786	30
6000	Operating expenses					
6100	Sales and marketing		(8,595)	-	(10,527)	(1)
6200	General and administrative		(68,242)	(2)	(50,787)	(4)
6300	Research and development		(53,938)	(2)	(66,643)	(5)
6450	Reversal of expected credit losses (expected credit losses)	6(15)	(5)		4,680	1
	Total operating expenses		(130,780)	(4)	(123,277)	(9)
6900	Operating income		442,970	15	273,509	21
7000	Non-operating incomes and expenses	6(17), 7				
7100	Interest income	0(17), 7	8,645	_	3,147	_
7010	Other incomes		608	_	4,193	_
7020	Other gains and losses	7	(5,164)	_	(3,627)	_
7050	Finance costs	ľ	(4,671)	_	(7,086)	(1)
7055	Reversal of expected credit losses	6(15)	-	_	659	-
, , , ,	Total non-operating incomes and expenses		(582)		(2,714)	(1)
						, <u>, , , , , , , , , , , , , , , , , , </u>
7900	Income before income tax		442,388	15	270,795	20
7950	Income tax expense	4, 6(19)	-	-	-	-
8200	Net income		442,388	15	270,795	20
8300	Other comprehensive income (loss)	6(18)				
	Items that not be reclassified subsequently to profit or loss	0(10)				
8311	Remeasurements of defined benefit plans		(928)	_	956	_
8316	Unrealized gain (loss) on equity instruments investment		5,489	_	(190,760)	(14)
	measured at fair value through other comprehensive income		2,		(=> 0,1.00)	(- ')
8300	Total other comprehensive income (loss), net of tax		4,561		(189,804)	(14)
	Total comprehensive income (loss)		446,949	15	80,991	6
07.50		4.6(20)			\$2.05	
	Earnings per share-basic (in NTD)	4, 6(20)	\$3.34		\$2.05	
9850	Earnings per share-diluted (in NTD)	4, 6(20)	\$3.33		\$2.05	
	(The accommonsting notes one on inte		a agus ali data di finan			

LUXNET CORPORATION AND SUBSIDIARIES

Consolidated Statements of Changes in Equity

For the Years Ended December 31, 2023 and 2022

(Amounts Expressed In Thousands of New Taiwan Dollars)

				Equity A	Attributable to S	Shareholders of the	ne Parent			
					Retained Earnii	ngs	Oth	ners		
							Unrealized			
							gains (losses)			
							on equity			
							instruments			
							investment			
							measured at			
						Unappropriat	fair value			
						ed Earnings	through other	Unearned		
		Common	Capital	Legal	Special	(Accumulated	comprehensi	Employee		
		Stock	Surplus	reserve	reserve	deficits)	ve income	Benefit	Total	Total Equity
Code	Items	3100	3200	3310	3320	3350	3420	3490	31XX	3XXX
A1	Balance as of January 1, 2022	\$1,325,115	\$128,386	\$-	\$-	\$(285,203)	\$170,673	\$(2,470)	\$1,336,501	\$1,336,501
C3	Overdue unclaimed cash dividend listed as capital surplus		237						237	237
C11	Capital surplus used to offset accumulated deficits		(122,879)			122,879			-	-
D1	Net income in 2022					270,795			270,795	270,795
D3	Other comprehensive income (loss), net of tax, in 2022					956	(190,760)		(189,804)	(189,804)
D5	Total comprehensive income (loss)			_		271,751	(190,760)		80,991	80,991
T1	Amortization of employee restricted shares							(711)	(711)	(711)
T2	Employee restricted shares for cancellation	(1,537)	(1,598)					3,135		
Z 1	Balance as of December 31, 2022	1,323,578	4,146	-	-	109,427	(20,087)	(46)	1,417,018	1,417,018
	Appropriation and distribution of 2021 earnings:									
B1	Legal reserve appropriated			10,943		(10,943)			-	-
В3	Special reserve appropriated				20,088	(20,088)			-	-
B5	Cash dividends of ordinary share					(7,849)			(7,849)	(7,849)
C3	Overdue unclaimed cash dividend listed as capital surplus		244						244	244
D1	Net income in 2023					442,388			442,388	442,388
D3	Other comprehensive income (loss), net of tax, in 2023					(928)	5,489		4,561	4,561
D5	Total comprehensive income (loss)		244	_		441,460	5,489	_	446,949	446,949
E1	Issuance of ordinary shares	85,000	1,093,546						1,178,546	1,178,546
N1	Share-based payment transaction		1,471						1,471	1,471
T1	Amortization of employee restricted shares							(393)	(393)	(393)
T2	Employee restricted shares for cancellation	(180)	(259)					439		
Z 1	Balance as of December 31, 2023	\$1,408,398	\$1,099,148	\$10,943	\$20,088	\$512,007	\$(14,598)	\$-	\$3,035,986	\$3,035,986

LUXNET CORPORATION AND SUBSIDIARIES

Consolidated Statements of Cash Flows

For the Years Ended December 31, 2023 and 2022

(Amounts Expressed in Thousands of New Taiwan Dollars)

Code	Items	2023	2022	Code	Items	2023	2022
AAAA	Cash flows from operating activities:			BBBB	Cash flows from investing activities:		
A10000	Income before income tax	\$442,388	\$270,795	B02700	Acquisition of property, plant and equipment	(50,859)	(5,848)
A20000	Adjustments:			B02800	Proceeds from disposal of property, plant and equipment	200	3,091
A20010	Income and expense adjustments:			B04500	Acquisition of intangible assets	(1,088)	(2,100)
A20100	Depreciation	93,540	108,368	B06800	Increase (decrease) in other non-current assets	(3,290)	(989)
A20200	Amortization	1,914	2,807	BBBB	Net cash provided by (used in) investing activities	(55,037)	(5,846)
A20300	Expected credit loss (gain)	5	(5,339)				
A20900	Interest expense	4,671	7,086	CCCC	Cash flows from financing activities:		
A21200	Interest income	(8,645)	(3,147)	C00100	Repayments of short-term loans	(52,821)	(35,329)
A21900	Cost of share based payment	1,078	(711)	C01600	Increase in long-term loans	-	220,000
A22500	Loss (gain) on disposal of property, plant and equipment	(182)	(159)	C01700	Repayments of long-term loans	(220,000)	(320,000)
A23700	Impairment loss on non-financial assets	7,227	15,381	C04500	Cash dividends paid	(7,849)	-
A23800	Reversal of impairment loss on non-financial assets	(18)	(27)	C04600	Capital increase by cash	1,181,500	-
A29900	Other - loss related to inventories	60,355	32,015	C09900	Other items - overdue unclaimed cash dividend listed	244	237
A30000	Changes in operating assets and liabilities:				as capital surplus		
A31150	Accounts receivables	(46,077)	(118,095)	CCCC	Net cash provided by (used in) financing activities	901,074	(135,092)
A31180	Other receivables	(10,859)	(7,153)				
A31200	Inventories	(153,278)	(208,612)				
A31230	Prepayments	4,597	(5,250)				
A31240	Other current assets	5,138	(4,439)	EEEE	Increase in cash and cash equivalents	1,348,440	115,101
A32125	Contract liabilities	3,381	(3,700)	E00100	Cash and cash equivalents at beginning of period	483,826	368,725
A32150	Accounts payable	60,300	171,656	E00200	Cash and cash equivalents at end of period	\$1,832,266	\$483,826
A32180	Other payables	35,128	11,679				
A32190	Other payables - related parties	30	790				
A32230	Other current liabilities	543	(3,876)				
A32240	Net defined benefit liabilities	(1,127)	(105)				
A33000	Cash generated from (used in) operations	500,109	259,964				
A33100	Interest received	8,155	3,024				
A33300	-	(5,056)	(6,889)				
A33500	-	(805)	(60)				
AAAA	Net cash provided by (used in) operating activities	502,403	256,039				

LuxNet Corporation and Subsidiaries

Notes to the Consolidated Financial Statements

As of December 31, 2023 and 2022 and for the years then ended

(Amounts Expressed in Thousands of New Taiwan Dollars unless Otherwise Specified)

1. <u>HISTORY AND ORGANIZATION</u>

LuxNet Corporation (referred to "the Company") was incorporated on November 15, 2001, and registered under the Ministry of Economic Affairs, ROC. The address of the Company's registered office is No. 6, Hejiang Road, Zhongli, Taoyuan.

The major business activities of Company and subsidiaries (together referred to as "the Group") were the manufacturing, processing and sale of electronic components and active components for optical communication and the retail sale of electronic materials.

The Company's common shares were publicly listed on the Taipei Exchange ("TPEx") on December 12, 2011.

2. <u>DATE AND PROCEDURE OF AUTHORIZATION OF FINANCIAL STATEMENTS FOR</u> ISSUANCE

The consolidated financial statements of the Company and its subsidiaries ("the Group") for the years ended December 31, 2023 and 2022 were authorized for issue by the board of directors on March 8th, 2024.

3. NEWLY ISSUED OR REVISED STANDARDS AND INTERPRETATIONS

(1) Changes in accounting policies resulting from applying for the first time certain standards and amendments

The Group applied for the first time International Financial Reporting Standards, International Accounting Standards, and Interpretations issued, revised or amended which are recognized by Financial Supervisory Commission ("FSC") and become effective for annual periods beginning on or after January 1, 2023. The adoption of these new standards and amendments had no material impact on the Group.

(2) Standards or interpretations issued, revised or amended, by International Accounting Standards Board ("IASB") which are endorsed by FSC, but not yet adopted by the Group as at the end of the reporting period are listed below.

Items New, Revised or Amended Standards and Interpretations Effective Date
--

LuxNet Corporation and Subsidiaries

Notes to Consolidated Financial Statements - (Continued)

(Amounts Expressed in Thousands of New Taiwan Dollars unless Otherwise Specified)

		iggued by LACD
		issued by IASB
a	Classification of Liabilities as Current or Non-current –	January 1, 2024
	Amendments to IAS 1	
b	Lease Liability in a Sale and Leaseback – Amendments to	January 1, 2024
	IFRS 16	
С	Non-current Liabilities with Covenants - Amendments to	January 1, 2024
	IAS 1	
d	Supplier Finance Arrangements – Amendments to IAS 7 and	January 1, 2024
	IFRS 7	

(a) Classification of Liabilities as Current or Non-current –Amendments to IAS 1

The amendments are the amendments to paragraphs 69-76 of IAS 1 presentation of financial statements and the amended paragraphs related to the classification of liabilities as current or non-current.

(b) Lease Liability in a Sale and Leaseback – Amendments to IFRS 16

The amendments add seller-lessee additional requirements for the sale and leaseback transactions in IFRS 16, thereby supporting the consistent application of the standard.

(c) Non-current Liabilities with Covenants – Amendments to IAS 1

This amendment is intended to improve the provision of information on long-term debt contracts. The description of the contractual provisions to be complied with in the last 12 months of the reporting period does not affect the classification of such liabilities as current or non-current at the end of the reporting period.

(d) Supplier Finance Arrangements – Amendments to IAS 7 and IFRS 7

The amendments introduced additional information of supplier finance arrangements and added disclosure requirements for such arrangements.

The abovementioned standards and interpretations were issued by IASB and endorsed by FSC so that they are applicable for annual periods beginning on or after January 1, 2024. The new or amended standards and interpretations have no material impact on the Group.

English Translation of Consolidated Financial Statements and Footnotes Originally Issued in Chinese LuxNet Corporation and Subsidiaries

Notes to Consolidated Financial Statements - (Continued)

(Amounts Expressed in Thousands of New Taiwan Dollars unless Otherwise Specified)

(3) Standards or interpretations issued, revised or amended, by IASB which are not endorsed by FSC, and not yet adopted by the Group as at the end of the reporting period are listed below.

		Effective Date
Items	New, Revised or Amended Standards and Interpretations	issued by IASB
a	IFRS 10 "Consolidated Financial Statements" and IAS 28	To be determined
	"Investments in Associates and Joint Ventures" - Sale or	by IASB
	Contribution of Assets between an Investor and its	
	Associate or Joint Ventures	
b	IFRS 17 "Insurance Contracts"	January 1, 2023
С	Lack of Exchangeability – Amendments to IAS 21	January 1, 2025

(a) IFRS 10 "Consolidated Financial Statements" and IAS 28 "Investments in Associates and Joint Ventures" – Sale or Contribution of Assets between an Investor and its Associate or Joint Ventures

The amendments address the inconsistency between the requirements in IFRS 10 Consolidated Financial Statements and IAS 28 Investments in Associates and Joint Ventures, in dealing with the loss of control of a subsidiary that is contributed to an associate or a joint venture. IAS 28 restricts gains and losses arising from contributions of non-monetary assets to an associate or a joint venture to the extent of the interest attributable to the other equity holders in the associate or joint ventures. IFRS 10 requires full profit or loss recognition on the loss of control of the subsidiary. IAS 28 was amended so that the gain or loss resulting from the sale or contribution of assets that constitute a business as defined in IFRS 3 between an investor and its associate or joint venture is recognized in full.

IFRS 10 was also amended so that the gains or loss resulting from the sale or contribution of a subsidiary that does not constitute a business as defined in IFRS 3 between an investor and its associate or joint venture is recognized only to the extent of the unrelated investors' interests in the associate or joint venture.

(b) IFRS 17 "Insurance Contracts"

IFRS 17 provides a comprehensive model for insurance contracts, covering all relevant accounting aspects (including recognition, measurement, presentation and disclosure requirements). The core of IFRS 17 is the General (building block) Model, under this model, on initial recognition, an entity shall measure a group of insurance contracts at the total of the

LuxNet Corporation and Subsidiaries

Notes to Consolidated Financial Statements - (Continued)

(Amounts Expressed in Thousands of New Taiwan Dollars unless Otherwise Specified)

fulfilment cash flows and the contractual service margin. The carrying amount of a group of insurance contracts at the end of each reporting period shall be the sum of the liability for remaining coverage and the liability for incurred claims.

Other than the General Model, the standard also provides a specific adaptation for contracts with direct participation features (the Variable Fee Approach) and a simplified approach (Premium Allocation Approach) mainly for short-duration contracts.

IFRS 17 was issued in May 2017 and it was amended in 2020 and 2021. The amendments include deferral of the date of initial application of IFRS 17 by two years to annual beginning on or after January 1, 2023 (from the original effective date of January 1, 2021); provide additional transition reliefs; simplify some requirements to reduce the costs of applying IFRS 17 and revise some requirements to make the results easier to explain. IFRS 17 replaces an interim Standard – IFRS 4 Insurance Contracts – from annual reporting periods beginning on or after January 1, 2023.

(c) Lack of Exchangeability – Amendments to IAS 21

This amendment clarifies the inter-currency convertibility and non-convertibility, and how the exchange rate is determined when the currency lacks convertibility, and adds additional disclosure requirements in the event of currency non-convertibility. These amendments shall be applicable for fiscal years beginning after January 1, 2025 of the Republic of China

The above mentioned standards and interpretations issued by IASB have not yet endorsed by FSC at the date when the Group's financial statements were authorized for issue, the local effective dates are to be determined by FSC. The Group assesses all standards and interpretations have no material impact on the Group.

4. SUMMARY OF SIGNIFICANT ACCOUNTING POLICIES

(1) Statement of compliance

The consolidated financial statements for the years ended December 31, 2023 and 2022 have been prepared in accordance with the Regulations Governing the Preparation of Financial Reports by Securities Issuers ("the Regulations") and International Financial Reporting Standards, International Accounting Standards, and Interpretations developed by the International Financial Reporting Interpretations Committee or the former Standing

LuxNet Corporation and Subsidiaries

Notes to Consolidated Financial Statements - (Continued)

(Amounts Expressed in Thousands of New Taiwan Dollars unless Otherwise Specified)

Interpretations Committee as endorsed by the FSC.

(2) Basis of preparation

The consolidated financial statements have been prepared on a historical cost basis, except for financial instruments that have been measured at fair value. The consolidated financial statements are presented in thousands of New Taiwan Dollars ("NT\$") unless otherwise specified.

(3) Basis of consolidation

Preparation principle of consolidated financial statements

Control is achieved when the Group is exposed, or has rights, to variable returns from its involvement with the investee and has the ability to affect those returns through its power over the investee. Specifically, the Group controls an investee if and only if the Group has:

- (a) Power over the investee (i.e. existing rights that give it the current ability to direct the relevant activities of the investee)
- (b) Exposure, or rights, to variable returns from its involvement with the investee, and
- (c) The ability to use its power over the investee to affect its returns

When the Group has less than a majority of the voting or similar rights of an investee, the Group considers all relevant facts and circumstances in assessing whether it has power over an investee, including:

- (a) The contractual arrangement with the other vote holders of the investee
- (b) Rights arising from other contractual arrangements
- (c) The Company's voting rights and potential voting rights

The Group re-assesses whether or not it controls an investee if facts and circumstances indicate that there are changes to one or more of the three elements of control.

Subsidiaries are fully consolidated from the acquisition date, being the date on which the Group obtains control, and continue to be consolidated until the date that such control ceases. The financial statements of the subsidiaries are prepared for the same reporting period as the parent company, using uniform accounting policies. All intra-group balances, income and expenses,

LuxNet Corporation and Subsidiaries

Notes to Consolidated Financial Statements - (Continued)

(Amounts Expressed in Thousands of New Taiwan Dollars unless Otherwise Specified)

unrealized gains and losses and dividends resulting from intra-group transactions are eliminated in full.

A change in the ownership interest of a subsidiary, without a change of control, is accounted for as an equity transaction.

Total comprehensive income of the subsidiaries is attributed to the owners of the parent and to the NCIs even if this results in a deficit balance of the NCIs.

If the Group loses control of a subsidiary, it:

- (a) Derecognizes the assets (including goodwill) and liabilities of the subsidiary;
- (b) Derecognizes the carrying amount of any non-controlling interest;
- (c) Recognizes the fair value of the consideration received;
- (d) recognizes the fair value of any investment retained;
- (e) reclassifies the parent's share of components previously recognized in other comprehensive income to profit or loss, or transfer directly to retained earnings if required by other IFRSs; and
- (f) recognizes the resulting difference in profit or loss.

The consolidated entities are listed as follows:

			Percentage of	ownership (%)
			As	s of
Investor	Subsidiary	Main businesses	Dec. 31, 2023	Dec. 31, 2022
The Company	Toplight Corporation	Holding Company	100%	100%
Toplight Corporation	Toptrans Corporation Limited	Holding Company	100%	100%

(4) Foreign currency transactions

The Group's consolidated financial statements are presented in New Taiwan Dollar, which is the parent company's functional currency. Each entity in the Group determines its own functional currency and items included in the financial statements of each entity are measured using that functional currency.

LuxNet Corporation and Subsidiaries

Notes to Consolidated Financial Statements - (Continued)

(Amounts Expressed in Thousands of New Taiwan Dollars unless Otherwise Specified)

Transactions in foreign currencies are initially recorded by the Group entities at their respective functional currency rates prevailing at the date of the transaction. At the reporting date, monetary items denominated in foreign currencies are retranslated at the prevailing functional currency closing rate of exchange; non-monetary items measured at fair value in a foreign currency are retranslated using the exchange rates at the date when the fair value is determined; and non-monetary items measured at historical cost in a foreign currency are translated using the exchange rates as at the dates of the initial transactions.

All exchange differences arising from the settlement or translation of monetary items are taken to profit or loss in the period in which they arise, except for the following:

- (a) Exchange differences arising from foreign currency borrowings for an acquisition of a qualifying asset to the extent that they are regarded as an adjustment to interest costs are included in the borrowing costs that are eligible for capitalization.
- (b) Foreign currency items within the scope of IFRS 9 Financial Instruments are accounted for based on the accounting policy for financial instruments.
- (c) Exchange differences arising on a monetary item that forms part of a reporting entity's net investment in a foreign operation is recognized initially in other comprehensive income and reclassified from equity to profit or loss on disposal of the net investment.

When a gain or loss on a non-monetary item is recognized in other comprehensive income, any exchange component of that gain or loss is recognized in other comprehensive income. When a gain or loss on a non-monetary item is recognized in profit or loss, any exchange component of that gain or loss is recognized in profit or loss.

(5) Translation of financial statements in foreign currency

The assets and liabilities of foreign operations are translated into NT\$ at the closing rate of exchange prevailing at the reporting date and their income and expenses are translated at an average rate for the period. The exchange differences arising on the translation are recognized in other comprehensive income. On the disposal of a foreign operation, the cumulative amount of the exchange differences relating to that foreign operation, recognized in other comprehensive income and accumulated in the separate component of equity, is reclassified from equity to profit or loss when the gain or loss on disposal is recognized.

LuxNet Corporation and Subsidiaries

Notes to Consolidated Financial Statements - (Continued)

(Amounts Expressed in Thousands of New Taiwan Dollars unless Otherwise Specified)

On the partial disposal of a subsidiary that includes a foreign operation that does not result in a loss of control, the proportionate share of the cumulative amount of the exchange differences recognized in other comprehensive income is re-attributed to the non-controlling interests in that foreign operation. In partial disposal of an associate or joint arrangement that includes a foreign operation that does not result in a loss of significant influence or joint control, only the proportionate share of the cumulative amount of the exchange differences recognized in other comprehensive income is reclassified to profit or loss.

Any goodwill and fair value adjustments to the carrying amounts of assets and liabilities arising on the acquisition of a foreign operation are treated as assets and liabilities of the foreign operation and expressed in its functional currency.

(6) Current and non-current distinction

An asset is classified as current when:

- (a) The Group expects to realize the asset, or intends to sell or consume it, in its normal operating cycle.
- (b) The Group holds the asset primarily for the purpose of trading.
- (c) The Group expects to realize the asset within twelve months after the reporting period.
- (d) The asset is cash or cash equivalent, unless the asset is restricted from being exchanged or used to settle a liability for at least twelve months after the reporting period.

All other assets are classified as non-current.

A liability is classified as current when:

- (a) The Group expects to settle the liability in its normal operating cycle.
- (b) The Group holds the liability primarily for the purpose of trading.
- (c) The liability is due to be settled within twelve months after the reporting period.
- (d) The Group does not have an unconditional right to defer settlement of the liability for at least twelve months after the reporting period. Terms of a liability that could, at the option of the counterparty, result in its settlement by the issue of equity instruments do not affect its classification.

All other liabilities are classified as non-current.

LuxNet Corporation and Subsidiaries

Notes to Consolidated Financial Statements - (Continued)

(Amounts Expressed in Thousands of New Taiwan Dollars unless Otherwise Specified)

(7) Cash and cash equivalents

Cash and cash equivalents comprise cash on hand, demand deposits and short-term, highly liquid

time deposits (including ones that have maturity within 3 months) or investments that are readily

convertible to known amounts of cash and which are subject to an insignificant risk of changes in

value.

(8) Financial instruments

Financial assets and financial liabilities are recognized when the Group becomes a party to the

contractual provisions of the instrument.

Financial assets and financial liabilities within the scope of IFRS 9 Financial Instruments are

recognized initially at fair value plus or minus, in the case of investments not at fair value through

profit or loss, directly attributable transaction costs.

(a) Financial instruments: Recognition and Measurement

The Group accounts for regular way purchases or sales of financial assets on the trade date.

The Group classified financial assets as subsequently measured at amortized cost, fair value

through other comprehensive income or fair value through profit or loss considering both

factors below:

A.the Group's business model for managing the financial assets and;

B.the contractual cash flow characteristics of the financial asset.

Financial assets measured at amortized cost

A financial asset is measured at amortized cost if both of the following conditions are met and

presented as note receivables, trade receivables financial assets measured at amortized cost

and other receivables, etc., on the balance sheet as at the reporting date:

A. the financial asset is held within a business model whose objective is to hold financial

assets in order to collect contractual cash flows and;

B. the contractual terms of the financial asset give rise on specified dates to cash flows that are

solely payments of principal and interest on the principal amount outstanding.

23

LuxNet Corporation and Subsidiaries

Notes to Consolidated Financial Statements - (Continued)

(Amounts Expressed in Thousands of New Taiwan Dollars unless Otherwise Specified)

Such financial assets are subsequently measured at amortized cost (the amount at which the financial asset is measured at initial recognition minus the principal repayments, plus or minus the cumulative amortization using the effective interest method of any difference between the initial amount and the maturity amount and adjusted for any loss allowance) and is not part of a hedging relationship. A gain or loss is recognized in profit or loss when the financial asset is derecognized, through the amortization process or in order to recognize the impairment gains or losses.

Interest revenue is calculated by using the effective interest method. This is calculated by applying the effective interest rate to the gross carrying amount of a financial asset except for:

- A. Purchased or originated credit-impaired financial assets. For those financial assets, the Group applies the credit-adjusted effective interest rate to the amortized cost of the financial asset from initial recognition.
- B. Financial assets that are not purchased or originated credit-impaired financial assets but subsequently have become credit-impaired financial assets. For those financial assets, the Group applies the effective interest rate to the amortized cost of the financial asset in subsequent reporting periods.

Financial asset measured at fair value through other comprehensive income

A financial asset is measured at fair value through other comprehensive income if both of the following conditions are met:

- A. the financial asset is held within a business model whose objective is achieved by both collecting contractual cash flows and selling financial assets and;
- B. the contractual terms of the financial asset give rise on specified dates to cash flows that are solely payments of principal and interest on the principal amount outstanding.

Recognition of gain or loss on a financial asset measured at fair value through other comprehensive income are described below:

A. A gain or loss on a financial asset measured at fair value through other comprehensive income recognized in other comprehensive income, except for impairment gains or losses and foreign exchange gains and losses, until the financial asset is derecognized or reclassified.

LuxNet Corporation and Subsidiaries

Notes to Consolidated Financial Statements - (Continued)

(Amounts Expressed in Thousands of New Taiwan Dollars unless Otherwise Specified)

- B. When the financial asset is derecognized the cumulative gain or loss previously recognized in other comprehensive income is reclassified from equity to profit or loss as a reclassification adjustment.
- C. Interest revenue is calculated by using the effective interest method. This is calculated by applying the effective interest rate to the gross carrying amount of a financial asset except for:
 - i. Purchased or originated credit-impaired financial assets. For those financial assets, the Group applies the credit-adjusted effective interest rate to the amortized cost of the financial asset from initial recognition.
 - ii. Financial assets that are not purchased or originated credit-impaired financial assets but subsequently have become credit-impaired financial assets. For those financial assets, the Group applies the effective interest rate to the amortized cost of the financial asset in subsequent reporting periods.

Besides, for certain equity investments within the scope of IFRS 9 that is neither held for trading nor contingent consideration recognized by an acquirer in a business combination to which IFRS 3 applies, the Group made an irrevocable election to present the changes of the fair value in other comprehensive income at initial recognition. Amounts presented in other comprehensive income shall not be subsequently transferred to profit or loss (when disposal of such equity instrument, its cumulated amount included in other components of equity is transferred directly to the retained earnings) and these investments should be presented as financial assets measured at fair value through other comprehensive income on the balance sheet. Dividends on such investment are recognized in profit or loss unless the dividends clearly represent a recovery of part of the cost of investment.

Financial asset measured at fair value through profit or loss

Financial assets were classified as measured at amortized cost or measured at fair value through other comprehensive income based on aforementioned criteria. All other financial assets were measured at fair value through profit or loss and presented on the balance sheet as financial assets measured at fair value through profit or loss.

Such financial assets are measured at fair value, the gains or losses resulting from

LuxNet Corporation and Subsidiaries

Notes to Consolidated Financial Statements - (Continued)

(Amounts Expressed in Thousands of New Taiwan Dollars unless Otherwise Specified)

remeasurement is recognized in profit or loss which includes any dividend or interest received on such financial assets.

(b) Impairment of financial assets

The Group is recognized a loss allowance for expected credit losses on debt instrument investments measured at fair value through other comprehensive income and financial asset measured at amortized cost. The loss allowance on debt instrument investments measured at fair value through other comprehensive income is recognized in other comprehensive income and not reduce the carrying amount in the statement of financial position.

The Group measures expected credit losses of a financial instrument in a way that reflects:

- A. an unbiased and probability-weighted amount that is determined by evaluating a range of possible outcomes;
- B. the time value of money; and
- C. the reasonable and supportable information that is available without undue cost or effort at the reporting date about past events, current conditions and forecasts of future economic conditions.

The loss allowance is measures as follows:

- A. At an amount equal to 12-month expected credit losses: the credit risk on a financial asset has not increased significantly since initial recognition or the financial asset is determined to have low credit risk at the reporting date. In addition, the Group measures the loss allowance at an amount equal to lifetime expected credit losses in the previous reporting period, but determines at the current reporting date that the credit risk on a financial asset has increased significantly since initial recognition is no longer met.
- B. At an amount equal to the lifetime expected credit losses: the credit risk on a financial asset has increased significantly since initial recognition or financial asset that is purchased or originated credit-impaired financial asset.
- C. For trade receivables or contract assets arising from transactions within the scope of IFRS 15, the Group measures the loss allowance at an amount equal to lifetime expected credit losses.

LuxNet Corporation and Subsidiaries

Notes to Consolidated Financial Statements - (Continued)

(Amounts Expressed in Thousands of New Taiwan Dollars unless Otherwise Specified)

D. For lease receivables arising from transactions within the scope of IFRS 16, the Group measures the loss allowance at an amount equal to lifetime expected credit losses.

At each reporting date, the Group needs to assess whether the credit risk on a financial asset has increased significantly since initial recognition by comparing the risk of a default occurring at the reporting date and the risk of default occurring at initial recognition. Please refer to Note 12 for further details on credit risk.

(c) Derecognition of financial assets

A financial asset is derecognized when:

- i. The rights to receive cash flows from the asset have expired.
- ii. The Group has transferred the asset and substantially all the risks and rewards of the asset have been transferred.
- iii. The Group has neither transferred nor retained substantially all the risks and rewards of the asset but has transferred control of the asset.

On derecognition of a financial asset in its entirety, the difference between the carrying amount and the consideration received or receivable including any cumulative gain or loss that had been recognized in other comprehensive income, is recognized in profit or loss.

(d) Financial liabilities and equity

<u>Classification between liabilities or equity</u>

The Group classifies the instrument issued as a financial liability or an equity instrument in accordance with the substance of the contractual arrangement and the definitions of a financial liability and an equity instrument.

Equity instruments

An equity instrument is any contract that evidences a residual interest in the assets of an entity after deducting all its liabilities. The transaction costs of an equity transaction are accounted for as a deduction from equity (net of any related income tax benefit) to the extent they are incremental costs directly attributable to the equity transaction that otherwise would have been avoided.

LuxNet Corporation and Subsidiaries

Notes to Consolidated Financial Statements - (Continued)

(Amounts Expressed in Thousands of New Taiwan Dollars unless Otherwise Specified)

Financial liabilities

Financial liabilities within the scope of IFRS 9 Financial Instruments are classified as

financial liabilities at fair value through profit or loss or financial liabilities measured at

amortized cost upon initial recognition.

Financial liabilities at fair value through profit or loss

Financial liabilities at fair value through profit or loss include financial liabilities held for

trading and financial liabilities designated as at fair value through profit or loss. A financial

liability is classified as held for trading if:

i. it is acquired or incurred principally for the purpose of selling or repurchasing it in the near

term;

ii. on initial recognition it is part of a portfolio of identified financial instruments that are

managed together and for which there is evidence of a recent actual pattern of short-term

profit-taking; or

iii. it is a derivative (except for a derivative that is a financial guarantee contract or a

designated and effective hedging instrument).

If a contract contains one or more embedded derivatives, the entire hybrid (combined)

contract may be designated as a financial liability at fair value through profit or loss; or a

financial liability may be designated as at fair value through profit or loss when doing so

results in more relevant information, because either:

i. it eliminates or significantly reduces a measurement or recognition inconsistency; or

ii. a group of financial liabilities or financial assets and financial liabilities is managed and its

performance is evaluated on a fair value basis, in accordance with a documented risk

management or investment strategy, and information about the group is provided

internally on that basis to the key management personnel.

Gains or losses on the subsequent measurement of liabilities at fair value through profit or

losses including interest paid are recognized in profit or loss.

Financial liabilities at amortized cost

Financial liabilities measured at amortized cost include interest bearing loans and borrowings

28

LuxNet Corporation and Subsidiaries

Notes to Consolidated Financial Statements - (Continued)

(Amounts Expressed in Thousands of New Taiwan Dollars unless Otherwise Specified)

that are subsequently measured using the effective interest rate method after initial recognition. Gains and losses are recognized in profit or loss when the liabilities are derecognized as well as through the effective interest rate method amortization process.

Amortized cost is calculated by taking into account any discount or premium on acquisition and fees or transaction costs.

Derecognition of financial liabilities

A financial liability is derecognized when the obligation under the liability is discharged or cancelled or expires.

When an existing financial liability is replaced by another from the same lender on substantially different terms, or the terms of an existing liability are substantially modified (whether or not attributable to the financial difficulty of the debtor), such an exchange or modification is treated as a derecognition of the original liability and the recognition of a new liability, and the difference in the respective carrying amounts and the consideration paid, including any non-cash assets transferred or liabilities assumed, is recognized in profit or loss.

(e) Offsetting of financial instruments

Financial assets and financial liabilities are offset and the net amount reported in the balance sheet if, and only if, there is a currently enforceable legal right to offset the recognized amounts and there is an intention to settle on a net basis or to realize the assets and settle the liabilities simultaneously.

(9) Fair value measurement

Fair value is the price that would be received to sell an asset or paid to transfer a liability in an orderly transaction between market participants at the measurement date. The fair value measurement is based on the presumption that the transaction to sell the asset or transfer the liability takes place either:

- (a) In the principal market for the asset or liability, or
- (b) In the absence of a principal market, in the most advantageous market for the asset or liability

LuxNet Corporation and Subsidiaries

Notes to Consolidated Financial Statements - (Continued)

(Amounts Expressed in Thousands of New Taiwan Dollars unless Otherwise Specified)

The principal or the most advantageous market must be accessible to by the Group.

The fair value of an asset or a liability is measured using the assumptions that market participants would use when pricing the asset or liability, assuming that market participants in their economic best interest.

A fair value measurement of a non-financial asset takes into account a market participant's ability to generate economic benefits by using the asset in its highest and best use or by selling it to another market participant that would use the asset in its highest and best use.

The Group uses valuation techniques that are appropriate in the circumstances and for which sufficient data are available to measure fair value, maximizing the use of relevant observable inputs and minimizing the use of unobservable inputs.

(10) Inventories

Inventories are valued at lower of cost or net realizable value item by item.

Costs incurred in bringing each inventory to its present location and condition are accounted for as follows:

Raw materials – At actual purchase cost, using the weighted average method.

Finished goods and work in progress – Cost of direct materials and labor and a proportion of manufacturing overheads based on normal operating capacity but excluding borrowing costs.

Net realizable value is the estimated selling price in the ordinary course of business, less estimated costs of completion and the estimated costs necessary to make the sale.

Rendering of services is accounted in accordance with IFRS 15 but not within the scoping of inventories.

(11) Property, plant and equipment

Property, plant and equipment are stated at cost, net of accumulated depreciation and accumulated impairment losses, if any. Such cost includes the cost of dismantling and removing the item and restoring the site on which it is located and borrowing costs for

LuxNet Corporation and Subsidiaries

Notes to Consolidated Financial Statements - (Continued)

(Amounts Expressed in Thousands of New Taiwan Dollars unless Otherwise Specified)

construction in progress if the recognition criteria are met. Each part of an item of property, plant and equipment with a cost that is significant in relation to the total cost of the item is depreciated separately. When significant parts of property, plant and equipment are required to be replaced in intervals, the Group recognized such parts as individual assets with specific useful lives and depreciation, respectively. The carrying amount of those parts that are replaced is derecognized in accordance with the derecognition provisions of IAS 16 "*Property, plant and equipment*". When a major inspection is performed, its cost is recognized in the carrying amount of the plant and equipment as a replacement if the recognition criteria are satisfied. All other repair and maintenance costs are recognized in profit or loss as incurred.

Depreciation is calculated on a straight-line basis over the estimated economic lives of the following assets:

Buildings 3 to 50 years

Machinery and equipment 1 to 10 years

Office equipment 5 to 10 years

Other equipment 3 years

An item of property, plant and equipment or any significant part initially recognized is derecognized upon disposal or when no future economic benefits are expected from its use or disposal. Any gain or loss arising on derecognition of the asset is recognized in profit or loss.

The residual values, useful lives and methods of depreciation of property, plant and equipment are reviewed at each financial year end and adjusted prospectively, if appropriate.

(12) Leases

The Group assesses whether the contract is, or contains, a lease. A contract is, or contains, a lease if the contract conveys the right to control the use of an identified asset for a period of time in exchange for consideration. To assess whether a contract conveys the right to control the use of an identified asset for a period of time, the Group assesses whether, throughout the period of use, has both of the following:

- (a) the right to obtain substantially all of the economic benefits from use of the identified asset; and
- (b) the right to direct the use of the identified asset.

LuxNet Corporation and Subsidiaries

Notes to Consolidated Financial Statements - (Continued)

(Amounts Expressed in Thousands of New Taiwan Dollars unless Otherwise Specified)

For a contract that is, or contains, a lease, the Group accounts for each lease component within the contract as a lease separately from non-lease components of the contract. For a contract that contains a lease component and one or more additional lease or non-lease components, the Group allocates the consideration in the contract to each lease component on the basis of the relative stand-alone price of the lease component and the aggregate stand-alone price of the non-lease components. The relative stand-alone price of lease and non-lease components shall be determined on the basis of the price the lessor, or a similar supplier, would charge the Group for that component, or a similar component, separately. If an observable stand-alone price is not readily available, the Group estimates the stand-alone price, maximising the use of observable information.

Group as a lessee

Except for leases that meet and elect short-term leases or leases of low-value assets, the Group recognizes right-of-use asset and lease liability for all leases which the Group is the lessee of those lease contracts.

At the commencement date, the Group measures the lease liability at the present value of the lease payments that are not paid at that date. The lease payments discount using the interest rate implicit in the lease, if that rate can be readily determined. If that rate cannot be readily determined, the Group uses it's incremental borrowing rate. At the commencement date, the lease payments included in the measurement of the lease liability comprise the following payments for the right to use the underlying asset during the lease term that are not paid at the commencement date:

- (a) fixed payments (including in-substance fixed payments), less any lease incentives receivable;
- (b) variable lease payments that depend on an index or a rate, initially measured using the index or rate as at the commencement date;
- (c) amounts expected to be payable by the lessee under residual value guarantees;
- (d) the exercise price of a purchase option if the Group is reasonably certain to exercise that option; and
- (e) payments of penalties for terminating the lease, if the lease term reflects the lessee exercising an option to terminate the lease.

After the commencement date, the Group measures the lease liability on an amortised cost basis, which is increasing the carrying amount to reflect interest on the lease liability by using

LuxNet Corporation and Subsidiaries

Notes to Consolidated Financial Statements - (Continued)

(Amounts Expressed in Thousands of New Taiwan Dollars unless Otherwise Specified)

an effective interest method; and reducing the carrying amount to reflect the lease payments made.

At the commencement date, the Group measures the right-of-use asset at cost. The cost of the right-of-use asset comprises:

- (a) the amount of the initial measurement of the lease liability;
- (b) any lease payments made at or before the commencement date, less any lease incentives received;
- (c) any initial direct costs incurred by the lessee; and
- (d) an estimate of costs to be incurred by the lessee in dismantling and removing the underlying asset, restoring the site on which it is located or restoring the underlying asset to the condition required by the terms and conditions of the lease.

For subsequent measurement of the right-of-use asset, the Group measures the right-of-use asset at cost less any accumulated depreciation and any accumulated impairment losses. That is, the Group measures the right-of-use applying a cost model.

If the lease transfers ownership of the underlying asset to the Group by the end of the lease term or if the cost of the right-of-use asset reflects that the Group will exercise a purchase option, the Group depreciates the right-of-use asset from the commencement date to the end of the useful life of the underlying asset. Otherwise, the Group depreciates the right-of-use asset from the commencement date to the earlier of the end of the useful life of the right-of-use asset or the end of the lease term.

The Group applies IAS 36 "Impairment of Assets" to determine whether the right-of-use asset is impaired and to account for any impairment loss identified.

Except for leases that meet and elect short-term leases or leases of low-value assets, the Group presents right-of-use assets and lease liabilities in the balance sheet and separately presents lease-related interest expense and depreciation charge in the statements' comprehensive income.

For short-term leases or leases of low-value assets, the Group elects to recognize the lease payments associated with those leases as an expense on either a straight-line basis over the lease term or another systematic basis.

LuxNet Corporation and Subsidiaries

Notes to Consolidated Financial Statements - (Continued)

(Amounts Expressed in Thousands of New Taiwan Dollars unless Otherwise Specified)

(13) Intangible assets

Intangible assets acquired separately are measured on initial recognition at cost. The cost of intangible assets acquired in a business combination is its fair value as at the date of acquisition. Following initial recognition, intangible assets are carried at cost less any accumulated amortization and accumulated impairment losses, if any. Internally generated intangible assets, excluding capitalized development costs, are not capitalized and expenditure is reflected in profit or loss for the year in which the expenditure is incurred.

The useful lives of intangible assets are assessed as either finite or indefinite.

Intangible assets with finite lives are amortized over the useful economic life and assessed for impairment whenever there is an indication that the intangible asset may be impaired. The amortization period and the amortization method for an intangible asset with a finite useful life is reviewed at least at the end of each financial year. Changes in the expected useful life or the expected pattern of consumption of future economic benefits embodied in the asset is accounted for by changing the amortization period or method, as appropriate, and are treated as changes in accounting estimates.

Intangible assets with indefinite useful lives are not amortized, but are tested for impairment annually, either individually or at the cash-generating unit level. The assessment of indefinite life is reviewed annually to determine whether the indefinite life continues to be supportable. If not, the change in useful life from indefinite to finite is made on a prospective basis.

Gains or losses arising from derecognition of an intangible asset are measured as the difference between the net disposal proceeds and the carrying amount of the asset and are recognized in profit or loss when the asset is derecognized.

A summary of the policies information applied to the Group's intangible assets is as follows:

	Cost of Computer Software
Useful life	1 to 5 years
Amortization method used	Amortized on a straight- line basis over the estimated useful life
Internally generated or acquired	Acquired

(14) Impairment of non-financial assets

The Group assesses at the end of each reporting period whether there is any indication that an

LuxNet Corporation and Subsidiaries

Notes to Consolidated Financial Statements - (Continued)

(Amounts Expressed in Thousands of New Taiwan Dollars unless Otherwise Specified)

asset in the scope of IAS 36 *Impairment of Assets* may be impaired. If any such indication exists, or when annual impairment testing for an asset is required, the Group estimates the asset's recoverable amount. An asset's recoverable amount is the higher of an asset's or cash-generating unit's ("CGU") fair value less costs to sell and its value in use and is determined for an individual asset, unless the asset does not generate cash inflows that are largely independent of those from other assets or groups of assets. Where the carrying amount of an asset or CGU exceeds its recoverable amount, the asset is considered impaired and is written down to its recoverable amount.

For assets excluding goodwill, an assessment is made at each reporting date as to whether there is any indication that previously recognized impairment losses may no longer exist or may have decreased. If such indication exists, the Group estimates the asset's or cash-generating unit's recoverable amount. A previously recognized impairment loss is reversed only if there has been an increase in the estimated service potential of an asset which in turn increases the recoverable amount. However, the reversal is limited so that the carrying amount of the asset does not exceed its recoverable amount, nor exceed the carrying amount that would have been determined, net of depreciation, had no impairment loss been recognized for the asset in prior years.

A cash generating unit, or groups of cash-generating units, to which goodwill has been allocated is tested for impairment annually at the same time, irrespective of whether there is any indication of impairment. If an impairment loss is to be recognized, it is first allocated to reduce the carrying amount of any goodwill allocated to the cash generating unit (group of units), then to the other assets of the unit (group of units) pro rata on the basis of the carrying amount of each asset in the unit (group of units). Impairment losses relating to goodwill cannot be reversed in future periods for any reason.

An impairment loss of continuing operations or a reversal of such impairment loss is recognized in profit or loss.

(15) Revenue recognition

The Group's revenue arising from contracts with customers are primarily related to sale of goods and rendering of services. The accounting policies are explained as follow:

Sale of goods

The Group mainly manufactures and sells of its products. Sales are recognized when control of

LuxNet Corporation and Subsidiaries

Notes to Consolidated Financial Statements - (Continued)

(Amounts Expressed in Thousands of New Taiwan Dollars unless Otherwise Specified)

the goods is transferred to the customer and the goods are delivered to the customers. The main product of the Group is active components for optical communication and modules and revenue is recognized based on the consideration stated in the contract. The remaining sales transactions are usually accompanied by volume discounts (based on the accumulated total sales amount for a specified period). Therefore, revenue from these sales is recognized based on the price specified in the contract, net of the estimated volume discounts. The Group estimates the discounts using the expected value method based on historical experiences. Revenue is only recognized to the extent that it is highly probable that a significant reversal in the amount of cumulative revenue recognized will not occur and when the uncertainty associated with the variable consideration is subsequently resolved. During the period specified in the contract, refund liability is recognized for the expected volume discounts.

The credit period of the Group's sale of goods is from 30 to 105 days. For most of the contracts, when the Group transfers the goods to customers and has a right to an amount of consideration that is unconditional, these contracts are recognized as account receivables. The Group usually collects the payments shortly after transfer of goods to customers; therefore, there is no significant financing component to the contract. For some of the contracts, the Group has transferred the goods to customers but does not has a right to an amount of consideration that is unconditional, these contacts should be presented as contract assets. Besides, in accordance with IFRS 9, the Group measures the loss allowance for a contract asset at an amount equal to the lifetime expected credit losses.

(16) Borrowing costs

Borrowing costs directly attributable to the acquisition, construction or production of an asset that necessarily takes a substantial period of time to get ready for its intended use or sale are capitalized as part of the cost of the respective assets. All other borrowing costs are expensed in the period they occur. Borrowing costs consist of interest and other costs that an entity incurs in connection with the borrowing of funds.

(17) Government grants

Government grants are recognized where there is reasonable assurance that the grant will be received and all attached conditions will be complied with. Where the grant relates to an asset, it is recognized as deferred income and released to income in equal amounts over the expected useful life of the related asset. When the grant relates to an expense item, it is recognized as income over the period necessary to match the grant on a systematic basis to the costs that it is

LuxNet Corporation and Subsidiaries

Notes to Consolidated Financial Statements - (Continued)

(Amounts Expressed in Thousands of New Taiwan Dollars unless Otherwise Specified)

intended to compensate.

Where the Group receives non-monetary grants, the asset and the grant are recorded gross at nominal amounts and released to the statement of comprehensive income over the expected useful life and pattern of consumption of the benefit of the underlying asset by equal annual installments. Where loans or similar assistance are provided by governments or related institutions with an interest rate below the current applicable market rate, the effect of this favorable interest is regarded as additional government grant.

(18) Post-employment benefits

All regular employees of the Company are entitled to pension plans that are managed by an independently administered pension fund committee. Fund assets are deposited under the committee's name in the specific bank account and hence, not associated with the Company. Therefore, fund assets are not included in the Group's consolidated financial statements. Pension benefits for employees of the overseas subsidiaries and the branches are provided in accordance with the respective local regulations.

For the defined contribution plan, the Company will make a monthly contribution of no less than 6% of the monthly wages of the employees subject to the plan. The Company recognizes expenses for the defined contribution plan in the period in which the contribution becomes due. Overseas subsidiaries and branches make contribution to the plan based on the requirements of local regulations and the contribution is expensed as incurred.

Post-employment benefit plan that is classified as a defined benefit plan uses the Projected Unit Credit Method to measure its obligations and costs based on actuarial assumptions. Re-measurements, comprising of the effect of the actuarial gains and losses, the effect of the asset ceiling (excluding net interest) and the return on plan assets, excluding net interest, are recognized as other comprehensive income with a corresponding debit or credit to retained earnings in the period in which they occur. Past service costs are recognized in profit or loss on the earlier of:

- (a) the date of the plan amendment or curtailment, and
- (b) the date that the Group recognizes restructuring-related costs

Net interest is calculated by applying the discount rate to the net defined benefit liability or asset, both as determined at the start of the annual reporting period, taking account of any

LuxNet Corporation and Subsidiaries

Notes to Consolidated Financial Statements - (Continued)

(Amounts Expressed in Thousands of New Taiwan Dollars unless Otherwise Specified)

changes in the net defined benefit liability (asset) during the period as a result of contribution and benefit payment.

(19) Share-based payment transactions

The cost of equity-settled transactions between the Group and its subsidiaries is recognized based on the fair value of the equity instruments granted. The fair value of the equity instruments is determined by using an appropriate pricing model.

The cost of equity-settled transactions is recognized, together with a corresponding increase in other capital reserves in equity, over the period in which the performance and/or service conditions are fulfilled. The cumulative expense recognized for equity-settled transactions at each reporting date until the vesting date reflects the extent to which the vesting period has expired and the Group's best estimate of the number of equity instruments that will ultimately vest. The income statement expense or credit for a period represents the movement in cumulative expense recognized as at the beginning and end of that period.

No expense is recognized for awards that do not ultimately vest, except for equity-settled transactions where vesting is conditional upon a market or non-vesting condition, which are treated as vesting irrespective of whether or not the market or non-vesting condition is satisfied, provided that all other performance and/or service conditions are satisfied.

Where the terms of an equity-settled transaction award are modified, the minimum expense recognized is the expense as if the terms had not been modified, if the original terms of the award are met. An additional expense is recognized for any modification that increases the total fair value of the share-based payment transaction, or is otherwise beneficial to the employee as measured at the date of modification.

Where an equity-settled award is cancelled, it is treated as if it vested on the date of cancellation, and any expense not yet recognized for the award is recognized immediately. This includes any award where non-vesting conditions within the control of either the entity or the employee are not met. However, if a new award is substituted for the cancelled award, and designated as a replacement award on the date that it is granted, the cancelled and new awards are treated as if they were a modification of the original award, as described in the previous paragraph.

The dilutive effect of outstanding options is reflected as additional share dilution in the

LuxNet Corporation and Subsidiaries

Notes to Consolidated Financial Statements - (Continued)

(Amounts Expressed in Thousands of New Taiwan Dollars unless Otherwise Specified)

computation of diluted earnings per share.

The cost of restricted stocks issued is recognized as salary expense based on the fair value of the equity instruments on the grant date, together with a corresponding increase in other capital reserves in equity, over the vesting period. The Group recognized unearned employee salary which is a transitional contra equity account; the balance in the account will be recognized as salary expense over the passage of vesting period.

(20) Income taxes

Income tax expense (benefit) is the aggregate amount included in the determination of profit or loss for the period in respect of current tax and deferred tax.

Current income tax

Current income tax assets and liabilities for the current and prior periods are measured at the amount expected to be recovered from or paid to the taxation authorities, using the tax rates and tax laws that have been enacted or substantively enacted by the end of reporting period. Current income tax relating to items recognized in other comprehensive income or directly in equity is recognized in other comprehensive income or equity and not in profit or loss.

The income tax for undistributed earnings is recognized as income tax expense in the subsequent year when the distribution proposal is approved by the Shareholders' meeting.

Deferred income tax

Deferred tax is provided on temporary differences at the reporting date between the tax bases of assets and liabilities and their carrying amounts for financial reporting purposes.

Deferred tax liabilities are recognized for all taxable temporary differences, except:

i. Where the deferred tax liability arises from the initial recognition of goodwill or of an asset or liability in a transaction that is not a business combination, affects neither the accounting profit nor taxable profit or loss at the time of the transaction, and does not result in equivalent taxable and deductible temporary differences at the time of the transaction.

ii. In respect of taxable temporary differences associated with investments in subsidiaries,

39

LuxNet Corporation and Subsidiaries

Notes to Consolidated Financial Statements - (Continued)

(Amounts Expressed in Thousands of New Taiwan Dollars unless Otherwise Specified)

associates and interests in joint arrangements, where the timing of the reversal of the temporary differences can be controlled and it is probable that the temporary differences will not reverse in the foreseeable future

Deferred tax assets are recognized for all deductible temporary differences, carry forward of unused tax credits and unused tax losses, to the extent that it is probable that taxable profit will be available against which the deductible temporary differences, and the carry forward of unused tax credits and unused tax losses can be utilized, except:

- i. Where the deferred tax asset relating to the deductible temporary difference arises from the initial recognition of an asset or liability in a transaction that is not a business combination, affects neither the accounting profit nor taxable profit or loss at the time of the transaction, and does not result in equivalent taxable and deductible temporary differences at the time of the transaction.
- ii. In respect of deductible temporary differences associated with investments in subsidiaries, associates and interests in joint arrangements, deferred tax assets are recognized only to the extent that it is probable that the temporary differences will reverse in the foreseeable future and taxable profit will be available against which the temporary differences can be utilized

Deferred tax assets and liabilities are measured at the tax rates that are expected to apply in the year when the asset is realized or the liability is settled, based on tax rates and tax laws that have been enacted or substantively enacted at the reporting date. The measurement of deferred tax assets and deferred tax liabilities reflects the tax consequences that would follow from the manner in which the Group expects, at the end of the reporting period, to recover or settle the carrying amount of its assets and liabilities. Deferred tax relating to items recognized outside profit or loss is recognized outside profit or loss. Deferred tax items are recognized in correlation to the underlying transaction either in other comprehensive income or directly in equity. Deferred tax assets are reassessed at each reporting date and are recognized accordingly.

Deferred tax assets and liabilities are offset, if a legally enforceable right exists to set off current income tax assets against current income tax liabilities and the deferred taxes relate to the same taxable entity and the same taxation authority.

LuxNet Corporation and Subsidiaries

Notes to Consolidated Financial Statements - (Continued)

(Amounts Expressed in Thousands of New Taiwan Dollars unless Otherwise Specified)

5. SIGNIFICANT ACCOUNTING JUDGMENTS, ESTIMATES AND ASSUMPTIONS

The preparation of the Group's consolidated financial statements requires management to make judgments, estimates and assumptions that affect the reported amounts of revenues, expenses, assets and liabilities, and the accompanying disclosures, and the disclosure of contingent liabilities. However, uncertainty about these assumptions and estimates could result in outcomes that require a material adjustment to the carrying amount of assets or liabilities affected in future periods. Estimates and assumptions

The key assumptions concerning the future and other key sources of estimation uncertainty at the reporting date that would have a significant risk for a material adjustment to the carrying amounts of assets and liabilities within the next fiscal year are discussed below.

A. Fair value of financial instruments

Where the fair values of financial assets and financial liabilities recorded in the balance sheet cannot be derived from active markets, they are determined using valuation techniques including income approach (for example, the discounted cash flows model) or the market approach. Changes in assumptions about these factors could affect the reported fair value of the financial instruments. Please refer to Note 12 for more details.

B. Accounts receivables - estimation of impairment loss

The Group estimates the impairment loss of accounts receivables at an amount equal to lifetime expected credit losses. The credit loss is the present value of the difference between the contractual cash flows that are due under the contract (carrying amount) and the cash flows that expects to receive (evaluate forward looking information). However, as the impact from the discounting of short-term receivables is not material, the credit loss is measured by the undiscounted cash flows. Where the actual future cash flows are lower than expected, a material impairment loss may arise. Please refer to Note 6(16) for more details.

C. Inventory

Estimates of net realizable value of inventories take into consideration that inventories may be damaged, become wholly or partially obsolete, or their selling prices have declined. The estimates are based on the most reliable evidence available at the time the estimates are made. Please refer to Note 6(4) for more details.

LuxNet Corporation and Subsidiaries

Notes to Consolidated Financial Statements - (Continued)

(Amounts Expressed in Thousands of New Taiwan Dollars unless Otherwise Specified)

D. Pension benefits

The cost of post-employment benefit and the present value of the pension obligation under defined benefit pension plans are determined using actuarial valuations. An actuarial valuation involves making various assumptions. These include the determination of the discount rate and changes of the future salary etc. Please refer to Note 6(11) for more details.

E. Property, Plant and Equipment Impairment Assessment

During the asset impairment assessment process, the Group must rely on subjective judgments, including identifying the recoverable amount of the cash generating unit and determining the recoverable amount of the cash generating unit based on asset usage model and industry characteristics. The estimated changes brought about may cause significant impairment or reversal of recognized impairment losses in the future. Please refer to Note 6(5) for more details.

F. Share-based payment transactions

The Group measures the cost of equity-settled transactions with employees by reference to the fair value of the equity instruments at the date at which they are granted. Estimating fair value for share-based payment transactions requires determining the most appropriate valuation model, which is dependent on the terms and conditions of the grant. This estimate also requires determining the most appropriate inputs to the valuation model including the expected life of the share option, volatility and dividend yield and making assumptions about them. The assumptions and models used for estimating fair value for share-based payment transactions are disclosed in Note 6.

G. Income tax

Uncertainties exist with respect to the interpretation of complex tax regulations and the amount and timing of future taxable income. Given the wide range of international business relationships and the long-term nature and complexity of existing contractual agreements, differences arising between the actual results and the assumptions made, or future changes to such assumptions, could necessitate future adjustments to tax income and expense already recorded. The Group establishes provisions, based on reasonable estimates, for possible consequences of audits by the tax authorities of the respective counties in which it operates. The amount of such provisions is based on various factors, such as experience of previous tax audits and differing interpretations of tax regulations by the taxable entity and the responsible tax authority. Such differences of

LuxNet Corporation and Subsidiaries
Notes to Consolidated Financial Statements - (Continued)

(Amounts Expressed in Thousands of New Taiwan Dollars unless Otherwise Specified)

interpretation may arise on a wide variety of issues depending on the conditions prevailing in the respective Group company's domicile.

Deferred tax assets are recognized for all carryforward of unused tax losses and unused tax credits and deductible temporary differences to the extent that it is probable that taxable profit will be available or there are sufficient taxable temporary differences against which the unused tax losses, unused tax credits or deductible temporary differences can be utilized. The amount of deferred tax assets determined to be recognized is based upon the likely timing and the level of future taxable profits and taxable temporary differences together with future tax planning strategies.

6. CONTENTS OF SIGNIFICANT ACCOUNTS

(1) Cash and cash equivalents

	As of	
	Dec. 31, 2023 Dec. 31, 2	
Cash on hand	\$75	\$106
Saving	605,011	331,590
Time deposit	1,227,180	152,130
Total	\$1,832,266	\$483,826

(2) Financial assets measured at fair value through other comprehensive income

	As of	
	Dec. 31, 2023	Dec. 31, 2022
Equity instruments investments measured at		
fair value through other comprehensive		
income - Non-current		
Unlisted companies stocks	\$131,836	\$126,347

The Group classifies certain of its financial assets as financial assets measured at fair value through other comprehensive income, which were not pledged.

(3) Accounts receivable

English Translation of Consolidated Financial Statements and Footnotes Originally Issued in Chinese LuxNet Corporation and Subsidiaries

Notes to Consolidated Financial Statements - (Continued)

(Amounts Expressed in Thousands of New Taiwan Dollars unless Otherwise Specified)

	As of	
	Dec. 31, 2023	Dec. 31, 2022
Accounts receivable arising from operating activities	\$347,904	\$301,827
Less: loss allowance	(47,430)	(47,425)
Total	\$300,474	\$254,402

Accounts receivable are generally on $30\sim105$ days terms. The total carrying amount were NT\$ 347,904 thousand and NT\$301,827 thousand as of December 31, 2023 and 2022, respectively. Please refer to Note 6(15) for more details on loss allowance of accounts receivable for the years ended December 31, 2023 and 2022, respectively. Please refer to Note 12 for more details on credit risk.

Account receivables were not pledged.

(4) Inventories

A. Details of inventories:

	As of	
	Dec. 31, 2023	Dec. 31, 2022
Raw material	\$311,274	\$202,648
Work in process	74,570	92,955
Finished goods	174,103	171,421
Total	\$559,947	\$467,024

B. The cost of inventories recognized in expenses amount to NT\$2,382,737 thousand and NT\$ 921,760 thousand for the years ended December 31, 2023 and 2022, respectively.

The following loss (gains) were included in cost of sale:

LuxNet Corporation and Subsidiaries

Notes to Consolidated Financial Statements - (Continued)

(Amounts Expressed in Thousands of New Taiwan Dollars unless Otherwise Specified)

	For the year ende	ed December 31,
Item	2023	2022
Loss (Gain) from inventory market decline and	\$(52,831)	\$(85,246)
write-off obsolescence		
Loss from disposed	113,186	117,046
Inventory deficit	-	215
Gains on sale of scrap	(298)	(381)
Unallocated manufacturing overhead resulting	99,638	105,572
from the actual production being lower than		
the normal capacity		
Total	\$159,695	\$137,206

The Group recognized gains on reversal of inventory market decline because some of the inventories previously provided with market loss or obsolescence were disposed for the years ended December 31, 2023 and 2022.

C. The inventories were not pledged.

(5) Property, plant and equipment

	As of		
	Dec. 31, 2023 Dec. 31, 2022		
Owner occupied property, plant and equipment	\$654,255	\$706,069	

A. Owner occupied property, plant and equipment

		Machinery			Equipment	
		and	Office	Other	awaiting	
Land	Buildings	Equipment	Equipment	Equipment	inspection	Total

English Translation of Consolidated Financial Statements and Footnotes Originally Issued in Chinese LuxNet Corporation and Subsidiaries

Notes to Consolidated Financial Statements - (Continued)

(Amounts Expressed in Thousands of New Taiwan Dollars unless Otherwise Specified)

As of Jan. 1, 2023	\$247,696	\$362,779	\$1,352,551	\$5,239	\$548	\$3,378	\$1,972,191
Additions	-	-	180	-	-	48,773	48,953
Disposals	-	-	(11,060)	-	-	-	(11,060)
Reclassification	-	_	48,270	-		(48,270)	
As of Dec. 31, 2023	\$247,696	\$362,779	\$1,389,941	\$5,239	\$548	\$3,881	\$2,010,084
As of Jan. 1, 2022	\$247,696	\$362,779	\$1,330,373	\$5,239	\$-	\$27,574	\$1,973,661
Additions	-	-	-	-	-	8,138	8,138
Disposals	-	-	(9,608)	-	-	-	(9,608)
Reclassification	_	_	31,786	-	548	(32,334)	
As of Dec. 31, 2022	\$247,696	\$362,779	1,352,551	\$5,239	\$548	\$3,378	\$1,972,191
Depreciation and impa	airment:						
As of Jan. 1, 2023	\$-	\$122,313	\$1,138,646	\$5,127	\$36	\$-	\$1,266,122
Depreciation	-	8,196	85,049	112	183	-	93,540
Impairment losses	-	-	7,209	-	-	-	7,209
Disposal	-	_	(11,042)	-		-	(11,042)
As of Dec. 31, 2023	\$-	\$130,509	\$1,219,862	\$5,239	\$219	\$-	\$1,355,829
As of Jan. 1, 2022	\$-	\$110,810	\$1,033,759	\$4,507	\$-	\$-	\$1,149,076
Depreciation	-	11,503	96,209	620	36	-	108,368
Impairment losses	-	-	15,354	-	-	-	15,354
Disposal			(6,676)			-	(6,676)
As of Dec. 31, 2022	\$-	\$122,313	\$1,138,646	\$5,127	\$36	\$-	\$1,266,122
Net carrying amount:							
As of Dec. 31, 2023	\$247,696	\$232,270	\$170,079	\$ -	\$329	\$3,881	\$654,255
As of Dec. 31, 2022	\$247,696	\$240,466	\$213,905	\$112	\$512	\$3,378	\$706,069
•	· · · · · · · · · · · · · · · · · · ·		=======================================			·	

- B. The Group recognized an impairment loss amounting to NT\$7,227 thousand and NT\$15,381 thousand on certain real estate to an extent of the recoverable value in 2023 and 2022, respectively. The impairment loss has been recorded in the other gains and losses. The recoverable amount is measured at the value in use at the cash generating unit level.
- C. For the years ended December 31, 2023 and 2022, the NT\$18 thousand and NT\$ 27 thousand gain on reversal of impairment loss represented the sold of certain property, plant and

LuxNet Corporation and Subsidiaries

Notes to Consolidated Financial Statements - (Continued)

(Amounts Expressed in Thousands of New Taiwan Dollars unless Otherwise Specified)

equipment in the Group. These have been recognized in the other gains and losses.

D. Please refer to Note 8 for more details on property, plant and equipment under pledged.

(6) Intangible assets

	Computer software
Cost:	
As of Jan. 1, 2023	\$31,465
Additions – acquired separately	850
Deduction	
As of Dec. 31, 2023	\$32,315
As of Jan. 1, 2022	\$29,245
Additions – acquired separately	2,220
Deduction	
As of Dec. 31, 2022	\$31,465
Amortization and Impairment:	
As of Jan. 1, 2023	\$30,847
Amortization	594
Deduction	
As of Dec. 31, 2023	\$31,441
As of Jan. 1, 2022	\$28,725
Amortization	2,122
Deduction	
As of Dec. 31, 2022	\$30,847
Carrying amount, net:	
As of Dec. 31, 2023	\$874
As of Dec. 31, 2022	\$618

Amounts of amortization recognized for intangible assets are as follows:

For the year ended December 31,

LuxNet Corporation and Subsidiaries

Notes to Consolidated Financial Statements - (Continued)

(Amounts Expressed in Thousands of New Taiwan Dollars unless Otherwise Specified)

_	2023	2022
Operating costs	\$38	\$-
Sales and marketing expenses	6	-
General and administrative expenses	45	53
Research and development expenses	505	2,069
Total	\$594	\$2,122

(7) Other non-current assets

	As	As of	
	Dec. 31, 2023	Dec. 31, 2022	
Other non-current assets-others	\$3,845	\$304	
Net defined benefit asset	2,385	2,186	
Total	\$6,230	\$2,490	

(8) Short-term borrowings

	As of		
	Dec. 31, 2023 Dec. 31, 20		
Unsecured bank loans	\$-	\$52,821	
Interest rate (%)	-	5.26%	

The Group's unused short-term lines of credits amount to NT\$1,127,250 thousand and NT\$904,604 thousand as of December 31, 2023 and 2022, respectively.

(9)Long-term borrowings

A. Details of long-term borrowings were as follows:

		Interest	
Debtor	As of Dec. 31, 2022	Rate (%)	Maturity date and terms of repayment
CTBC Bank	\$220,000	1.72%	Period from August 12, 2022 to August 12,
			2024, the total amount of the loan is
			NT\$220,000 thousand, the principal is paid in
			due, and the interest is paid monthly.

LuxNet Corporation and Subsidiaries

Notes to Consolidated Financial Statements - (Continued)

(Amounts Expressed in Thousands of New Taiwan Dollars unless Otherwise Specified)

Less: current portion	
Non-current portion	\$220,000

B. Please refer to Note 8 for more details on assets pledged for long-term loans.

(10)Post-employment benefits

Defined contribution plan

The Group's Taiwan domestic company adopt a defined contribution plan in accordance with the Labor Pension Act of the R.O.C. Under the Labor Pension Act, the Group's Taiwan domestic company will make monthly contributions of no less than 6% of the employees' monthly wages to the employees' individual pension accounts. The Group's Taiwan domestic company have made monthly contributions of 6% of each individual employee's salaries or wages to employees' pension accounts.

Expenses under the defined contribution plan for the years ended December 31, 2023 and 2022 were NT\$11,686 thousand and NT\$11,270 thousand, respectively.

Defined benefits plan

The Group's Taiwan domestic company adopt a defined benefit plan in accordance with the Labor Standards Act of the R.O.C. The pension benefits are disbursed based on the units of service years and the average salaries in the last month of the service year. Two units per year are awarded for the first 15 years of services while one unit per year is awarded after the completion of the 15th year. The total units shall not exceed 45 units. Under the Labor Standards Act, the Group's Taiwan domestic company contribute an amount equivalent to 2% of the employees' total salaries and wages on a monthly basis to the pension fund deposited at the Bank of Taiwan in the name of the administered pension fund committee. Before the end of each year, the Group's Taiwan domestic company assess the balance in the designated labor pension fund. If the amount is inadequate to pay pensions calculated for workers retiring in the same year, the Group's Taiwan domestic company will make up the difference in one appropriation before the end of March the following year.

The Ministry of Labor is in charge of establishing and implementing the fund utilization plan in

English Translation of Consolidated Financial Statements and Footnotes Originally Issued in Chinese LuxNet Corporation and Subsidiaries

Notes to Consolidated Financial Statements - (Continued)

(Amounts Expressed in Thousands of New Taiwan Dollars unless Otherwise Specified)

accordance with the Regulations for Revenues, Expenditures, Safeguard and Utilization of the Labor Retirement Fund. The pension fund is invested in-house or under mandation, based on a passive-aggressive investment strategy for long-term profitability. The Ministry of Labor establishes checks and risk management mechanism based on the assessment of risk factors including market risk, credit risk and liquidity risk, in order to maintain adequate manager flexibility to achieve targeted return without over-exposure of risk. With regard to utilization of the pension fund, the minimum earnings in the annual distributions on the final financial statement shall not be less than the earnings attainable from the amounts accrued from two-year time deposits with the interest rates offered by local banks. Treasury Funds can be used to cover the deficits after the approval of the competent authority. As the Group's Taiwan domestic company does not participate in the operation and management of the pension fund, no disclosure on the fair value of the plan assets categorized in different classes could be made in accordance with paragraph 142 of IAS 19. The Group's Taiwan domestic company expects to contribute NT\$30 thousand to its defined benefit plan during the 12 months beginning after December 31, 2023.

As of December 31, 2023 and 2022, the maturities of the Group's Taiwan domestic company defined benefit plan were expected in 2037 and 2039, respectively..

Pension costs recognized in profit or loss for the years ended December 31, 2023 and 2022:

	For the year ended December 31,		
	2023	2022	
Net interest of defined benefit liability (asset)	\$(988)	\$(10)	

Changes in the defined benefit obligation and fair value of plan assets are as follows:

	As of		
	Dec.31, 2023	Dec.31, 2022	Jan.1, 2022
Defined benefit obligation	\$2,423	\$2,406	\$3,029
Plan assets at fair value	(4,808)	(4,592)	(4,154)
Subtotal	(2,385)	(2,186)	(1,125)
Net defined benefit expected to contribute during the	-	-	-
12 months			
Other non-current liabilities – net defined benefit	\$(2,385)	\$(2,186)	\$(1,125)
		-	

liability (asset) on the consolidated balance sheets

Reconciliation of liability (asset) of the defined benefit plan is as follows:

English Translation of Consolidated Financial Statements and Footnotes Originally Issued in Chinese LuxNet Corporation and Subsidiaries

Notes to Consolidated Financial Statements - (Continued)

(Amounts Expressed in Thousands of New Taiwan Dollars unless Otherwise Specified)

	Present value of defined		Net defined benefit
	benefit	Fair value of	liability
	obligation	plan assets	(asset)
As of Jan. 1, 2022	3,029	(4,154)	(1,125)
Current period service costs	-	-	-
Net interest expense (revenue)	27	(37)	(10)
Past service cost, gains and losses arising from settlements			-
Subtotal	27	(37)	(10)
Remeasurements of the net defined benefit liability (asset):			
Actuarial gains and losses arising from changes in demographic assumptions	-	-	-
Actuarial gains and losses arising from changes	(1.50)		(150)
in financial assumptions	(152)	- (20.6)	(152)
Experience adjustments	(498)	(306)	(804)
Re-measurement on defined benefit assets	(650)	(200)	(05.6)
Subtotal	(650)	(306)	(956)
Payments from the plan	-	(05)	- (05)
Contributions by employer	<u> </u>	(95)	(95)
As of Dec. 31, 2022	\$2,406 50	\$(4,592)	\$(2,186) 50
Current period service costs Net interest expense (revenue)	34	(1,072)	(1,038)
Past service cost, gains and losses arising from settlements	-	(1,072)	(1,036)
Subtotal	84	(1,072)	(988)
Remeasurements of the net defined benefit liability (asset):			
Actuarial gains and losses arising from changes	-	-	-
in demographic assumptions			
Actuarial gains and losses arising from changes	31	-	31
in financial assumptions			
Experience adjustments	(98)	995	897
Re-measurement on defined benefit assets	-	-	

<u>English Translation of Consolidated Financial Statements and Footnotes Originally Issued in Chinese</u> LuxNet Corporation and Subsidiaries

Notes to Consolidated Financial Statements - (Continued)

(Amounts Expressed in Thousands of New Taiwan Dollars unless Otherwise Specified)

	Present value of defined		Net defined benefit
	benefit	Fair value of	liability
	obligation	plan assets	(asset)
Subtotal	(67)	995	928
Payments from the plan	-	-	-
Contributions by employer		(139)	(139)
As of Dec. 31, 2023	\$2,423	\$(4,808)	\$(2,385)

The following significant actuarial assumptions are used to determine the present value of the defined benefit obligation:

	As of		
	Dec.31, 2023	Dec.31, 2022	
Discount rate	1.30%	1.40%	
Expected rate of salary increases	2.00%	2.00%	

A sensitivity analysis for significant assumption as shown below:

	Effect on the defined benefit obligation			
	2023		2022	
	Increase Decrease		Increase	Decrease
	defined benefit	defined benefit	defined benefit	defined benefit
	obligation	obligation	obligation	obligation
Discount rate increase by 0.25%	\$-	\$(76)	\$-	\$(77)
Discount rate decrease by 0.25%	81	-	80	-
Future salary increase by 0.25%	78	-	78	-
Future salary decrease by 0.25%	-	(74)	-	(75)

The sensitivity analyses above are based on a change in a significant assumption (for example: change in discount rate or future salary), keeping all other assumptions constant. The sensitivity analyses may not be representative of an actual change in the defined benefit obligation as it is unlikely that changes in assumptions would occur in isolation of one another.

There was no change in the methods and assumptions used in preparing the sensitivity analyses

LuxNet Corporation and Subsidiaries

Notes to Consolidated Financial Statements - (Continued)

(Amounts Expressed in Thousands of New Taiwan Dollars unless Otherwise Specified)

compared to the previous period.

(11)Other payables

	As of		
	Dec. 31, 2023	Dec. 31, 2022	
Accrued expense	\$110,847	\$71,432	
Accrued interest	-	385	
Payables on equipment	1,048	2,954	
Total	\$111,895	\$74,771	

(12)Equity

A. Common stock

The Company's authorized capital were NT\$2,000,000 thousand as of December 31, 2023 and 2022. The Company's paid-in capital were NT\$1,408,398 thousand and NT\$1,323,578 thousand, respectively, each share at par value of NT\$10, divided into 140,840 thousand shares and 132,358 thousand shares, respectively. Each share represents a voting right and a right to receive dividends.

On March 17, 2022, the board of directors resolved to cancel restricted stocks, and the amount of the capital reduction is NT\$580 thousand. The measurement date was on March 21, 2022.

On May 4, 2022, the board of directors resolved to cancel restricted stocks, and the amount of the capital reduction is NT\$757 thousand. The measurement date was on May 9, 2022.

On August 4, 2022, the board of directors resolved to cancel restricted stocks, and the amount of the capital reduction is NT\$200 thousand. The measurement date was on August 8, 2022.

On March 16, 2023, the board of directors resolved to cancel restricted stocks, and the amount of the capital reduction is NT\$180 thousand. The measurement date was on March 20, 2023.

On August 3, 2023, the board of directors resolved a cash capital increase by issuing 8,500

LuxNet Corporation and Subsidiaries

Notes to Consolidated Financial Statements - (Continued)

(Amounts Expressed in Thousands of New Taiwan Dollars unless Otherwise Specified)

thousand shares, at an issuance price of \$139 per share, with the base date set on Dec. 18, 2023, and FSC(with Ruling No.1120358757) on September 28, 2023.

B.Capital surplus

	As of		
	Dec. 31, 2023	Dec. 31, 2022	
Additional paid-in capital	\$1,095,017	\$-	
Restricted stocks for employees	3,650	3,909	
Overdue unclaimed cash dividend listed as	481	237	
capital surplus			
Total	\$1,099,148	\$4,146	

According to the Taiwan Company Act, the capital surplus shall not be used except for making good the deficit of the company. When a company incurs no loss, it may distribute the capital surplus related to the income derived from the issuance of new shares at a premium or income from endowments received by the company up to a certain percentage of paid-in capital. The said capital surplus could be distributed in cash to its shareholders in proportion to the number of shares being held by each of them.

On June 17, 2022, the Company's shareholders' meetings resolved to offset the accumulated losses by the capital reserve of NT\$122,879 thousand.

C.Retained earnings and dividend policies

(a) Earning distribution

In accordance with the provisions of the Articles of Association of the Company as amended by the resolution of the shareholders' meeting on June 20, 2023, the Company's Articles of Incorporation, current year's earnings, if any, shall be distributed in the following order:

English Translation of Consolidated Financial Statements and Footnotes Originally Issued in Chinese LuxNet Corporation and Subsidiaries

Notes to Consolidated Financial Statements - (Continued)

(Amounts Expressed in Thousands of New Taiwan Dollars unless Otherwise Specified)

- a. Payment of all taxes and dues;
- b. Offset prior years' operation losses;
- c. Set aside 10% of the remaining amount as legal reserve;
- d. Set aside or reverse special reserve in accordance with law and regulations; and
- e. The distribution of the remaining portion, if any, When dividends and dividends are distributed in whole or in part, by way of issuing new shares, they shall be distributed by resolution of the shareholders' meeting; Authorize the Board of Directors to attend the resolution of more than two-thirds of the Directors and a majority of the Directors in the event of cash distribution, and report to the shareholders' meeting; To distribute all or part of the statutory surplus reserve and capital reserve, authorize the board of directors to present at least two-thirds of the directors and the resolution of a majority of the directors present at the resolution of the directors to release cash and report to the shareholders' meeting.

(b) Dividend policies

The Company will take into account the future capital needs and long-term financial planning, and the surplus distribution will be appropriately paid by means of stock dividends or cash dividends, of which the total cash dividends shall not be less than 10% of the total dividends paid to shareholders in the current year.

(c)Legal reserve

According to the Company Act, legal reserve shall be set aside until such amount equal total authorized capital. Legal reserve can be used to offset deficits. If the Company does not incur any loss, the portion of legal reserve exceeding 25% of the paid-in capital may be distributed to shareholders by issuing new shares or by cash in proportion to the number of shares held by each shareholder.

(d)Special reserve

The FSC issued Order No. Financial-Supervisory-Securities-Corporate-1090150022 on March 31, 2021, which sets out the following provisions for compliance:

On a public company's first-time adoption of the IFRS, for any unrealized revaluation gains and cumulative translation adjustments (gains) recorded to shareholders' equity that the company elects to transfer to retained earnings by application of the exemption under IFRS 1, the company shall set aside special reserve. For any subsequent use, disposal or reclassification of related assets, the Company can reverse the special reserve by

LuxNet Corporation and Subsidiaries
Notes to Consolidated Financial Statements - (Continued)

(Amounts Expressed in Thousands of New Taiwan Dollars unless Otherwise Specified)

proportion and transfer to retained earnings.

The Company did not incur any special reserve upon the first-time adoption of T-IFRS.

(e)
Details of the 2023 and 2022 earnings distribution and dividends per share as approved and resolved by the board of directors' meeting and shareholders' meeting on March 8, 2024 and June 20, 2023, respectively, are as follows:

	Appropriation	Appropriation	Dividend per	Dividend per
	of earnings	of earnings	share (in NT\$)	share (in NT\$)
	2023	2022	2023	2022
Legal reserve	\$44,146	\$10,943		
Special reserve	(5,489)	20,088		
Common stock – cash	201,401	7,849	1.4300	0.0593
dividend				
Total	\$240,058	\$38,880		

Please refer to Note 6(16) for details on employees' compensation and remuneration to directors and supervisors.

(13)Share-based payment plans

A. Restricted stocks plan for employees

On June 14, 2019, the shareholders' meetings resolved to issue of 3,000 thousand shares of restricted stocks for employees. The grantee is limited to employees who meet certain conditions. The restricted stocks have been approved by the Securities and Futures Bureau. On May 5, 2020, and August 1, 2019, the board of directors resolved to issue 354 thousand shares and 2,646 thousand shares, respectively.

English Translation of Consolidated Financial Statements and Footnotes Originally Issued in Chinese LuxNet Corporation and Subsidiaries

Notes to Consolidated Financial Statements - (Continued)

(Amounts Expressed in Thousands of New Taiwan Dollars unless Otherwise Specified)

The relevant details of the aforementioned share-based payment plan are as follows:

	Total number of				
			share options	Strike	Fair value of
		Vesting	granted	price	share options
Type of agreement	Date of grant	period	(in thousand shares)	(NT\$)	(NT\$)
Restricted stocks	May 26, 2020	1 to 3 years	354	\$-	\$24.40
for employees		of service			
Restricted stocks	August 2, 2019	1 to 3 years	2,646	\$ -	\$20.15
for employees		of service			

The vesting conditions of the aforementioned share-based payment plan are as below:

Vesting conditions	Proportion of vested shares
Within 1 year starting the granted date	1/3 of allotted shares
Within 2 years starting the granted date	1/3 of allotted shares
Within 3 years starting the granted date	1/3 of allotted shares

Restriction on employee's right after granted but before vested:

- (a) The granted employee commit to the custodian institution, and shall not sell, pledge, transfer, donate, or dispose in any other ways, the right of restricted shares before achieving the vesting conditions.
- (b)After new shares of restricted shares are issued, the granted employee should immediately commit to the custodian institution, and not to ask the trustee to return the restricted shares in any other reasons or ways before achieving the vesting conditions.
- (c) The restricted shares for employees can participate in receiving dividends during the vesting period.
- (d)The right to vote and elect in a shareholders' meeting shall be executed by custodian institution in accordance with related regulations.

If an employee voluntarily resigns, retires or was severed, the vested conditions of restricted shares were not meet, the Company will purchase and write off all shares of an employee

English Translation of Consolidated Financial Statements and Footnotes Originally Issued in Chinese LuxNet Corporation and Subsidiaries

Notes to Consolidated Financial Statements - (Continued)

(Amounts Expressed in Thousands of New Taiwan Dollars unless Otherwise Specified)

who fails to comply with the vesting conditions at the lower of issuance price or TPEx closing price, and the dividend distributed should be returned to the Company also.

The following table contains further details on the aforementioned share-based payment plan:

	For the year ended December 31,		
	2023 2022		
	Number of share	Number of share	
	options outstanding	options outstanding	
	(in thousand shares)	(in thousand shares)	
Outstanding at beginning of period	21	502	
Vested	(3)	(341)	
Expired	(18)	(140)	
Outstanding at end of period		21	

B. Employees Share-based Payment Plan

On August 3, 2023, the Company issued new shares through the resolution of the Board of Directors to increase capital in cash, and retained part of them as employees to subscribe.

(1) The above information on the cash capital increase employee stock option plan is summarized below

	For the year ended December 31,		
	Weighted average		
	Unit	strike price (dollars/	
	(in thousand shares)	shares)	
Outstanding at beginning of period	-	\$-	
Issued	850	-	
Exercised	(803)	139	
Expired	(47)	-	
Outstanding at end of period			
The issue gives it a fair value for the options	\$1.73		
(dollars/ shares)			

(2) The Cash capital increase reserved for employee in 2023 is measured using the Black-Scholes option pricing model. Relevant information is as follows:

LuxNet Corporation and Subsidiaries

Notes to Consolidated Financial Statements - (Continued)

(Amounts Expressed in Thousands of New Taiwan Dollars unless Otherwise Specified)

	2023.10.02
Market price of grant	\$138
(dollars/ shares)	
Vested Price(dollars/ shares)	\$139
Expected price volatility rate	72.47%
Expected life	0.003year
Risk-free interest rate	0.8550%

The expected volatility is annualized based on the standard deviation of the Company's trading day return in the previous year.

C. The expense recognized for employee services received for the years ended December 31 2023 and 2022, is shown in the following table:

	For the year ended December 31,		
	2023 2022		
Total expense arising from equity-settled			
share-based payment transactions	\$1,078	\$(711)	

D. Modification or cancellation of the share-base payment plan for employees

No modification or cancellation of the share-base payment plan has occurred during the years ended December 31, 2023 and 2022.

(14)Operating revenue

	For the year ended December 31,			
	2023 2022			
Revenue from customer contracts				
Sales of goods	\$2,956,487 \$1,318,546			

A. Disaggregation of revenue

LuxNet Corporation and Subsidiaries

Notes to Consolidated Financial Statements - (Continued)
(Amounts Expressed in Thousands of New Taiwan Dollars unless Otherwise Specified)

	Single Department			
	For the year ended December 31.			
	2023	2022		
a. Primary geographical markets				
Taiwan	\$139,243	\$107,154		
China	110,459	234,535		
North America	2,681,905	948,901		
Other	24,880	27,956		
Total	\$2,956,487	\$1,318,546		
b. Major product				
Active components for optical				
communication and modules	\$2,734,665	\$1,124,429		
Chips	135,536	123,298		
Other	86,286	70,819		
Total	\$2,956,487	\$1,318,546		
The timing for revenue recognition:				
At a point in time	\$2,956,487	\$1,318,546		

B. Contract balances

Contract liabilities – current

	As of				
	Dec. 31, 2023	Dec. 31, 2022	Jan. 1, 2022		
Sales of goods	\$6,255	\$2,874	\$6,574		

For the year ended December 31, 2023, contract liabilities increased because part of the consideration was received from customers and the underlying obligations/services should be provided afterwards.

For the year ended December 31, 2022, contract liabilities decreased because certain

LuxNet Corporation and Subsidiaries

Notes to Consolidated Financial Statements - (Continued)

(Amounts Expressed in Thousands of New Taiwan Dollars unless Otherwise Specified)

performance obligations embedded in the beginning contract liabilities were fulfilled and recognized as revenues.

C. Transaction price allocated to unsatisfied performance obligations

As of December 31, 2023 and 2022, there were no information of unsatisfied performance obligations provided in the consolidated financial statements because the durations of the Group's revenue contracts were all less than one year.

D. Assets recognized from costs to fulfill a contract

None.

(15)Expected credit losses

	For the year ended December 31,		
	2023 2022		
Operating expenses – Expected credit losses (gains)			
Accounts receivables	\$5	\$(4,680)	

Please refer to Note 12 for more details on credit risk.

The Group measures the loss allowance of its accounts receivables (including note receivables and accounts receivables) at an amount equal to lifetime expected credit losses. The assessment of the Group's loss allowance as of December 31, 2023 and 2022, respectively, are as follow:

A. The Group considers the grouping of accounts receivables by counterparties' credit rating, by geographical region and by industry sector and its loss allowance is measured by using a provision matrix, details are as follow:

As of December 31, 2023

			More than	
Not yet due	1-120 days	121-365 days	365 days	Total

LuxNet Corporation and Subsidiaries

Notes to Consolidated Financial Statements - (Continued)

(Amounts Expressed in Thousands of New Taiwan Dollars unless Otherwise Specified)

Gross carrying amount	\$299,650	\$854	\$-	\$47,400	\$347,904
Loss ratio	0.01~3%	0.01~3%	30%	100%	
Lifetime expected credit losses	(30)	_		(47,400)	(47,430)
Carrying amount of accounts receivables	\$299,620	\$854	\$-	\$-	\$300,474

As of December 31, 2022

				More than	
	Not yet due	1-120 days	121-365 days	365 days	Total
Gross carrying amount	\$244,809	\$9,619	\$-	\$47,399	\$301,827
Loss ratio	0.01~3%	0.01~3%	30%	100%	
Lifetime expected credit losses	(25)	(1)		(47,399)	(47,425)
Carrying amount of accounts receivables	\$244,784	\$9,618	\$-	\$-	\$254,402

B. The movement in the provision for impairment of note receivables, accounts receivables and other receivables during the years ended December 31, 2023 and 2022 respectively, is as follows:

	Note receivables	Accounts receivables	Other receivables
As of Jan. 1, 2023	\$-	\$47,425	\$3,003
Addition (reversal) to the current period		5	
As of Dec. 31, 2023	\$-	\$47,430	\$3,003
As of Jan. 1, 2022	\$-	\$52,105	\$3,662
Addition (reversal) to the current period		(4,680)	(659)
As of Dec. 31, 2022	\$ -	\$47,425	\$3,003

(16)Summary statement of employee benefits, depreciation and amortization by function during the years ended December 31, 2023 and 2022, is as follows:

	F 4:	For the year ended December 31,					
	Function		2023			2022	
Nature		Operating	Operating	Total	Operating	Operating	Total
Trataic		costs	expenses	Total	costs	expenses	Total

English Translation of Consolidated Financial Statements and Footnotes Originally Issued in Chinese LuxNet Corporation and Subsidiaries

Notes to Consolidated Financial Statements - (Continued)

(Amounts Expressed in Thousands of New Taiwan Dollars unless Otherwise Specified)

Employee benefit						
Salaries & wages	\$195,904	\$58,975	\$254,879	\$173,816	\$60,002	\$233,818
Labor and health insurance	21,712	4,774	26,486	18,003	5,121	23,124
Pension	9,107	1,591	10,698	8,431	2,829	11,260
Directors' remuneration	1	15,321	15,321	1	6,278	6,278
Other employee benefit	10,575	4,849	15,424	9,040	2,774	11,814
expense						
Depreciation	82,426	11,114	93,540	93,944	14,424	108,368
Amortization	1,320	594	1,914	627	2,180	2,807

According to the Company's Articles of Incorporation, between 5% to 15% of profit of the current year is distributable as employees' compensation and no more than 5% of profit of the current year is distributable as remuneration to directors. However, the Company's accumulated losses shall have been covered. The Company may, by a resolution adopted by a majority vote at a meeting of Board of Directors attended by two-thirds of the total number of directors, have the profit distributable as employees' compensation in the form of shares or in cash; and in addition, a report of such distribution is submitted to the shareholders' meeting. The pervading target given of shares or in cash includes the employees of the Company's subsidiaries or affiliated companies under certain requirements. Information on the Board of Directors' resolution regarding the employees' compensation and remuneration to directors can be obtained from the "Market Observation Post System" on the website of the TWSE.

Based on profit of the year ended December 31, 2023, the Company estimated the amounts of the employees' compensation and remuneration to directors to be NT\$23,784 thousand and NT\$9,514 thousand, respectively, which were recognized as payroll expenses. The Company recognized the amounts of the employees' compensation and remuneration to directors to be NT\$23,784 thousand and NT\$9,514 thousand for the year ended December 31, 2023.

A resolution was approved in a meeting of the Board of Directors held on March 8, 2024 to distribute NT\$23,784 thousand and NT\$9,514 thousand in cash as employees' compensation and remuneration to directors, respectively. There were no differences between the aforementioned approved amounts and the amounts charged against earnings in 2023.

Based on profit of the year ended December 31, 2022, the Company estimated the amounts of the employees' compensation and remuneration to directors to be NT\$5,832 thousand and NT\$2,333 thousand, respectively, which were recognized as payroll expenses. The Company recognized the amounts of the employees' compensation and remuneration to directors to be

LuxNet Corporation and Subsidiaries

Notes to Consolidated Financial Statements - (Continued) (Amounts Expressed in Thousands of New Taiwan Dollars unless Otherwise Specified)

NT\$5,832 thousand and NT\$2,333 thousand for the year ended December 31, 2022.

A resolution was approved in a meeting of the Board of Directors held on March 16, 2023 to distribute NT\$5,832 thousand and NT\$2,333 thousand in cash as employees' compensation and remuneration to directors, respectively. There were no differences between the aforementioned approved amounts and the amounts charged against earnings in 2022.

(17)Non-operating incomes and expenses

A. Interest incomes

	For the year end	ded December 31,
	2023	2022
Interest income		
Financial assets measured at	\$8,645	\$3,147
amortized cost		

B. Other incomes

	For the year ended December 31,		
	2023 2022		
Government grants income	\$15	\$10	
Other income – others	593 4,183		
Total	\$608 \$4,193		

C. Other gains and losses

_	For the year ended December 31,		
<u>-</u>	2023	2022	
Gain (Loss) on disposal of property, plant and equipment	\$182	\$159	
Loss on deposit of prepayments for equipment	(7,227)	(15,381)	
Impairment loss on property, plant and equipment	18	27	
Reversal of impairment loss on property	1,863	12,179	

LuxNet Corporation and Subsidiaries

Notes to Consolidated Financial Statements - (Continued)

(Amounts Expressed in Thousands of New Taiwan Dollars unless Otherwise Specified)

1 .	1	•
nlont	and	equipment
1)1/1/11	ancı	communica
PICTIC	CLI L	ed arbitrette

Foreign exchange gain (loss), net	-	(611)
Others expenses – others	\$(5,164)	\$(3,627)
Total	\$182	\$159

D. Finance costs

	For the year end	led December 31,
	2023	2022
Interest on bank loans	\$4,671	\$7,086

(18)Components of other comprehensive income

For the year ended December 31, 2023

					Other
	Arising	Reclassification		Income tax c	comprehensive
	during the	during the		benefit	income,
	period	period	Subtotal	(expense)	net of tax
Items that not be reclassified					
subsequently to profit or loss:					
Remeasurements of defined					
benefit plans	\$(928)	\$-	\$(928)	\$-	\$(928)
Unrealized gain (loss) on equity	5,489	-	5,489	-	5,489
instruments investments					
measured at fair value through					
other comprehensive income					
Total of other comprehensive	\$4,561	\$ -	\$4,561	<u>\$-</u>	\$4,561
income					

For the year ended December 31, 2022

Arising	Reclassification		Income tax	Other
during the	during the		benefit	comprehensive
period	period	Subtotal	(expense)	income,

<u>English Translation of Consolidated Financial Statements and Footnotes Originally Issued in Chinese</u> LuxNet Corporation and Subsidiaries

Notes to Consolidated Financial Statements - (Continued)

(Amounts Expressed in Thousands of New Taiwan Dollars unless Otherwise Specified)

					net of tax
Items that not be reclassified					
subsequently to profit or loss:					
Remeasurements of defined	\$956	\$-	\$956	\$-	\$956
benefit plans					
Unrealized gain (loss) on equity	(190,760)	-	(190,760)	-	(190,760)
instruments investments					
measured at fair value through					
other comprehensive income					
Total of other comprehensive	\$(189,804)	\$-	\$(189,804)	\$-	\$(189,804)
income					

(19)Income tax

A. The major components of income tax expense (income) are as follows:

Income tax expense (income) recognized in profit or loss

_	For the year ended December 31,	
_	2023	2022
Current income tax expense (income):		
Current income tax expense	\$-	\$-
Deferred tax expense (income):		
Deferred tax expense (income) relating to origination and	-	-
reversal of temporary differences		
Total income tax expense	\$-	\$-

B. Reconciliation between tax expense and the product of accounting profit multiplied by applicable tax rates is as follows:

	For the year ended December 31,	
	2023	2022
Accounting profit (loss) before tax from continuing	\$442,388	\$270,795
operations		
	\$88,478	\$54,159
Tax payable at the enacted tax rates	9	15

LuxNet Corporation and Subsidiaries

Notes to Consolidated Financial Statements - (Continued)

(Amounts Expressed in Thousands of New Taiwan Dollars unless Otherwise Specified)

Tax effect of expenses not deductible for tax purposes	(88,936)	(54,449)
Tax effect of deferred tax assets/liabilities	449	275
Adjustments in respect of current income tax of prior	\$-	\$-
periods		
Total income tax expense recognized in profit or loss	\$442,388	\$270,795

C. Deferred tax assets (liabilities) relate to the following:

As of December 31, 2023 and 2022, deferred tax assets (liabilities) both amount to NT\$0, respectively.

D. Unrecognized deferred tax assets

As of December 31, 2023 and 2022, deferred tax assets that have not been recognized as they may not be used to offset future taxable profits amount to NT\$273,849 thousand and NT\$362,785 thousand, respectively.

E. The following table contains the information of unused tax losses of the Group:

The Company

	As of		
Year	Dec. 31, 2023	Dec. 31, 2022	Maturity
2017	\$-	\$310,160	2027
2018	378,344	433,701	2028
2019	306,436	306,436	2029
2020	130,302	130,302	2030
2021	336,455	336,455	2031
Total	\$1,151,537	\$1,517,054	

F. The assessment of income tax return

As of December 31, 2023, income tax returns of the Company was assessed and approved up to 2021.

(20)Earnings per share

LuxNet Corporation and Subsidiaries
Notes to Consolidated Financial Statements - (Continued)

(Amounts Expressed in Thousands of New Taiwan Dollars unless Otherwise Specified)

A. Basic earnings per share

Basic earnings per share is calculated by dividing net profit for the year attributable to the ordinary shareholders of the parent entity by the weighted average number of common shares outstanding during the year.

	For the year ended December 31,	
	2023	2022
Profit (loss) attributable to ordinary equity holders		
of the Company (in thousand NT\$)	\$442,388	\$270,795
Weighted average number of ordinary shares		
outstanding (in thousand shares)	132,475	132,146
Basic earnings per share (in NT\$)	\$3.34	\$2.05

B. Diluted earnings per share

Diluted earnings per share amounts are calculated by dividing the net profit attributable to ordinary equity holders of the parent entity (after adjusting any influences) by the weighted average number of ordinary shares outstanding during the year plus the weighted average number of ordinary shares that would be issued on conversion of all the dilutive potential ordinary shares into ordinary shares.

	For the year ended December 31,	
	2023	2022
Profit attributable to ordinary equity holders of the		
Company (in thousand NT\$)	\$442,388	\$270,795
Weighted average number of ordinary shares		
outstanding (in thousand shares)	132,475	132,146
Effect of dilution:		
Employee bonus – stock (in thousand shares)	192	147
Weighted average number of common shares		
outstanding after dilution (in thousand shares)	132,667	132,293

LuxNet Corporation and Subsidiaries

Notes to Consolidated Financial Statements - (Continued)

(Amounts Expressed in Thousands of New Taiwan Dollars unless Otherwise Specified)

	For the year ended December 31,		
	2023	2022	
Diluted earnings per share (in NT\$)	\$3.33	\$2.05	

There have been no other transactions involving ordinary shares or potential ordinary shares between the reporting date and the date of completion of the financial statements.

7. RELATED PARTY TRANSACTIONS

(1) Deal with related parties as of the end of the reporting period

Related parties and Relationship

Related parties	Relationship
Optoway Technology Incorporation	The entity with significant influence over the Group
Chien Hui Bin	The second relative of the chairman of the company

(2) Significant transactions with related parties

A. Sales

	For the year ended December 31,	
	2023	2022
Optoway Technology Incorporation	\$-	\$581

Selling prices to related parties are similar to those to third party customers. The collection terms with related parties were about 30 days after monthly closing, whereas the terms with other customers were 30 to 105 days after monthly closing.

- B. Optoway Technology Incorporation provide the Group the technical services in the amount of NT\$ 8,685 thousand and NT\$6,462 thousand as of December 31, 2023 and 2022, respectively, which was recorded under research and development expenses. As of December 31, 2023 and 2022, the amount of NT\$790 thousand has not been paid, which were recorded under other payables related parties.
- C. Chien Hui Bin provide the Group the consulting services in the amount of NT\$ 173 thousand

LuxNet Corporation and Subsidiaries
Notes to Consolidated Financial Statements - (Continued)

(Amounts Expressed in Thousands of New Taiwan Dollars unless Otherwise Specified)

as of December 31, 2023, which was recorded under management expenses. As of December 31, 2023, the amount of NT\$30 thousand has not been paid, which were recorded under other payables - related parties.

- D. For the year ended December 31, 2022, the Group sold machinery to Optoway Technology Incorporation in the amount of NT\$3,091 thousand and therefore recognized gain from disposal of property, plant and equipment in the amount of NT\$159 thousand and reversal of impairment losses in the amount of NT\$27 thousand.
- E. Salaries and rewards to key management of the Group

	For the year ended December 31,	
	2023 2022	
Short-term employee benefits	\$20,989	\$14,452
Post-employee benefits	311	442
Share-based payment		131
Total	\$21,300	\$15,025

For detailed information on the total salaries and rewards to key management of the Group, please refer to the annual report of the shareholders meeting.

8. PLEDGED ASSETS

The following assets of the Group are pledged as collaterals:

	Carrying Amount As of		
Item	Dec. 31, 2023	Dec. 31, 2022	Secured liabilities
Property, plant and equipment – land	\$247,696	\$247,696	Long-term secured loans
Property, plant and equipment – buildings	232,270	240,466	Long-term secured loans
Total	\$479,966	\$488,162	

9. SIGNIFICANT CONTINGENCIES AND UNRECOGNIZED CONTRACT COMMITMENTS

As of December 31, 2023 and 2022, the details of significant contingencies and unrecognized contract commitments were as follows (in thousand dollars):

LuxNet Corporation and Subsidiaries

Notes to Consolidated Financial Statements - (Continued)

(Amounts Expressed in Thousands of New Taiwan Dollars unless Otherwise Specified)

	As of	
Nature of Contract	Dec. 31, 2023	Dec. 31, 2022
Guarantee notes issued as collateral for bank loans	USD 17,500	USD 17,500
	NTD 1,025,000	NTD 1,025,000

10. <u>SIGNIFICANT DISASTER LOSS</u>

None.

11. <u>SIGNIFICANT SUBSEQUENT EVENT</u>

None.

12. OTHERS

(1) Categories of financial instruments

Financial assets

	As of	
	Dec. 31, 2023	Dec. 31, 2022
Financial assets measured at fair value through other		
comprehensive income	\$131,836	\$126,347
Financial assets measured at amortized cost:		
Cash and cash equivalents (exclude cash on hand)	1,832,191	483,720
Accounts receivables	300,474	254,402
Other receivables	25,509	14,160
Subtotal	2,158,174	752,282
Total	\$2,290,010	\$878,629

Financial liabilities

LuxNet Corporation and Subsidiaries

Notes to Consolidated Financial Statements - (Continued)

(Amounts Expressed in Thousands of New Taiwan Dollars unless Otherwise Specified)

	As	As of	
	Dec. 31, 2023	Dec. 31, 2022	
Financial liabilities at amortized cost:			
Short-term borrowings	\$-	\$52,821	
Accounts payables	362,421	302,121	
Other payables (includes related parties)	112,715	75,561	
Long-term borrowings		220,000	
Total	\$475,136	\$650,503	

(2) Financial risk management objectives and policies

The Group's principal financial risk management objective is to manage the market risk, credit risk and liquidity risk related to its operating activates. The Group identifies, measures, and manages the aforementioned risks based on Group's policy and risk appetite.

The Group has established appropriate policies, procedures and internal controls for financial risk management. Before entering into significant transactions, the due approval process by the Board of Directors and Audit Committee must be carried out based on related protocols and internal control procedures. The Group complies with its financial risk management policies at all times.

(3) Market risk

Market risk is the risk that the fair value or future cash flows of a financial instrument will fluctuate because of the changes in market prices. Market risk comprises currency risk, interest rate risk and other price risk (such as equity instruments).

In practice, it is rarely the case that a single risk variable will change independently from other risk variables. There are usually interdependencies between risk variables. However, the sensitivity analysis disclosed below does not take into account the interdependencies between risk variables.

Foreign currency risk

The Group's exposure to the risk of changes in foreign exchange rates relates primarily to the

LuxNet Corporation and Subsidiaries

Notes to Consolidated Financial Statements - (Continued)

(Amounts Expressed in Thousands of New Taiwan Dollars unless Otherwise Specified)

Group's operating activities (when revenue or expense is denominated in a different currency from the Group's functional currency) and the Group's net investments in foreign subsidiaries.

The Group has certain foreign currency receivables to be denominated in the same foreign currency with certain foreign currency payables; therefore natural hedge is received. Furthermore, as net investments in foreign subsidiaries are for strategic purposes, they are not hedged by the Group.

The foreign currency sensitivity analysis of the possible change in foreign exchange rates on the Group's profit is performed on significant monetary items denominated in foreign currencies as at the end of the reporting period. The Group's foreign currency risk is mainly related to the volatility in the exchange rates for foreign currency USD. The information of the sensitivity analyses is as follows:

When NTD is weakened/strengthened against foreign currency USD by 5%, the profit for the years ended December 31, 2023 and 2022 increased/decreased by NT\$13,595 thousand and NT\$5,714 thousand, respectively.

Interest rate risk

Interest rate risk is the risk that the fair value of future cash flows of a financial instrument will fluctuate because of changes in market interest rates. The Group's exposure to the risk of changes in market interest rates relates primarily to the Group's loans and receivables at variable interest rates, bank borrowings with fixed interest rates and variable interest rates.

The interest rate sensitivity analysis is performed on items exposed to interest rate risk as of the end of the reporting period, including investments and borrowings with variable interest rates. If interest rate increases/decreases by 10 basis points, the net income (loss) for the years ended December 31, 2023 and 2022 would increase/decrease by NT\$605 thousand and decreases / increases by NT\$59 thousand, respectively.

Equity price risk

The fair value of the Group's unlisted equity securities to market price risk arising from uncertainties about future values of the investment securities. The Group's unlisted equity securities measured at financial assets measured at fair value through other comprehensive income. The Group manages the equity price risk through diversification and placing limits on

LuxNet Corporation and Subsidiaries

Notes to Consolidated Financial Statements - (Continued)

(Amounts Expressed in Thousands of New Taiwan Dollars unless Otherwise Specified)

individual and total equity instruments. Reports on the equity portfolio are submitted to the Group's senior management on a regular basis. The Group's board of directors reviews and approves all equity investment decisions.

Please refer to Note 12(8) for sensitivity analysis information of other equity instruments whose fair value measurement is categorized under Level 3.

(4) Credit risk management

Credit risk is the risk that counterparty will not meet its obligations under a contract, leading to a financial loss. The Group is exposed to credit risk from operating activities (primarily for accounts receivables and notes receivables) and from its financing activities, including bank deposits and other financial instruments.

Credit risk is managed by each business unit subject to the Group's established policy, procedures and control relating to credit risk management. Credit limits are established for all counterparties based on their financial position, rating from credit rating agencies, historical experience, prevailing economic condition and the Group's internal rating criteria, etc. Certain counterparties' credit risk will also be managed by taking credit enhancing procedures, such as requesting for prepayment.

As of December 31, 2023 and 2022, accounts receivables from top ten customers represented 85% and 83% of the total accounts receivables of the Group, respectively. The credit concentration risk of other accounts receivable is relatively insignificant.

Credit risk from balances with banks and other financial instruments is managed by the Group's treasury in accordance with the Group's policy. The Group only transacts with counterparties approved by the internal control procedures, which are banks and financial institutions with good credit rating and with no significant default risk. Consequently, there is no significant credit risk for these counterparties.

The Group adopted IFRS 9 to assess the expected credit losses. Except for the trade receivables, the remaining debt instrument investments which are not measured atfair value through profit or loss, low credit risk for these investments is a prerequisite upon acquisition and by using their credit risk as a basis. An assessment is made at each reporting date as to whether the credit risk has substantially increased in order to determine the method of measuring the loss allowance

LuxNet Corporation and Subsidiaries

Notes to Consolidated Financial Statements - (Continued)

(Amounts Expressed in Thousands of New Taiwan Dollars unless Otherwise Specified)

and the loss ratio. As of December 31, 2023 and 2022, the Group didn't have debt instrument investments which are not measured atfair value through profit or loss.

Financial assets are written off when there is no realistic prospect of future recovery (the issuer or the debtor is in financial difficulties or bankruptcy).

(5) Liquidity risk management

The Group's objective is to a balance between continuity of funding and flexibility through the use cash and cash equivalents, bank loans, etc. The table below summarizes the maturity profile of the Group's financial liabilities based on the contractual undiscounted payments and contractual maturity. The payment amount includes the contractual interest. The undiscounted interest payment relating to borrowings with variable interest rates is extrapolated based on the estimated interest rate yield curve as at the end of the reporting period.

Non-derivative financial liabilities

	Less than 1 year	1 to 5 years	Total
As of December 31, 2023			
Accounts payables	\$362,421	\$-	\$362,421
Other payables	112,715	-	112,715
As of December 31, 2022			
Short-term borrowings	\$53,284	\$-	\$53,284
Accounts payables	302,121	-	302,121
Other payables	75,561	-	75,561
Long-term borrowings	3,991	222,322	226,313

(6) Reconciliation of liabilities arising from financing activities

Reconciliation of liabilities for the year ended December 31, 2023:

LuxNet Corporation and Subsidiaries

Notes to Consolidated Financial Statements - (Continued)
(Amounts Expressed in Thousands of New Taiwan Dollars unless Otherwise Specified)

			Total liabilities
	Short-term	Long-term	from financing
	borrowings	borrowings	activities
As of Jan. 1, 2023	\$52,821	\$220,000	\$272,821
Cash flows	(52,821)	(220,000)	(272,821)
Non-cash flows			
As of Dec. 31, 2023	S -	\$ -	\$ -

Reconciliation of liabilities for the year ended December 31, 2022:

			Total liabilities
	Short-term	Long-term	from financing
	borrowings	borrowings	activities
As of Jan. 1, 2022	\$88,150	\$320,000	\$408,150
Cash flows	(35,329)	(100,000)	(135,329)
Non-cash flows			
As of Dec. 31, 2022	\$52,821	\$220,000	\$272,821

(7) Fair values of financial instruments

A. The methods and assumptions applied in determining the fair value of financial instruments

Fair value is the price that would be received to sell a financial assets or paid to transfer a financial liabilities in an orderly transaction between market participants at the measurement date. The following methods and assumptions were used by the Group to measure or disclose the fair values of financial assets and liabilities:

- (a) The carrying amount of cash and cash equivalents, receivables, payables and other current liabilities approximate their fair value due to their short maturities.
- (b) For financial assets and liabilities traded in an active market with standard terms and conditions, their fair value is determined based on market quotation price (including listed equity securities etc.) at the report date.
- (c) Fair value of equity instruments without market quotations (including private company equity securities) are estimated using the market method valuation techniques based on

LuxNet Corporation and Subsidiaries

Notes to Consolidated Financial Statements - (Continued)

(Amounts Expressed in Thousands of New Taiwan Dollars unless Otherwise Specified)

parameters such as prices based on market transactions of equity instruments of identical or comparable entities and other relevant information (for example, inputs such as discount for lack of marketability, P/E ratio of similar entities and Price-Book ratio of similar entities).

- (d) Fair value of bank loans and other non-current liabilities are determined based on the counterparty prices or valuation method. The valuation method uses DCF method as a basis, and the assumptions such as the interest rate and discount rate are primarily based on relevant information of similar instrument (such as yield curves published by the Taipei Exchange, average prices for Fixed Rate Commercial Paper published by Reuters and credit risk, etc.).
- (e) The fair value of derivatives which are not options and without market quotations, is determined based on the counterparty prices or discounted cash flow analysis using interest rate yield curve for the contract period.

B. Fair value of financial instruments measured at amortized cost

The carrying amount of the Group's financial assets and liabilities measure at amortized cost approximates their fair value.

C. Fair value measurement hierarchy for financial instruments

Please refer to Note 12(8) for fair value measurement hierarchy for financial instruments of the Group.

(8) Fair value measurement hierarchy

A. Fair value measurement hierarchy

All assets and liabilities for which fair value is measured or disclosed in the financial statements are categorized within the fair value hierarchy, based on the lowest level input that is significant to the fair value measurement as a whole. Level 1, 2 and 3 inputs are described as follows:

Level 1 – Quoted (unadjusted) market prices in active markets for identical assets or liabilities that the entity can access at the measurement date

LuxNet Corporation and Subsidiaries

Notes to Consolidated Financial Statements - (Continued)
(Amounts Expressed in Thousands of New Taiwan Dollars unless Otherwise Specified)

Level 2 – Inputs other than quoted prices included within Level 1 that are observable for the asset or liability, either directly or indirectly

Level 3 – Unobservable inputs for the asset or liability

For assets and liabilities that are recognized in the financial statements on a recurring basis, the Group determines whether transfers have occurred between Levels in the hierarchy by re-assessing categorization at the end of each reporting period.

B. Fair value measurement hierarchy of the Group's assets and liabilities

The Group does not have assets that are measured at fair value on a non-recurring basis, the Group's assets and liabilities measured at fair value on a recurring basis is as follows:

As of December 31, 2023

<u>Financial assets:</u>	Level 1	Level 2	Level 3	Total
Equity instrument measured at fair value				
through other comprehensive income	\$-	\$-	\$131,836	\$131,836
As of December 31, 2022				
Financial assets:	Level 1	Level 2	Level 3	Total
Equity instrument measured at fair value				
through other comprehensive income	<u>\$-</u>	\$-	\$126,347	\$126,347

Transfers between Level 1 and Level 2 during the period

For the year ended December 31, 2023 and 2022, there were no transfers between Level 1 and Level 2 fair value hierarchy.

Reconciliations for fair value measurement in Level 3 of the fair value hierarchy

For the year ended December 31, 2023 and 2022, the fair value hierarchy for movements during the period is as follows:

LuxNet Corporation and Subsidiaries

Notes to Consolidated Financial Statements - (Continued)

(Amounts Expressed in Thousands of New Taiwan Dollars unless Otherwise Specified)

As of Jan. 1, 2023	Financial assets measured at fair value through other comprehensive income \$126,347
Amount recognized in other comprehensive income (presented in "Unrealized gain (loss) on equity instruments investments measured at fair value through other comprehensive income)	5,489
As of Dec. 31, 2023	\$131,836
	Financial assets measured at fair value through other comprehensive income
As of Jan. 1, 2022	\$317,107
	Ψ317,107
Amount recognized in other comprehensive income (presented in "Unrealized gain (loss) on equity instruments investments measured at fair value through other comprehensive income)	(190,760)

<u>Information on significant unobservable inputs to valuation</u>

Description of significant unobservable inputs to valuation of recurring fair value measurements categorized within Level 3 of the fair value hierarchy is as follows:

As of December 31, 2023

		Significant		Relationship	
	Valuation	unobservable	Quantitative	between inputs and	Sensitivity of the input to
_	techniques	inputs	information	fair value	fair value

Financial assets:

Financial assets measured at fair value through other comprehensive income

Stocks Market comparable Multiplier of 2.9 The higher the Increase (decrease) in the

LuxNet Corporation and Subsidiaries

Notes to Consolidated Financial Statements - (Continued) (Amounts Expressed in Thousands of New Taiwan Dollars unless Otherwise Specified)

	listed company approach	price-to book ratio		multiplier of price-to book ratio, the higher the fair value of the stocks	book to market ratio multiples by 10% would result in decrease (increase) in the Group's profit or loss by NT\$13,184 thousand.
As of I	December 31, 202	Discount for lack of marketability	34.00%	marketability, the	Increase (decrease) in the book to market ratio multiples by 10% would result in decrease (increase) in the Group's profit or loss by NT\$5,898 thousand.
— Financial assets	Valuation techniques	Significant unobservable inputs	Quantitative information	Relationship between inputs and fair value	Sensitivity of the input to fair value

Financial assets:

Financial assets measured at fair value through other comprehensive income

Stocks	Market comparable	Multiplier of	1.95	The higher the	Increase (decrease) in the
	listed company	price-to book		multiplier of	book to market ratio
	approach	ratio		price-to book ratio,	multiples by 10% would
				the higher the fair	result in decrease (increase)
				value of the stocks	in the Group's profit or loss
					by NT\$12,635 thousand.
		Discount for	29.17%	The higher the	Increase (decrease) in the
		lack of		discount for lack of	book to market ratio
		marketability		marketability, the	multiples by 10% would
				lower the fair value	result in decrease (increase)
				of the stocks	in the Group's profit or loss
					by NT\$5,203 thousand.

<u>Valuation process used for fair value measurements categorized within Level 3 of the fair value hierarchy</u>

LuxNet Corporation and Subsidiaries
Notes to Consolidated Financial Statements - (Continued)

(Amounts Expressed in Thousands of New Taiwan Dollars unless Otherwise Specified)

The Group's financial department is responsible for validating the fair value measurements and ensuring that the results of the valuation are in line with market conditions, based on independent and reliable inputs which are consistent with other information and represent exercisable prices. The department analyses the movements in the values of assets and liabilities which are required to be remeasured or re-assessed as per the Group's accounting policies at each reporting date.

(9) Significant financial assets and liabilities denominated in foreign currencies

Information regarding the Group's significant financial assets and liabilities denominated in foreign currencies was listed below (In thousands dollars):

	As of					
	De	ecember 31, 20	023	De	cember 31, 2	022
	Foreign	Exchange		Foreign	Exchange	
	currencies	rate	NTD	currencies	rate	NTD
Financial assets						
Monetary items:						
USD	\$18,322	30.70	\$562,779	\$13,918	30.71	\$427,432
Financial liabilities	<u>s</u>					
Monetary items:						
USD	\$9,475	30.70	\$290,887	\$10,197	30.71	\$313,150

The above information is disclosed based on the carrying amount of foreign currency (after converted to functional currency).

The Group's entities' functional currencies are various and hence is not able to disclose the information of exchange gains and losses of monetary financial assets and liabilities by each significant assets and liabilities denominated in foreign currencies. The foreign exchange gain (loss) were NT\$1,863 thousand and NT\$12,179 thousand for the years ended December 31, 2023 and 2022, respectively.

(10) Capital management

LuxNet Corporation and Subsidiaries

Notes to Consolidated Financial Statements - (Continued)

(Amounts Expressed in Thousands of New Taiwan Dollars unless Otherwise Specified)

The primary objective of the Group's capital management is to ensure that it maintains a strong credit rating and healthy capital ratios in order to support its business and maximize shareholder value. The Group manages and adjusts its capital structure considering changes in economic conditions. To maintain or adjust the capital structure, the Group may adjust dividend payment to shareholders, return capital to shareholders or issue new shares.

13. OTHER DISCLOSURES

- (1) Information on significant transactions
 - A. Financing provided to others: Please refer to attachment 1.
 - B. Endorsement/Guarantee provided to others: None.
 - C. Marketable securities held as of December 31, 2023 (excluding investments in subsidiaries, associates and joint ventures): Please refer to attachment 2.
 - D. Individual securities acquired or disposed of with accumulated amount of at least NT\$ 300 million or 20 percent of the paid-in capital for the year ended December 31, 2023: None.
 - E. Acquisition of individual real estate with amount of at least NT\$300 million or 20 percent of the paid-in capital for the year ended December 31, 2023: None.
 - F. Disposal of individual real estate with amount of at least NT\$300 million or 20 percent of the paid-in capital for the year ended December 31, 2023: None.
 - G. Related party transactions with purchase or sales amount of at least NT\$100 million or 20 percent of the paid-in capital for the year ended December 31, 2023: None.
 - H. Receivables from related parties of at least NT\$100 million or 20 percent of the paid-in capital as of December 31, 2023: None.
 - I. Derivative instrument transactions: None.
 - J. Intercompany relationships and significant intercompany transactions for the year ended December 31, 2023: None.

LuxNet Corporation and Subsidiaries

Notes to Consolidated Financial Statements - (Continued)

(Amounts Expressed in Thousands of New Taiwan Dollars unless Otherwise Specified)

(2) Information on investees

- A. Investees over whom the Company exercises significant influence or control (excluding investees in Mainland China): Please refer to attachment 3.
- B. Investees over which the Company exercises control shall be disclosed of information under Note 13(1):
 - (a) Financing provided to others: None.
 - (b) Endorsement/Guarantee provided to others: None.
 - (c) Marketable securities held as of December 31, 2023 (excluding investments in subsidiaries, associates and joint ventures): None.
 - (d) Individual securities acquired or disposed of with accumulated amount of at least NT\$300 million or 20 percent of the paid-in capital for the year ended December 31, 2023: None.
 - (e) Acquisition of individual real estate with amount of at least NT\$300 million or 20 percent of the paid-in capital for the year ended December 31, 2023: None.
 - (f) Disposal of individual real estate with amount of at least NT\$300 million or 20 percent of the paid-in capital for the year ended December 31, 2023: None.
 - (g) Related party transactions with purchase or sales amount of at least NT\$100 million or 20 percent of the paid-in capital for the year ended December 31, 2023: None.
 - (h) Receivables from related parties of at least NT\$100 million or 20 percent of the paid-in capital as of December 31, 2023: None.
 - (i) Derivative instrument transactions: None.
- (3) Information on investments in Mainland China: None.

LuxNet Corporation and Subsidiaries

Notes to Consolidated Financial Statements - (Continued)

(Amounts Expressed in Thousands of New Taiwan Dollars unless Otherwise Specified)

(4) Information of major shareholders:

Shares		Percentage of
Name	Number of shares	ownership
Optoway Technology Incorporation	15,620,000	11.09%
TriKnight Capital Corporation	12,930,990	9.18%

14. OPERATING SEGMENT

- (1) The Group's revenues are mainly from active components for optical communication. The chief operating decision maker (CODM) of the Group used overall operating results as the basis for evaluating performance and considered the Group a single segment.
- (2) Geographical information
 - (a) Revenues from external customers

For the year ended December 31,		
2023 2022		
\$139,243	\$107,154	
110,459	234,535	
2,681,905	948,901	
24,880	27,956	
\$2,956,487	\$1,318,546	
	2023 \$139,243 110,459 2,681,905 24,880	

Revenue is based on the geographical location of customer.

(b) Non-current assets

	As of		
	Dec. 31, 2023	Dec. 31, 2022	
Taiwan	\$661,359	\$709,177	

(3) Information about major customers: sales from individual customers represent over 10% of the Group's operating revenues is as below:

LuxNet Corporation and Subsidiaries

Notes to Consolidated Financial Statements - (Continued)

(Amounts Expressed in Thousands of New Taiwan Dollars unless Otherwise Specified)

	For the year ende	d December 31,
	2023	2022
Customer of LC01082	\$2,665,959	\$941,848
Customer of LC01055	note	162,682

Note: sales that was below 10% of the Group's operating revenues need not be disclosed.

LUXNET CORPORATION AND SUBSIDIARIES

Loans to other parties

For the Years Ended December 31, 2023

Attachment 1

(In Thousands of New Taiwan Dollars)

									Amount of sales to			Colla	nteral	Limit of financing amount for	
NO.			Financial	Maximum balance		Actual amount	Interest	Nature of	(purchases from)	Reason for	Loss			individual	Limit of total
(Note1)	Lender	Counter-party	accounting account	for the period	Ending balance	provided	rate	financing	counter-party	financing	Allowance	Item	Value	counter-party	financing amount
0	Luxnet Corporation	Toptrans (Suzhou) Corporation Limited	Other receivables	\$3,003 (Note 5)	\$18,156 (Note 5)	\$3,003 (Note 5)	2.00%	Need for short term financing	\$-	Business turnover	\$3,003	-	\$-	\$303,599 (Note 2,4)	\$1,214,394 (Note 3)

Note 1: Luxnet corporation is coded "0".

Note 2: The amount loaned to a company from the Company or from subsidiaries shall not exceed 10% of the entity's net worth.

Note 3: The total amounts loaned to all companies shall not exceed 40% of the Company's net worth.

Note 4: According to the Company's "Procedure to provide financing to others", a public offering company that meets the requirements of Article 3, paragraph 4

in the event of providing financing to each other between directly/indirectly 100%-owned foreign subsidiaries, the lending amount is not subject to the limit of 40% of the Company's net equity.

Note 5: Amounts in foreign currencies are translated into New Taiwan dollars using the exchange rates on the balance sheet date.

LUXNET CORPORATION AND SUBSIDIARIES

Marketable Securities Held (Excluding Investments in Subsidiaries, Associates and Jointly Ventures)

As of December 31, 2023

Attachment 2

(In Thousands of New Taiwan Dollars)

	1		Т	ı		(III THOUSAI	ilus of New 1a	iiwaii Dollais
					As of Decem	nber 31, 2023		
						Percentage of		
Name of Held Company	Type and Name of Marketable Securities	Relationship with the Issuer	Financial Statement Account	Shares (Unit)	Book Value	ownership (%)	Fair Value	Note
	Stock:							
				220	Φ2.051	0.000/	Ф	
Luxnet Corporation	BANDWIDTH10, INC	-	Financial assets measured at fair value	220	\$2,951	0.00%	\$-	
			through other comprehensive					
			income, noncurrent					
Total	Toutous (Condon) Como antico Limited				1 42 402	0.000/	121 926	
Toptrans Corporation Limited	Toptrans (Suzhou) Corporation Limited	-	Financial assets measured at fair value	-	143,483	9.90%	131,836	
			through other comprehensive					
			income, noncurrent					
	Subtotal				\$146,434		\$131,836	
	Add: Unrealized gains (losses) on equity							
	instruments investment measured at fair							
	value through other comprenensive income				(14,598)			
	Total				\$131,836			
					Ψ101,000			

LUXNET CORPORATION AND SUBSIDIARIES

Investees over Which the Company Exercise Significant Influence or Control Directly or Indirectly (Excluding Investees in Mainland China)

As of December 31, 2023

Attachment 3

(In Thousands of Foreign Currency / New Taiwan Dollars)

Investor	Investee	Business Location	Main Business and Product	Original Invest As of Dec. 31, 2023	As of Dec. 31, 2022	l	Ending bala Percentage of ownership (%)	nce Book Value	Net Income (Loss) of the Investee	Share of Income (Loss) of the Investee	Note
Luxnet Corporation	Toplight Corporation	Seychelles	Holding company	\$122,980	\$122,980	4,000	100.00%	\$131,836	\$-	\$-	Subsidary
Toplight Corporation	Toptrans Corporation Limited	Hong Kong	Holding company	\$122,980	\$122,980	4,000	100.00%	(Note 1) \$131,836	\$-	\$-	Sub-subsidary
								(Note 1)			

Note 1: Transactions are eliminated when preparing the consolidated financial statements.

Appendix II: Parent-company-only Financial Statements As of December 31, 2023 and 2022 and for the years then ended English Translation of Financial Statements and a Report Originally Issued in Chinese

Ticker: 4979

LUXNET CORPORATION PARENT-COMPANY-ONLY FINANCIAL STATEMENTS WITH A REPORT OF INDEPENDENT AUDITORS AS OF DECEMBER 31, 2023 AND 2022 AND FOR THE YEARS THEN ENDED

Address: No. 6, Hejiang Road, Zhongli, Taoyuan City, Taiwan 32061

Telephone: (03)452-5188

The reader is advised that these Parent-company-only financial statements have been prepared originally in Chinese. In the event of a conflict between these financial statements and the original Chinese version or difference in interpretation between the two versions, the Chinese language financial statements shall prevail.

English Translation of Financial Statements and a Report Originally Issued in Chinese

Parent-company-only Financial Statements Index

	Item	Page
1.	Cover sheet	1
2.	Index	2
3.	Report of Independent Auditors	3-8
4.	Parent-company-only Balance Sheets	9-10
5.	Parent-company-only Statements of Comprehensive Income	11
6.	Parent-company-only Statements of Changes in Equity	12
7.	Parent-company-only Statements of Cash Flows	13
8.	Notes to the Parent-company-only Financial Statements	
	(1) History and organization	14
	(2) Date and procedures of authorization of financial statements for issue	14-15
	(3) Newly issued or revised standards and interpretations	15-17
	(4) Summary of significant accounting policies	17-40
	(5) Significant accounting judgments, estimates and assumptions	40-43
	(6) Contents of significant accounts	43-69
	(7) Related party transactions	69-70
	(8) Pledged assets	71
	(9) Significant contingencies and unrecognized contract commitments	71
	(10) Significant disaster loss	71
	(11) Significant subsequent events	71
	(12) Others	71-79
	(13) Other disclosures	79
	1. Information on significant transactions	79-80
	2. Information on investees	80-81
	3. Information on investments in Mainland China	81
	4. Information on major shareholders	81
	(14) Operating segment	81
9.	Details of significant accounts	85-102

English Translation of Financial Statements and a Report Originally Issued in Chinese

REPORT OF INDEPENDENT AUDITORS

To The Board of Directors of LuxNet Corporation

Introduction

We have audited the accompanying parent-company-only balance sheets of LuxNet Corporation (the "Company") as of December 31, 2023, and the related parent-company-only statements of comprehensive income, changes in equity and cash flows for the year then ended, and notes to the parent-company-only financial statements, including the summary of significant accounting policies (together referred as "the parent-company-only financial statements").

In our opinion, the parent-company-only financial statements referred to above present fairly, in all material respects, the parent-company-only financial position of the Company as of December 31, 2023, and its parent-company-only financial performance and cash flows for the year then ended, in conformity with the requirements of the Regulations Governing the Preparation of Financial Reports by Securities Issuers.

Basis for Opinion

We conducted our audits in accordance with the Regulations Governing Financial Statement Audit and Attestation Engagements of Certified Public Accountants and the Standards on Auditing of the Republic of China. Our responsibilities under those standards are further described in the Auditors' Responsibilities for the Audit of the parent-company-only Financial Statements section of our report. We are independent of the Company in accordance with the Norm of Professional Ethics for Certified Public Accountant of the Republic of China (the "Norm"), and we have fulfilled our other ethical responsibilities in accordance with the Norm. We believe that the audit evidence we have obtained is sufficient and appropriate to provide a basis for our opinion.

(*To be continued*)

3

Key Audit Matters

Key audit matters are those matters that, in our professional judgment, were of most significance in our audit of 2023 parent-company-only financial statements. These matters were addressed in the context of our audit of the parent-company-only financial statements as a whole, and in forming our opinion thereon, and we do not provide a separate opinion on these matters.

Revenue Recognition

We determine that revenue recognition is one of the key audit matters. The Company's revenue amounting to NT\$ 2,956,487 thousand for the year ended December 31, 2023 is a significant account to the Company's Parent-company-only financial statements. The Company has conducted these sale activities in multi-marketplace. Furthermore, varieties of sale terms and conditions enacted in the main sale contracts or sale orders judging and determining the performance obligation and the time of satisfaction. We therefore conclude that there are significant risks with respect to the topic of revenue recognition. Our audit procedures therefore include, but not limit to, evaluating the properness of accounting policy for revenue recognition, assessing and testing the effectiveness of relevant internal controls related to revenue recognition, sampling-test of details, including obtaining major sale orders or agreements to inspect the terms and conditions, checking the consistency of the fulfillment timing between determining the performance obligation of revenues recognition and the major sales orders or agreements for their terms and conditions, performing analytical review procedures of sale revenues, executing sale cut-off tests, and reviewing the sales return and sales discount after for the years then ended, etc. We have also evaluated the appropriateness of the related disclosure in Notes 4 and 6 to the parent-company-only financial statements.

Market valuation on Inventory

We determine that provision against inventory is also one of the key audit matters. The Company's inventory in amount of NT\$559,947 thousand, representing 16% of parent-company-only total assets, as of December 31, 2023 is significant to the Company's financial statements. Inventories, including active components for optical communication and modules, are mostly customized products. Considering the rapid changes in communication technology, the calculation of the allowance for inventory market decline and write-off obsolescence involves significant management judgment. With respect to the key audit matter – provision against inventory, our audit procedures include, but not limit to, evaluating the appropriateness of inventory provision policy including how to identify the phased-out or slow-moving items, testing the correctness of inventory aging report, analyzing the reasons for slow-moving inventory and analyzing turnover rate of inventory at the end of period, performing observation on the Company's inventory physical taking, and looking into the status of inventory utilization. We have also evaluated the appropriateness of the related disclosure in Notes 5 and 6 to the parent-company-only financial statements.

Responsibilities of Management and Those Charged with Governance for the Parent-company-only Financial Statements

Management is responsible for the preparation and fair presentation of the parent-company-only financial statements in accordance with the requirements of the Regulations Governing the Preparation of Financial Reports by Securities Issuers and for such internal control as management determines is necessary to enable the preparation of parent-company-only financial statements that are free from material misstatement, whether due to fraud or error.

In preparing the parent-company-only financial statements, management is responsible for assessing the ability to continue as a going concern of the Company, disclosing, as applicable, matters related to going concern and using the going concern basis of accounting unless management either intends to liquidate the Company or to cease operations, or has no realistic alternative but to do so.

Those charged with governance, including audit committee or supervisors, are responsible for overseeing the financial reporting process of the Company.

Auditor's Responsibilities for the Audit of the Parent-company-only Financial Statements

Our objectives are to obtain reasonable assurance about whether the parent-company-only financial statements as a whole are free from material misstatement, whether due to fraud or error, and to issue an auditor's report that includes our opinion. Reasonable assurance is a high level of assurance, but is not a guarantee that an audit conducted in accordance with the Standards on Auditing of the Republic of China will always detect a material misstatement when it exists. Misstatements can arise from fraud or error and are considered material if, individually or in the aggregate, they could reasonably be expected to influence the economic decisions of users taken on the basis of these parent-company-only financial statements.

As part of an audit in accordance with the Standards on Auditing of the Republic of China, we exercise professional judgment and maintain professional skepticism throughout the audit. We also:

- 1.Identify and assess the risks of material misstatement of the parent-company-only financial statements, whether due to fraud or error, design and perform audit procedures responsive to those risks, and obtain audit evidence that is sufficient and appropriate to provide a basis for our opinion. The risk of not detecting a material misstatement resulting from fraud is higher than for one resulting from error, as fraud may involve collusion, forgery, intentional omissions, misrepresentations, or the override of internal control.
- 2.Obtain an understanding of internal control relevant to the audit in order to design audit procedures that are appropriate in the circumstances, but not for the purpose of expressing an opinion on the effectiveness of the internal control of the Company.

- 3. Evaluate the appropriateness of accounting policies used and the reasonableness of accounting estimates and related disclosures made by management.
- 4. Conclude on the appropriateness of management's use of the going concern basis of accounting and, based on the audit evidence obtained, whether a material uncertainty exists related to events or conditions that may cast significant doubt on the ability to continue as a going concern of the Company. If we conclude that a material uncertainty exists, we are required to draw attention in our auditor's report to the related disclosures in the parent-company-only financial statements or, if such disclosures are inadequate, to modify our opinion. Our conclusions are based on the audit evidence obtained up to the date of our auditor's report. However, future events or conditions may cause the Company to cease to continue as a going concern.
- 5.Evaluate the overall presentation, structure and content of the parent-company-only financial statements, including the accompanying notes, and whether the parent-company-only financial statements represent the underlying transactions and events in a manner that achieves fair presentation.
- 6.Obtain sufficient appropriate audit evidence regarding the financial information of the entities or business activities within the Company to express an opinion on the parent-company-only financial statements. We are responsible for the direction, supervision and performance of the Company audit. We remain solely responsible for our audit opinion.

We communicate with those charged with governance regarding, among other matters, the planned scope and timing of the audit and significant audit findings, including any significant deficiencies in internal control that we identify during our audit.

We also provide those charged with governance with a statement that we have complied with relevant ethical requirements regarding independence, and to communicate with them all relationships and other matters that may reasonably be thought to bear on our independence, and where applicable, related safeguards.

From the matters communicated with those charged with governance, we determine those matters that were of most significance in the audit of 2023 parent-company-only financial statements and are therefore the key audit matters. We describe these matters in our auditor's report unless law or regulation precludes public disclosure about the matter or when, in extremely rare circumstances, we determine that a matter should not be communicated in our report because the adverse consequences of doing so would reasonably be expected to outweigh the public interest benefits of such communication.

/s/Cheng, Ching-Piao

/s/Chen, Kuo-Shuai

Ernst & Young Taiwan, R.O.C. March 8th, 2024

Notices to Readers

The accompanying Parent-company-only financial statements are intended only to present the Parent-company-only financial position, results of operations and cash flows in accordance with accounting principles and practices generally accepted in the Republic of China and not those of any other jurisdictions. The standards, procedures and practices to audit such Parent-company-only financial statements are those generally accepted and applied in the Republic of China.

Accordingly, the accompanying Parent-company-only financial statements and report of independent accountants are not intended for use by those who are not informed about the accounting principles or auditing standards generally accepted in the Republic of China, and their applications in practice. As the financial statements are the responsibility of the management, Ernst & Young cannot accept any liability for the use of, or reliance on, the English translation or for any errors or misunderstandings that may derive from the translation.

Parent-Company-Only Balance Sheets

As of December 31, 2023 and 2022

(Amounts Expressed In Thousands of New Taiwan Dollars)

	Assets		As of December	31, 2023	As of December	31, 2022
Code	Accounts	Notes	Amount	%	Amount	%
	Current assets					
1100	Cash and cash equivalents	4, 6(1)	\$1,832,266	52	\$483,826	23
1170	Accounts receivables, net	4, 6(2), 6(15)	300,474	8	254,402	12
1200	Other receivables	4, 6(15)	25,509	1	14,160	1
1220	Current tax assets	4	870	-	65	-
130x	Inventories	4, 6(3)	559,947	16	467,024	23
1419	Other prepaid expense		3,552	-	3,196	-
1421	Prepayments		1,903	-	6,856	-
1470	Other current assets		2,361		7,499	1
11xx	Total current assets		2,726,882	77	1,237,028	60
	Non-current assets					
1550	Investment accounted for under equity method	4, 6(4)	131,836	4	126,347	6
1600	Property, plant and equipment	4, 6(5), 7, 8	654,255	19	706,069	34
1780	Intangible assets	4, 6(6)	874	-	618	-
1900	Other non-current assets	4, 6(7), 6(10)	6,230	-	2,490	-
15xx	Total non-current assets		793,195	23	835,524	40
1xxx	Total Assets		\$3,520,077	100	\$2,072,552	100

Parent-Company-Only Balance Sheets (Continued)

As of December 31, 2023 and 2022

(Amounts Expressed In Thousands of New Taiwan Dollars)

	Liabilities and Equity		As of December	er 31,	As of December	er 31,
Code	Accounts	Notes	Amount	%	Amount	%
	Current liabilities					
2100	Short-term borrowings	4, 6(8)	\$-	-	\$52,821	2
2130	Contract liabilities	4, 6(14)	6,255	-	2,874	-
2170	Accounts payable		362,421	11	302,121	15
2200	Other payables	4, 6(11)	111,895	3	74,771	4
2220	Other payables - related parties	7	820	-	790	-
2399	Other current liabilities		2,700		2,157	
21xx	Total current liabilities		484,091	14	435,534	21
	Non-current liabilities					
2540	Long-term borrowings	4, 6(9), 8			220,000	11
25xx	Total non-current liabilities			_	220,000	11
2xxx	Total liabilities		484,091	14	655,534	32
	Equity attributable to shareholders of the paren	4, 6(12)				
3100	Capital					
3110	Common stock		1,408,398	40	1,323,578	64
3200	Capital surplus		1,099,148	31	4,146	-
3300	Retained earnings					
3310	Legal reserve		10,943	-	-	-
3320	Special reserve		20,088	-	-	-
3350	Unappropriated earnings		512,007	15	109,427	5
3400	Other components of equity		(14,598)		(20,133)	(1)
3xxx	Total equity		3,035,986	86	1,417,018	68
3x2x	Total liabilities and equity		\$3,520,077	100	\$2,072,552	100
	(The common in a rate one or interest	1 a	a a ma ali data difin			

Parent-Company-Only Statements of Comprehensive Income For the Years Ended December 31, 2023 and 2022

(Amounts Expressed In Thousands of New Taiwan Dollars, Except for Earnings Per Share)

			2023		2022	
	Accounts	Notes	Amount	%	Amount	%
	Operating revenues	4, 6(14), 7	\$2,956,487	100	\$1,318,546	100
	Operating costs	6(3)	(2,382,737)	(81)	(921,760)	(70)
5900	Gross profit		573,750	19	396,786	30
6000	Operating expenses	7				
6100	Sales and marketing		(8,595)	-	(10,527)	(1)
6200	General and administrative		(68,242)	(2)	(50,787)	(4)
6300	Research and development		(53,938)	(2)	(66,643)	(5)
6450	Reversal of expected credit losses (expected credit losses)	6(15)	(5)		4,680	1
	Total operating expenses		(130,780)	(4)	(123,277)	(9)
6900	Operating income		442,970	15	273,509	21
7000	Non-operating incomes and expenses	6(17), 7				
7100	Interest income		8,645	-	3,147	-
7010	Other incomes		608	-	4,193	-
7020	Other gains and losses	7	(5,164)	-	(3,627)	-
7050	Finance costs		(4,671)	-	(7,086)	(1)
7055	Reversal of expected credit losses	6(15)			659	_
	Total non-operating incomes and expenses		(582)	-	(2,714)	(1)
7900	Income before income tax		442,388	15	270,795	20
7950	Income tax expense	4, 6(19)				
8200	Net income		442,388	15	270,795	20
0200		(10)				
	Other comprehensive income (loss)	6(18)				
	Items that not be reclassified subsequently to profit or loss		(020)		0.7.6	
8311	Remeasurements of defined benefit plans		(928)	-	956	- (1.4)
8320	Share of other comprehensive income (loss) of subsidiaries, associates		5,489	-	(190,760)	(14)
0000	and joint ventures accounted for under the equity method		4.561		(100.004)	(1.4)
	Total other comprehensive income (loss), net of tax		4,561	- 15	(189,804)	(14)
8500	Total comprehensive income (loss)		446,949	15	80,991	6
9750	Earnings per share-basic (in NTD)	4, 6(20)	\$3.34		\$2.05	
	Earnings per share-diluted (in NTD)	4, 6(20)	\$3.33		\$2.05	
7030	Darmings per snate-unuted (in 141D)	[⁺ , 0(20)	Ψ3.33		Ψ2.03	
			1 1 1 1 1 1 1 1 1 1 1 1 1 1 1 1 1 1 1 1			

Parent-Company-Only Statements of Changes in Equity

For the Years Ended December 31, 2023 and 2022

(Amounts Expressed In Thousands of New Taiwan Dollars)

			Equi	ty Attributabl	e to Sharehol	ders of the Par	ent		
				R	etained Earni	ings	Otl	ners	
							Unrealized		
							gains		
							(losses) on		
							equity		
							instruments		
						Unappropri	investment		
						ated	measured at		
						Earnings	fair value	Unearned	
		Common	Capital	Legal	Special	(Accumulat	through	Employee	
		Stock	Surplus	reserve	reserve	ed deficits)	other	Benefit	Total Equity
Code	Items	3100	3200	3310	3320	3350	3420	3490	31XX
	Balance as of January 1, 2022	\$1,325,115	\$128,386	\$-	\$-	\$(285,203)	\$170,673	\$(2,470)	\$1,336,501
	Overdue unclaimed cash dividend listed as capital		237						237
	Capital surplus used to offset accumulated deficits		(122,879)			122,879			-
D1	Net income in 2022					270,795			270,795
	Other comprehensive income (loss), net of tax, in 2022					956	(190,760)		(189,804)
	Total comprehensive income (loss)					271,751	(190,760)		80,991
	Amortization of employee restricted shares							(711)	(711)
	Employee restricted shares for cancellation	(1,537)	(1,598)					3,135	
Z 1	Balance as of December 31, 2022	1,323,578	4,146	-	-	109,427	(20,087)	(46)	1,417,018
	Appropriation and distribution of 2021 earnings:								
	Legal reserve appropriated			10,943		(10,943)			-
	Special reserve appropriated				20,088	(20,088)			-
	Cash dividends of ordinary share					(7,849)			(7,849)
	Overdue unclaimed cash dividend listed as capital		244						244
	Net income in 2023					442,388			442,388
	Other comprehensive income (loss), net of tax, in 2023					(928)	5,489		4,561
	Total comprehensive income (loss)		244			441,460	5,489		446,949
	Issuance of ordinary shares	85,000	1,093,546						1,178,546
	Share-based payment transaction		1,471						1,471
	Amortization of employee restricted shares							(393)	(393)
T2	Employee restricted shares for cancellation	(180)	(259)					439	
Z 1	Balance as of December 31, 2023	\$1,408,398	\$1,099,148	\$10,943	\$20,088	\$512,007	\$(14,598)	<u> </u>	\$3,035,986

LUXNET CORPORATION AND SUBSIDIARIES

Parent-Company-Only Statements of Cash Flows

For the Years Ended December 31, 2023 and 2022

(Amounts Expressed in Thousands of New Taiwan Dollars)

Code	Items	2023	2022	Code	Items	2023	2022
AAAA	Cash flows from operating activities:			BBBB	Cash flows from investing activities:		
A10000	Income before income tax	\$442,388	\$270,795	B02700	Acquisition of property, plant and equipment	(50,859)	(5,848)
A20000	Adjustments:			B02800	Proceeds from disposal of property, plant and equipment	200	3,091
A20010	Income and expense adjustments:			B04500	Acquisition of intangible assets	(1,088)	(2,100)
A20100	Depreciation	93,540	108,368	B06800	Increase in other non-current assets	(3,290)	(989)
A20200	Amortization	1,914	2,807	BBBB	Net cash provided by (used in) investing activities	(55,037)	(5,846)
A20300	Expected credit loss (gain)	5	(5,339)				
A20900	Interest expense	4,671	7,086	CCCC	Cash flows from financing activities:		
A21200	Interest income	(8,645)	(3,147)	C00100	Repayments of short-term loans	(52,821)	(35,329)
A21900	Cost of share based payment	1,078	(711)	C01600	Increase in (repayment of) short-term loans	-	220,000
A22500	Loss (gain) on disposal of property, plant and equipment	(182)	(159)	C01700	Repayments of long-term loans	(220,000)	(320,000)
A23700	Impairment loss on non-financial assets	7,227	15,381	C04500	Cash dividends paid	(7,849)	-
A23800	Reversal of impairment loss on non-financial assets	(18)	(27)	C04600	Capital increase by cash	1,181,500	-
A29900	Other - loss related to inventories	60,355	32,015	C09900	Other items - overdue unclaimed cash dividend listed	244	237
A30000	Changes in operating assets and liabilities:				as capital surplus		
A31150	Accounts receivables	(46,077)	(118,095)	CCCC	Net cash provided by (used in) financing activities	901,074	(135,092)
A31180	Other receivables	(10,859)	(7,153)				
A31200	Inventories	(153,278)	(208,612)				
A31230	Prepayments	4,597	(5,250)				
A31240	Other current assets	5,138	(4,439)	EEEE	Increase in cash and cash equivalents	1,348,440	115,101
A32125	Contract liabilities	3,381	(3,700)	E00100	Cash and cash equivalents at beginning of period	483,826	368,725
A32150	Accounts payable	60,300	171,656	E00200	Cash and cash equivalents at end of period	\$1,832,266	\$483,826
A32180	Other payables	35,128	11,679				
A32190	Other payables - related parties	30	790				
A32230	Other current liabilities	543	(3,876)				
A32240	Net defined benefit liabilities	(1,127)	(105)				
A33000	Cash generated from (used in) operations	500,109	259,964				
A33100	Interest received	8,155	3,024				
A33300	Interest paid	(5,056)	(6,889)				
A33500	Income tax paid (returned)	(805)	(60)				
AAAA	Net cash provided by (used in) operating activities	502,403	256,039				

Notes to the Parent-company-only Financial Statements
As of December 31, 2023 and 2022 and for the years then ended
(Amounts Expressed in Thousands of New Taiwan Dollars unless Otherwise Specified)

1. HISTORY AND ORGANIZATION

LuxNet Corporation (referred to "the Company") was incorporated on November 15, 2001, and registered under the Ministry of Economic Affairs, ROC. The address of the Company's registered office is No. 6, Hejiang Road, Zhongli, Taoyuan.

The major business activities of the Company were the manufacturing, processing and sale of electronic components and active components for optical communication and the retail sale of electronic materials.

The Company's common shares were publicly listed on the Taipei Exchange ("TPEx") on December 12, 2011.

2. <u>DATE AND PROCEDURE OF AUTHORIZATION OF FINANCIAL STATEMENTS FOR</u> ISSUANCE

The parent-company-only financial statements of the Company for the years ended December 31, 2023 and 2022 were authorized for issue by the board of directors on March 8th, 2024.

3. NEWLY ISSUED OR REVISED STANDARDS AND INTERPRETATIONS

(1) Changes in accounting policies resulting from applying for the first time certain standards and amendments

The company applied for the first time International Financial Reporting Standards, International Accounting Standards, and Interpretations issued, revised or amended which are recognized by Financial Supervisory Commission ("FSC") and become effective for annual periods beginning on or after January 1, 2023. The adoption of these new standards and amendments had no material impact on the company.

(2) Standards or interpretations issued, revised or amended, by International Accounting Standards Board ("IASB") which are endorsed by FSC, but not yet adopted by the company as at the end of the reporting period are listed below.

		Effective Date
Items	New, Revised or Amended Standards and Interpretations	issued by IASB

Notes to Parent-company-only Financial Statements - (Continued) (Amounts Expressed in Thousands of New Taiwan Dollars unless Otherwise Specified)

a	Classification of Liabilities as Current or Non-current –	January 1, 2024
	Amendments to IAS 1	
b	Lease Liability in a Sale and Leaseback - Amendments to	January 1, 2024
	IFRS 16	
С	Non-current Liabilities with Covenants - Amendments to	January 1, 2024
	IAS 1	
d	Supplier Finance Arrangements – Amendments to IAS 7 and	January 1, 2024
	IFRS 7	

(a) Classification of Liabilities as Current or Non-current –Amendments to IAS 1

The amendments are the amendments to paragraphs 69-76 of IAS 1 presentation of financial statements and the amended paragraphs related to the classification of liabilities as current or non-current.

(b) Lease Liability in a Sale and Leaseback – Amendments to IFRS 16

The amendments add seller-lessee additional requirements for the sale and leaseback transactions in IFRS 16, thereby supporting the consistent application of the standard..

(c) Non-current Liabilities with Covenants – Amendments to IAS 1

This amendment is intended to improve the provision of information on long-term debt contracts. The description of the contractual provisions to be complied with in the last 12 months of the reporting period does not affect the classification of such liabilities as current or non-current at the end of the reporting period.

(d) Supplier Finance Arrangements – Amendments to IAS 7 and IFRS 7

The amendments introduced additional information of supplier finance arrangements and added disclosure requirements for such arrangements.

The abovementioned standards and interpretations were issued by IASB and endorsed by FSC so that they are applicable for annual periods beginning on or after January 1, 2024. The new or amended standards and interpretations have no material impact on the company.

(3) Standards or interpretations issued, revised or amended, by IASB which are not endorsed by FSC, and not yet adopted by the company as at the end of the reporting period are listed below.

Notes to Parent-company-only Financial Statements - (Continued) (Amounts Expressed in Thousands of New Taiwan Dollars unless Otherwise Specified)

		Effective Date
Items	New, Revised or Amended Standards and Interpretations	issued by IASB
a	IFRS 10 "Consolidated Financial Statements" and IAS 28	To be determined
	"Investments in Associates and Joint Ventures" - Sale or	by IASB
	Contribution of Assets between an Investor and its	
	Associate or Joint Ventures	
b	IFRS 17 "Insurance Contracts"	January 1, 2023
С	Lack of Exchangeability – Amendments to IAS 21	January 1, 2025

(a) IFRS 10 "Consolidated Financial Statements" and IAS 28 "Investments in Associates and Joint Ventures" – Sale or Contribution of Assets between an Investor and its Associate or Joint Ventures

The amendments address the inconsistency between the requirements in IFRS 10 Consolidated Financial Statements and IAS 28 Investments in Associates and Joint Ventures, in dealing with the loss of control of a subsidiary that is contributed to an associate or a joint venture. IAS 28 restricts gains and losses arising from contributions of non-monetary assets to an associate or a joint venture to the extent of the interest attributable to the other equity holders in the associate or joint ventures. IFRS 10 requires full profit or loss recognition on the loss of control of the subsidiary. IAS 28 was amended so that the gain or loss resulting from the sale or contribution of assets that constitute a business as defined in IFRS 3 between an investor and its associate or joint venture is recognized in full.

IFRS 10 was also amended so that the gains or loss resulting from the sale or contribution of a subsidiary that does not constitute a business as defined in IFRS 3 between an investor and its associate or joint venture is recognized only to the extent of the unrelated investors' interests in the associate or joint venture.

(b) IFRS 17 "Insurance Contracts"

IFRS 17 provides a comprehensive model for insurance contracts, covering all relevant accounting aspects (including recognition, measurement, presentation and disclosure requirements). The core of IFRS 17 is the General (building block) Model, under this model, on initial recognition, an entity shall measure a group of insurance contracts at the total of the fulfilment cash flows and the contractual service margin. The carrying amount of a group of insurance contracts at the end of each reporting period shall be the sum of the liability for

Notes to Parent-company-only Financial Statements - (Continued) (Amounts Expressed in Thousands of New Taiwan Dollars unless Otherwise Specified)

remaining coverage and the liability for incurred claims.

Other than the General Model, the standard also provides a specific adaptation for contracts with direct participation features (the Variable Fee Approach) and a simplified approach (Premium Allocation Approach) mainly for short-duration contracts.

IFRS 17 was issued in May 2017 and it was amended in 2020 and 2021. The amendments include deferral of the date of initial application of IFRS 17 by two years to annual beginning on or after January 1, 2023 (from the original effective date of January 1, 2021); provide additional transition reliefs; simplify some requirements to reduce the costs of applying IFRS 17 and revise some requirements to make the results easier to explain. IFRS 17 replaces an interim Standard – IFRS 4 Insurance Contracts – from annual reporting periods beginning on or after January 1, 2023.

(c) Lack of Exchangeability – Amendments to IAS 21

This amendment clarifies the inter-currency convertibility and non-convertibility, and how the exchange rate is determined when the currency lacks convertibility, and adds additional disclosure requirements in the event of currency non-convertibility. These amendments shall be applicable for fiscal years beginning after January 1, 2025 of the Republic of China

The above mentioned standards and interpretations issued by IASB have not yet endorsed by FSC at the date when the company's financial statements were authorized for issue, the local effective dates are to be determined by FSC. The Group assesses all standards and interpretations have no material impact on the Group.

4. <u>SUMMARY OF SIGNIFICANT ACC</u>OUNTING POLICIES

(1) Statement of compliance

The parent-company-only financial statements for the years ended December 31, 2023 and 2022 have been prepared in accordance with the Regulations Governing the Preparation of Financial Reports by Securities Issuers ("the Regulations").

(2) Basis of preparation

Notes to Parent-company-only Financial Statements - (Continued) (Amounts Expressed in Thousands of New Taiwan Dollars unless Otherwise Specified)

The Company prepared parent-company-only financial statements in accordance with Article 21 of the Regulations, which provided that the profit or loss and other comprehensive income for the period presented in the parent-company-only financial statements shall be the same as the profit or loss and other comprehensive income attributable to stockholders of the parent presented in the consolidated financial statements for the period, and the total equity presented in the parent-company-only financial statements shall be the same as the equity attributable to the parent company presented in the consolidated financial statements. Therefore, the Company accounted for its investments in subsidiaries using equity method and, accordingly, made necessary adjustments.

The parent-company-only financial statements have been prepared on a historical cost basis, except for financial instruments that have been measured at fair value. The parent-company-only financial statements are presented in thousands of New Taiwan Dollars ("NT\$") unless otherwise stated.

(3) Foreign currency transactions

The Company's parent-company-only financial statements are presented in New Taiwan Dollar.

Transactions in foreign currencies are initially recorded by the Company entities at their respective functional currency rates prevailing at the date of the transaction. At the reporting date, monetary items denominated in foreign currencies are retranslated at the prevailing functional currency closing rate of exchange; non-monetary items measured at fair value in a foreign currency are retranslated using the exchange rates at the date when the fair value is determined; and non-monetary items measured at historical cost in a foreign currency are translated using the exchange rates as at the dates of the initial transactions.

All exchange differences arising from the settlement or translation of monetary items are taken to profit or loss in the period in which they arise, except for the following:

- (a) Exchange differences arising from foreign currency borrowings for an acquisition of a qualifying asset to the extent that they are regarded as an adjustment to interest costs are included in the borrowing costs that are eligible for capitalization.
- (b) Foreign currency items within the scope of IFRS 9 Financial Instruments are accounted for based on the accounting policy for financial instruments.

Notes to Parent-company-only Financial Statements - (Continued) (Amounts Expressed in Thousands of New Taiwan Dollars unless Otherwise Specified)

(c) Exchange differences arising on a monetary item that forms part of a reporting entity's net investment in a foreign operation is recognized initially in other comprehensive income and reclassified from equity to profit or loss on disposal of the net investment.

When a gain or loss on a non-monetary item is recognized in other comprehensive income, any exchange component of that gain or loss is recognized in other comprehensive income. When a gain or loss on a non-monetary item is recognized in profit or loss, any exchange component of that gain or loss is recognized in profit or loss.

(4) Translation of financial statements in foreign currency

The assets and liabilities of foreign operations are translated into NT\$ at the closing rate of exchange prevailing at the reporting date and their income and expenses are translated at an average rate for the period. The exchange differences arising on the translation are recognized in other comprehensive income. On the disposal of a foreign operation, the cumulative amount of the exchange differences relating to that foreign operation, recognized in other comprehensive income and accumulated in the separate component of equity, is reclassified from equity to profit or loss when the gain or loss on disposal is recognized.

On the partial disposal of a subsidiary that includes a foreign operation that does not result in a loss of control, the proportionate share of the cumulative amount of the exchange differences recognized in other comprehensive income is re-attributed to the non-controlling interests in that foreign operation. In partial disposal of an associate or joint arrangement that includes a foreign operation that does not result in a loss of significant influence or joint control, only the proportionate share of the cumulative amount of the exchange differences recognized in other comprehensive income is reclassified to profit or loss.

Any goodwill and fair value adjustments to the carrying amounts of assets and liabilities arising on the acquisition of a foreign operation are treated as assets and liabilities of the foreign operation and expressed in its functional currency.

(5) Current and non-current distinction

An asset is classified as current when:

(a) The Company expects to realize the asset, or intends to sell or consume it, in its normal operating cycle.

Notes to Parent-company-only Financial Statements - (Continued) (Amounts Expressed in Thousands of New Taiwan Dollars unless Otherwise Specified)

- (b) The Company holds the asset primarily for the purpose of trading.
- (c) The Company expects to realize the asset within twelve months after the reporting period.
- (d) The asset is cash or cash equivalent, unless the asset is restricted from being exchanged or used to settle a liability for at least twelve months after the reporting period.

All other assets are classified as non-current.

A liability is classified as current when:

- (a) The Company expects to settle the liability in its normal operating cycle.
- (b) The Company holds the liability primarily for the purpose of trading.
- (c) The liability is due to be settled within twelve months after the reporting period.
- (d) The Company does not have an unconditional right to defer settlement of the liability for at least twelve months after the reporting period. Terms of a liability that could, at the option of the counterparty, result in its settlement by the issue of equity instruments do not affect its classification.

All other liabilities are classified as non-current.

(6) Cash and cash equivalents

Cash and cash equivalents comprise cash on hand, demand deposits and short-term, highly liquid time deposits (including ones that have maturity within 3 months) or investments that are readily convertible to known amounts of cash and which are subject to an insignificant risk of changes in value.

(7) Financial instruments

Financial assets and financial liabilities are recognized when the Company becomes a party to the contractual provisions of the instrument.

Financial assets and financial liabilities within the scope of IFRS 9 *Financial Instruments* are recognized initially at fair value plus or minus, in the case of investments not at fair value through profit or loss, directly attributable transaction costs.

(a) Financial instruments: Recognition and Measurement

The Company accounts for regular way purchases or sales of financial assets on the trade date.

Notes to Parent-company-only Financial Statements - (Continued) (Amounts Expressed in Thousands of New Taiwan Dollars unless Otherwise Specified)

The Company classified financial assets as subsequently measured at amortized cost, fair value through other comprehensive income or fair value through profit or loss considering both factors below:

A.the Company's business model for managing the financial assets and;

B.the contractual cash flow characteristics of the financial asset.

Financial assets measured at amortized cost

A financial asset is measured at amortized cost if both of the following conditions are met and presented as note receivables, trade receivables financial assets measured at amortized cost and other receivables, etc., on the balance sheet as at the reporting date:

- A. the financial asset is held within a business model whose objective is to hold financial assets in order to collect contractual cash flows and;
- B. the contractual terms of the financial asset give rise on specified dates to cash flows that are solely payments of principal and interest on the principal amount outstanding.

Such financial assets are subsequently measured at amortized cost (the amount at which the financial asset is measured at initial recognition minus the principal repayments, plus or minus the cumulative amortization using the effective interest method of any difference between the initial amount and the maturity amount and adjusted for any loss allowance) and is not part of a hedging relationship. A gain or loss is recognized in profit or loss when the financial asset is derecognized, through the amortization process or in order to recognize the impairment gains or losses.

Interest revenue is calculated by using the effective interest method. This is calculated by applying the effective interest rate to the gross carrying amount of a financial asset except for:

- A. Purchased or originated credit-impaired financial assets. For those financial assets, the Company applies the credit-adjusted effective interest rate to the amortized cost of the financial asset from initial recognition.
- B. Financial assets that are not purchased or originated credit-impaired financial assets but subsequently have become credit-impaired financial assets. For those financial assets, the Company applies the effective interest rate to the amortized cost of the financial asset in subsequent reporting periods.

Notes to Parent-company-only Financial Statements - (Continued) (Amounts Expressed in Thousands of New Taiwan Dollars unless Otherwise Specified)

Financial asset measured at fair value through other comprehensive income

A financial asset is measured at fair value through other comprehensive income if both of the following conditions are met:

- A. the financial asset is held within a business model whose objective is achieved by both collecting contractual cash flows and selling financial assets and;
- B. the contractual terms of the financial asset give rise on specified dates to cash flows that are solely payments of principal and interest on the principal amount outstanding.

Recognition of gain or loss on a financial asset measured at fair value through other comprehensive income are described below:

- A. A gain or loss on a financial asset measured at fair value through other comprehensive income recognized in other comprehensive income, except for impairment gains or losses and foreign exchange gains and losses, until the financial asset is derecognized or reclassified.
- B. When the financial asset is derecognized the cumulative gain or loss previously recognized in other comprehensive income is reclassified from equity to profit or loss as a reclassification adjustment.
- C. Interest revenue is calculated by using the effective interest method. This is calculated by applying the effective interest rate to the gross carrying amount of a financial asset except for:
 - i. Purchased or originated credit-impaired financial assets. For those financial assets, the Company applies the credit-adjusted effective interest rate to the amortized cost of the financial asset from initial recognition.
 - ii. Financial assets that are not purchased or originated credit-impaired financial assets but subsequently have become credit-impaired financial assets. For those financial assets, the Company applies the effective interest rate to the amortized cost of the financial asset in subsequent reporting periods.

Notes to Parent-company-only Financial Statements - (Continued)
(Amounts Expressed in Thousands of New Taiwan Dollars unless Otherwise Specified)

Besides, for certain equity investments within the scope of IFRS 9 that is neither held for trading nor contingent consideration recognized by an acquirer in a business combination to which IFRS 3 applies, the Company made an irrevocable election to present the changes of the fair value in other comprehensive income at initial recognition. Amounts presented in other comprehensive income shall not be subsequently transferred to profit or loss (when disposal of such equity instrument, its cumulated amount included in other components of equity is transferred directly to the retained earnings) and these investments should be presented as financial assets measured at fair value through other comprehensive income on the balance sheet. Dividends on such investment are recognized in profit or loss unless the dividends clearly represent a recovery of part of the cost of investment.

Financial asset measured at fair value through profit or loss

Financial assets were classified as measured at amortized cost or measured at fair value through other comprehensive income based on aforementioned criteria. All other financial assets were measured at fair value through profit or loss and presented on the balance sheet as financial assets measured at fair value through profit or loss.

Such financial assets are measured at fair value, the gains or losses resulting from remeasurement is recognized in profit or loss which includes any dividend or interest received on such financial assets.

(b) Impairment of financial assets

The Company is recognized a loss allowance for expected credit losses on debt instrument investments measured at fair value through other comprehensive income and financial asset measured at amortized cost. The loss allowance on debt instrument investments measured at fair value through other comprehensive income is recognized in other comprehensive income and not reduce the carrying amount in the statement of financial position.

The Company measures expected credit losses of a financial instrument in a way that reflects:

- A. an unbiased and probability-weighted amount that is determined by evaluating a range of possible outcomes;
- B. the time value of money; and
- C. the reasonable and supportable information that is available without undue cost or effort at the reporting date about past events, current conditions and forecasts of future economic conditions.

Notes to Parent-company-only Financial Statements - (Continued) (Amounts Expressed in Thousands of New Taiwan Dollars unless Otherwise Specified)

The loss allowance is measures as follows:

- A. At an amount equal to 12-month expected credit losses: the credit risk on a financial asset has not increased significantly since initial recognition or the financial asset is determined to have low credit risk at the reporting date. In addition, the Company measures the loss allowance at an amount equal to lifetime expected credit losses in the previous reporting period, but determines at the current reporting date that the credit risk on a financial asset has increased significantly since initial recognition is no longer met.
- B. At an amount equal to the lifetime expected credit losses: the credit risk on a financial asset has increased significantly since initial recognition or financial asset that is purchased or originated credit-impaired financial asset.
- C. For trade receivables or contract assets arising from transactions within the scope of IFRS 15, the Company measures the loss allowance at an amount equal to lifetime expected credit losses.
- D. For lease receivables arising from transactions within the scope of IFRS 16, the Company measures the loss allowance at an amount equal to lifetime expected credit losses.

At each reporting date, the Company needs to assess whether the credit risk on a financial asset has increased significantly since initial recognition by comparing the risk of a default occurring at the reporting date and the risk of default occurring at initial recognition. Please refer to Note 12 for further details on credit risk.

(c) Derecognition of financial assets

A financial asset is derecognized when:

- i. The rights to receive cash flows from the asset have expired.
- ii. The Company has transferred the asset and substantially all the risks and rewards of the asset have been transferred.
- iii. The Company has neither transferred nor retained substantially all the risks and rewards of the asset but has transferred control of the asset.

On derecognition of a financial asset in its entirety, the difference between the carrying amount and the consideration received or receivable including any cumulative gain or loss that had been recognized in other comprehensive income, is recognized in profit or loss.

Notes to Parent-company-only Financial Statements - (Continued)

(Amounts Expressed in Thousands of New Taiwan Dollars unless Otherwise Specified)

(d) Financial liabilities and equity

Classification between liabilities or equity

The Company classifies the instrument issued as a financial liability or an equity instrument in accordance with the substance of the contractual arrangement and the definitions of a financial liability and an equity instrument.

Equity instruments

An equity instrument is any contract that evidences a residual interest in the assets of an entity after deducting all its liabilities. The transaction costs of an equity transaction are accounted for as a deduction from equity (net of any related income tax benefit) to the extent they are incremental costs directly attributable to the equity transaction that otherwise would have been avoided.

Financial liabilities

Financial liabilities within the scope of IFRS 9 *Financial Instruments* are classified as financial liabilities at fair value through profit or loss or financial liabilities measured at amortized cost upon initial recognition.

Financial liabilities at fair value through profit or loss

Financial liabilities at fair value through profit or loss include financial liabilities held for trading and financial liabilities designated as at fair value through profit or loss. A financial liability is classified as held for trading if:

- i. it is acquired or incurred principally for the purpose of selling or repurchasing it in the near term;
- ii. on initial recognition it is part of a portfolio of identified financial instruments that are managed together and for which there is evidence of a recent actual pattern of short-term profit-taking; or
- iii. it is a derivative (except for a derivative that is a financial guarantee contract or a designated and effective hedging instrument).

Notes to Parent-company-only Financial Statements - (Continued) (Amounts Expressed in Thousands of New Taiwan Dollars unless Otherwise Specified)

If a contract contains one or more embedded derivatives, the entire hybrid (combined) contract may be designated as a financial liability at fair value through profit or loss; or a financial liability may be designated as at fair value through profit or loss when doing so results in more relevant information, because either:

- i. it eliminates or significantly reduces a measurement or recognition inconsistency; or
- ii. a Company of financial liabilities or financial assets and financial liabilities is managed and its performance is evaluated on a fair value basis, in accordance with a documented risk management or investment strategy, and information about the Company is provided internally on that basis to the key management personnel.

Gains or losses on the subsequent measurement of liabilities at fair value through profit or losses including interest paid are recognized in profit or loss.

Financial liabilities at amortized cost

Financial liabilities measured at amortized cost include interest bearing loans and borrowings that are subsequently measured using the effective interest rate method after initial recognition. Gains and losses are recognized in profit or loss when the liabilities are derecognized as well as through the effective interest rate method amortization process.

Amortized cost is calculated by taking into account any discount or premium on acquisition and fees or transaction costs.

Derecognition of financial liabilities

A financial liability is derecognized when the obligation under the liability is discharged or cancelled or expires.

When an existing financial liability is replaced by another from the same lender on substantially different terms, or the terms of an existing liability are substantially modified (whether or not attributable to the financial difficulty of the debtor), such an exchange or modification is treated as a derecognition of the original liability and the recognition of a new liability, and the difference in the respective carrying amounts and the consideration paid, including any non-cash assets transferred or liabilities assumed, is recognized in profit or loss.

LuxNet Corporation

Notes to Parent-company-only Financial Statements - (Continued) (Amounts Expressed in Thousands of New Taiwan Dollars unless Otherwise Specified)

(e) Offsetting of financial instruments

Financial assets and financial liabilities are offset and the net amount reported in the balance sheet if, and only if, there is a currently enforceable legal right to offset the recognized amounts and there is an intention to settle on a net basis or to realize the assets and settle the liabilities simultaneously.

(8) Fair value measurement

Fair value is the price that would be received to sell an asset or paid to transfer a liability in an orderly transaction between market participants at the measurement date. The fair value measurement is based on the presumption that the transaction to sell the asset or transfer the liability takes place either:

- (a) In the principal market for the asset or liability, or
- (b) In the absence of a principal market, in the most advantageous market for the asset or liability

The principal or the most advantageous market must be accessible to by the Company.

The fair value of an asset or a liability is measured using the assumptions that market participants would use when pricing the asset or liability, assuming that market participants in their economic best interest.

A fair value measurement of a non-financial asset takes into account a market participant's ability to generate economic benefits by using the asset in its highest and best use or by selling it to another market participant that would use the asset in its highest and best use.

The Company uses valuation techniques that are appropriate in the circumstances and for which sufficient data are available to measure fair value, maximizing the use of relevant observable inputs and minimizing the use of unobservable inputs.

(9) Inventories

Inventories are valued at lower of cost or net realizable value item by item.

Notes to Parent-company-only Financial Statements - (Continued) (Amounts Expressed in Thousands of New Taiwan Dollars unless Otherwise Specified)

Costs incurred in bringing each inventory to its present location and condition are accounted for as follows:

Raw materials – At actual purchase cost, using the weighted average method.

Finished goods and work in progress – Cost of direct materials and labor and a proportion of manufacturing overheads based on normal operating capacity but excluding borrowing costs.

Net realizable value is the estimated selling price in the ordinary course of business, less estimated costs of completion and the estimated costs necessary to make the sale.

Rendering of services is accounted in accordance with IFRS 15 but not within the scoping of inventories.

(10) Investments accounted for using the equity method

The Company accounted for its investments in subsidiaries using equity method and made necessary adjustments in accordance with Article 21 of the Regulations. Such adjustments were made after the Company considered the different accounting treatments to account for its investments in subsidiaries in the consolidated financial statements under IFRS 10 "Consolidated Financial Statements" and the different IFRSs adopted from different reporting entity's perspectives, and the Company recorded such adjustments by crediting or debiting to investments accounted for under the equity method, share of profit or loss of subsidiaries, associates and joint ventures and share of other comprehensive income of subsidiaries, associates and joint ventures.

The Company's investment in its associate is accounted for using the equity method other than those that meet the criteria to be classified as held for sale. An associate is an entity over which the Company has significant influence.

Under the equity method, the investment in the associate or investment in a joint venture is carried in the balance sheet at cost and adjusted thereafter for the post-acquisition change in the Company's share of net assets of the associate or joint venture. After the interest in the associate or joint venture is reduced to zero, additional losses are provided for, and a liability is recognized, only to the extent that the Company has incurred legal or constructive obligations or made payments on behalf of the associate or joint venture. Unrealized gains and losses resulting from transactions between the Company and the associate or joint venture are eliminated to the extent of the Company's related interest in the associate or joint venture.

Notes to Parent-company-only Financial Statements - (Continued) (Amounts Expressed in Thousands of New Taiwan Dollars unless Otherwise Specified)

When changes in the net assets of an associate or a joint venture occur and not those that are recognized in profit or loss or other comprehensive income and do not affects the Company's percentage of ownership interests in the associate or joint venture, the Company recognizes such changes in equity based on its percentage of ownership interests. The resulting capital surplus recognized will be reclassified to profit or loss at the time of disposing the associate or joint venture on a prorate basis.

When the associate or joint venture issues new stock, and the Company's interest in an associate or a joint venture is reduced or increased as the Company fails to acquire shares newly issued in the associate or joint venture proportionately to its original ownership interest, the increase or decrease in the interest in the associate or joint venture is recognized in Additional Paid in Capital and Investment accounted for using the equity method. When the interest in the associate or joint venture is reduced, the cumulative amounts previously recognized in other comprehensive income are reclassified to profit or loss or other appropriate items. The aforementioned capital surplus recognized is reclassified to profit or loss on a pro rata basis when the Company disposes the associate or joint venture.

The financial statements of the associate or joint venture are prepared for the same reporting period as the Company. Where necessary, adjustments are made to bring the accounting policies in line with those of the Company.

The Company determines at each reporting date whether there is any objective evidence that the investment in the associate or an investment in a joint venture is impaired in accordance with IAS 28 Investments in Associates and Joint Ventures. If this is the case the Company calculates the amount of impairment as the difference between the recoverable amount of the associate or joint venture and its carrying value and recognizes the amount in the 'share of profit or loss of an associate' in the statement of comprehensive income in accordance with IAS 36 Impairment of Assets. In determining the value in use of the investment, the Company estimates:

- A.Its share of the present value of the estimated future cash flows expected to be generated by the associate or joint venture, including the cash flows from the operations of the associate and the proceeds on the ultimate disposal of the investment; or
- B.The present value of the estimated future cash flows expected to arise from dividends to be received from the investment and from its ultimate disposal.

Notes to Parent-company-only Financial Statements - (Continued) (Amounts Expressed in Thousands of New Taiwan Dollars unless Otherwise Specified)

Because goodwill that forms part of the carrying amount of an investment in an associate or an investment in a joint venture is not separately recognized, it is not tested for impairment separately by applying the requirements for impairment testing goodwill in IAS 36 Impairment of Assets.

Upon loss of significant influence over the associate or joint venture, the Company measures and recognizes any retaining investment at its fair value. Any difference between the carrying amount of the associate or joint venture upon loss of significant influence and the fair value of the retaining investment and proceeds from disposal is recognized in profit or loss. Furthermore, if an investment in an associate becomes an investment in a joint venture or an investment in a joint venture becomes an investment in an associate, the entity continues to apply the equity method and does not remeasure the retained interest.

(11) Property, plant and equipment

Property, plant and equipment are stated at cost, net of accumulated depreciation and accumulated impairment losses, if any. Such cost includes the cost of dismantling and removing the item and restoring the site on which it is located and borrowing costs for construction in progress if the recognition criteria are met. Each part of an item of property, plant and equipment with a cost that is significant in relation to the total cost of the item is depreciated separately. When significant parts of property, plant and equipment are required to be replaced in intervals, the Company recognized such parts as individual assets with specific useful lives and depreciation, respectively. The carrying amount of those parts that are replaced is derecognized in accordance with the derecognition provisions of IAS 16 "Property, plant and equipment". When a major inspection is performed, its cost is recognized in the carrying amount of the plant and equipment as a replacement if the recognition criteria are satisfied. All other repair and maintenance costs are recognized in profit or loss as incurred.

Depreciation is calculated on a straight-line basis over the estimated economic lives of the following assets:

Buildings 3 to 50 years

Machinery and equipment 2 to 10 years

Office equipment 5 to 10 years

Other equipment 3 years

Notes to Parent-company-only Financial Statements - (Continued) (Amounts Expressed in Thousands of New Taiwan Dollars unless Otherwise Specified)

An item of property, plant and equipment or any significant part initially recognized is derecognized upon disposal or when no future economic benefits are expected from its use or disposal. Any gain or loss arising on derecognition of the asset is recognized in profit or loss.

The residual values, useful lives and methods of depreciation of property, plant and equipment are reviewed at each financial year end and adjusted prospectively, if appropriate.

(12) Leases

The Company assesses whether the contract is, or contains, a lease. A contract is, or contains, a lease if the contract conveys the right to control the use of an identified asset for a period of time in exchange for consideration. To assess whether a contract conveys the right to control the use of an identified asset for a period of time, the Company assesses whether, throughout the period of use, has both of the following:

- (a) the right to obtain substantially all of the economic benefits from use of the identified asset; and
- (b) the right to direct the use of the identified asset.

For a contract that is, or contains, a lease, the Company accounts for each lease component within the contract as a lease separately from non-lease components of the contract. For a contract that contains a lease component and one or more additional lease or non-lease components, the Company allocates the consideration in the contract to each lease component on the basis of the relative stand-alone price of the lease component and the aggregate stand-alone price of the non-lease components. The relative stand-alone price of lease and non-lease components shall be determined on the basis of the price the lessor, or a similar supplier, would charge the Company for that component, or a similar component, separately. If an observable stand-alone price is not readily available, the Company estimates the stand-alone price, maximising the use of observable information.

Company as a lessee

Except for leases that meet and elect short-term leases or leases of low-value assets, the Company recognizes right-of-use asset and lease liability for all leases which the Company is the lessee of those lease contracts.

Notes to Parent-company-only Financial Statements - (Continued) (Amounts Expressed in Thousands of New Taiwan Dollars unless Otherwise Specified)

At the commencement date, the Company measures the lease liability at the present value of the lease payments that are not paid at that date. The lease payments discount using the interest rate implicit in the lease, if that rate can be readily determined. If that rate cannot be readily determined, the Company uses it's incremental borrowing rate. At the commencement date, the lease payments included in the measurement of the lease liability comprise the following payments for the right to use the underlying asset during the lease term that are not paid at the commencement date:

- (a) fixed payments (including in-substance fixed payments), less any lease incentives receivable;
- (b) variable lease payments that depend on an index or a rate, initially measured using the index or rate as at the commencement date;
- (c) amounts expected to be payable by the lessee under residual value guarantees;
- (d) the exercise price of a purchase option if the Company is reasonably certain to exercise that option; and
- (e) payments of penalties for terminating the lease, if the lease term reflects the lessee exercising an option to terminate the lease.

After the commencement date, the Company measures the lease liability on an amortised cost basis, which is increasing the carrying amount to reflect interest on the lease liability by using an effective interest method; and reducing the carrying amount to reflect the lease payments made.

At the commencement date, the Company measures the right-of-use asset at cost. The cost of the right-of-use asset comprises:

- (a) the amount of the initial measurement of the lease liability;
- (b) any lease payments made at or before the commencement date, less any lease incentives received;
- (c) any initial direct costs incurred by the lessee; and
- (d) an estimate of costs to be incurred by the lessee in dismantling and removing the underlying asset, restoring the site on which it is located or restoring the underlying asset to the condition required by the terms and conditions of the lease.

For subsequent measurement of the right-of-use asset, the Company measures the right-of-use asset at cost less any accumulated depreciation and any accumulated impairment losses. That is, the Company measures the right-of-use applying a cost model.

Notes to Parent-company-only Financial Statements - (Continued) (Amounts Expressed in Thousands of New Taiwan Dollars unless Otherwise Specified)

If the lease transfers ownership of the underlying asset to the Company by the end of the lease term or if the cost of the right-of-use asset reflects that the Company will exercise a purchase option, the Company depreciates the right-of-use asset from the commencement date to the end of the useful life of the underlying asset. Otherwise, the Company depreciates the right-of-use asset from the commencement date to the earlier of the end of the useful life of the right-of-use asset or the end of the lease term.

The Company applies IAS 36 "Impairment of Assets" to determine whether the right-of-use asset is impaired and to account for any impairment loss identified.

Except for leases that meet and elect short-term leases or leases of low-value assets, the Company presents right-of-use assets and lease liabilities in the balance sheet and separately presents lease-related interest expense and depreciation charge in the statements' comprehensive income.

For short-term leases or leases of low-value assets, the Company elects to recognize the lease payments associated with those leases as an expense on either a straight-line basis over the lease term or another systematic basis.

(13) Intangible assets

Intangible assets acquired separately are measured on initial recognition at cost. The cost of intangible assets acquired in a business combination is its fair value as at the date of acquisition. Following initial recognition, intangible assets are carried at cost less any accumulated amortization and accumulated impairment losses, if any. Internally generated intangible assets, excluding capitalized development costs, are not capitalized and expenditure is reflected in profit or loss for the year in which the expenditure is incurred.

The useful lives of intangible assets are assessed as either finite or indefinite.

Intangible assets with finite lives are amortized over the useful economic life and assessed for impairment whenever there is an indication that the intangible asset may be impaired. The amortization period and the amortization method for an intangible asset with a finite useful life is reviewed at least at the end of each financial year. Changes in the expected useful life or the expected pattern of consumption of future economic benefits embodied in the asset is accounted for by changing the amortization period or method, as appropriate, and are treated as

Notes to Parent-company-only Financial Statements - (Continued) (Amounts Expressed in Thousands of New Taiwan Dollars unless Otherwise Specified)

changes in accounting estimates.

Intangible assets with indefinite useful lives are not amortized, but are tested for impairment annually, either individually or at the cash-generating unit level. The assessment of indefinite life is reviewed annually to determine whether the indefinite life continues to be supportable. If not, the change in useful life from indefinite to finite is made on a prospective basis.

Gains or losses arising from derecognition of an intangible asset are measured as the difference between the net disposal proceeds and the carrying amount of the asset and are recognized in profit or loss when the asset is derecognized.

A summary of the policies information applied to the Company's intangible assets is as follows:

Useful life 1 to 5 years

Amortization method used Amortized on a straight- line basis over the estimated useful life

Internally generated or acquired Acquired

(14) Impairment of non-financial assets

The Company assesses at the end of each reporting period whether there is any indication that an asset in the scope of IAS 36 *Impairment of Assets* may be impaired. If any such indication exists, or when annual impairment testing for an asset is required, the Company estimates the asset's recoverable amount. An asset's recoverable amount is the higher of an asset's or cash-generating unit's ("CGU") fair value less costs to sell and its value in use and is determined for an individual asset, unless the asset does not generate cash inflows that are largely independent of those from other assets or Companys of assets. Where the carrying amount of an asset or CGU exceeds its recoverable amount, the asset is considered impaired and is written down to its recoverable amount.

For assets excluding goodwill, an assessment is made at each reporting date as to whether there is any indication that previously recognized impairment losses may no longer exist or may have decreased. If such indication exists, the Company estimates the asset's or cash-generating unit's recoverable amount. A previously recognized impairment loss is reversed only if there has been an increase in the estimated service potential of an asset which in turn increases the recoverable amount. However, the reversal is limited so that the carrying amount of the asset does not exceed its recoverable amount, nor exceed the carrying amount that would have been determined, net of depreciation, had no impairment loss been recognized for the asset in prior

Notes to Parent-company-only Financial Statements - (Continued) (Amounts Expressed in Thousands of New Taiwan Dollars unless Otherwise Specified)

years.

A cash generating unit, or Companys of cash-generating units, to which goodwill has been allocated is tested for impairment annually at the same time, irrespective of whether there is any indication of impairment. If an impairment loss is to be recognized, it is first allocated to reduce the carrying amount of any goodwill allocated to the cash generating unit (company of units), then to the other assets of the unit (company of units) pro rata on the basis of the carrying amount of each asset in the unit (company of units). Impairment losses relating to goodwill cannot be reversed in future periods for any reason.

An impairment loss of continuing operations or a reversal of such impairment loss is recognized in profit or loss.

(15) Revenue recognition

The Company's revenue arising from contracts with customers are primarily related to sale of goods and rendering of services. The accounting policies are explained as follow:

Sale of goods

The Company mainly manufactures and sells of its products. Sales are recognized when control of the goods is transferred to the customer and the goods are delivered to the customers. The main product of the Company is active components for optical communication and modules and revenue is recognized based on the consideration stated in the contract. The remaining sales transactions are usually accompanied by volume discounts (based on the accumulated total sales amount for a specified period). Therefore, revenue from these sales is recognized based on the price specified in the contract, net of the estimated volume discounts. The Company estimates the discounts using the expected value method based on historical experiences. Revenue is only recognized to the extent that it is highly probable that a significant reversal in the amount of cumulative revenue recognized will not occur and when the uncertainty associated with the variable consideration is subsequently resolved. During the period specified in the contract, refund liability is recognized for the expected volume discounts.

Notes to Parent-company-only Financial Statements - (Continued) (Amounts Expressed in Thousands of New Taiwan Dollars unless Otherwise Specified)

The credit period of the Company's sale of goods is from 30 to 105 days. For most of the contracts, when the Company transfers the goods to customers and has a right to an amount of consideration that is unconditional, these contracts are recognized as account receivables. The Company usually collects the payments shortly after transfer of goods to customers; therefore, there is no significant financing component to the contract. For some of the contracts, the Company has transferred the goods to customers but does not has a right to an amount of consideration that is unconditional, these contacts should be presented as contract assets. Besides, in accordance with IFRS 9, the Company measures the loss allowance for a contract asset at an amount equal to the lifetime expected credit losses.

(16) Borrowing costs

Borrowing costs directly attributable to the acquisition, construction or production of an asset that necessarily takes a substantial period of time to get ready for its intended use or sale are capitalized as part of the cost of the respective assets. All other borrowing costs are expensed in the period they occur. Borrowing costs consist of interest and other costs that an entity incurs in connection with the borrowing of funds.

(17) Government grants

Government grants are recognized where there is reasonable assurance that the grant will be received and all attached conditions will be complied with. Where the grant relates to an asset, it is recognized as deferred income and released to income in equal amounts over the expected useful life of the related asset. When the grant relates to an expense item, it is recognized as income over the period necessary to match the grant on a systematic basis to the costs that it is intended to compensate.

Where the Company receives non-monetary grants, the asset and the grant are recorded gross at nominal amounts and released to the statement of comprehensive income over the expected useful life and pattern of consumption of the benefit of the underlying asset by equal annual installments. Where loans or similar assistance are provided by governments or related institutions with an interest rate below the current applicable market rate, the effect of this favorable interest is regarded as additional government grant.

Notes to Parent-company-only Financial Statements - (Continued)
(Amounts Expressed in Thousands of New Taiwan Dollars unless Otherwise Specified)

(18) Post-employment benefits

All regular employees of the Company are entitled to pension plans that are managed by an independently administered pension fund committee. Fund assets are deposited under the committee's name in the specific bank account and hence, not associated with the Company. Therefore, fund assets are not included in the Company's parent-company-only financial statements. Pension benefits for employees of the overseas subsidiaries and the branches are provided in accordance with the respective local regulations.

For the defined contribution plan, the Company will make a monthly contribution of no less than 6% of the monthly wages of the employees subject to the plan. The Company recognizes expenses for the defined contribution plan in the period in which the contribution becomes due. Overseas subsidiaries and branches make contribution to the plan based on the requirements of local regulations and the contribution is expensed as incurred.

Post-employment benefit plan that is classified as a defined benefit plan uses the Projected Unit Credit Method to measure its obligations and costs based on actuarial assumptions. Re-measurements, comprising of the effect of the actuarial gains and losses, the effect of the asset ceiling (excluding net interest) and the return on plan assets, excluding net interest, are recognized as other comprehensive income with a corresponding debit or credit to retained earnings in the period in which they occur. Past service costs are recognized in profit or loss on the earlier of:

- (a) the date of the plan amendment or curtailment, and
- (b) the date that the Company recognizes restructuring-related costs

Net interest is calculated by applying the discount rate to the net defined benefit liability or asset, both as determined at the start of the annual reporting period, taking account of any changes in the net defined benefit liability (asset) during the period as a result of contribution and benefit payment.

(19) Share-based payment transactions

The cost of equity-settled transactions between the Company and its subsidiaries is recognized

Notes to Parent-company-only Financial Statements - (Continued) (Amounts Expressed in Thousands of New Taiwan Dollars unless Otherwise Specified)

based on the fair value of the equity instruments granted. The fair value of the equity instruments is determined by using an appropriate pricing model.

The cost of equity-settled transactions is recognized, together with a corresponding increase in other capital reserves in equity, over the period in which the performance and/or service conditions are fulfilled. The cumulative expense recognized for equity-settled transactions at each reporting date until the vesting date reflects the extent to which the vesting period has expired and the Company's best estimate of the number of equity instruments that will ultimately vest. The income statement expense or credit for a period represents the movement in cumulative expense recognized as at the beginning and end of that period.

No expense is recognized for awards that do not ultimately vest, except for equity-settled transactions where vesting is conditional upon a market or non-vesting condition, which are treated as vesting irrespective of whether or not the market or non-vesting condition is satisfied, provided that all other performance and/or service conditions are satisfied.

Where the terms of an equity-settled transaction award are modified, the minimum expense recognized is the expense as if the terms had not been modified, if the original terms of the award are met. An additional expense is recognized for any modification that increases the total fair value of the share-based payment transaction, or is otherwise beneficial to the employee as measured at the date of modification.

Where an equity-settled award is cancelled, it is treated as if it vested on the date of cancellation, and any expense not yet recognized for the award is recognized immediately. This includes any award where non-vesting conditions within the control of either the entity or the employee are not met. However, if a new award is substituted for the cancelled award, and designated as a replacement award on the date that it is granted, the cancelled and new awards are treated as if they were a modification of the original award, as described in the previous paragraph.

The dilutive effect of outstanding options is reflected as additional share dilution in the computation of diluted earnings per share.

The cost of restricted stocks issued is recognized as salary expense based on the fair value of the equity instruments on the grant date, together with a corresponding increase in other capital reserves in equity, over the vesting period. The Company recognized unearned employee salary which is a transitional contra equity account; the balance in the account will be recognized as

LuxNet Corporation

Notes to Parent-company-only Financial Statements - (Continued)

(Amounts Expressed in Thousands of New Taiwan Dollars unless Otherwise Specified)

salary expense over the passage of vesting period.

(20) Income taxes

Income tax expense (benefit) is the aggregate amount included in the determination of profit or

loss for the period in respect of current tax and deferred tax.

Current income tax

Current income tax assets and liabilities for the current and prior periods are measured at the

amount expected to be recovered from or paid to the taxation authorities, using the tax rates and

tax laws that have been enacted or substantively enacted by the end of reporting period. Current

income tax relating to items recognized in other comprehensive income or directly in equity is

recognized in other comprehensive income or equity and not in profit or loss.

The income tax for undistributed earnings is recognized as income tax expense in the

subsequent year when the distribution proposal is approved by the Shareholders' meeting.

Deferred income tax

Deferred tax is provided on temporary differences at the reporting date between the tax bases of

assets and liabilities and their carrying amounts for financial reporting purposes.

Deferred tax liabilities are recognized for all taxable temporary differences, except:

i. Where the deferred tax liability arises from the initial recognition of goodwill or of an asset

or liability in a transaction that is not a business combination, affects neither the

accounting profit nor taxable profit or loss at the time of the transaction, and does not result

in equivalent taxable and deductible temporary differences at the time of the transaction.

ii. In respect of taxable temporary differences associated with investments in subsidiaries,

associates and interests in joint arrangements, where the timing of the reversal of the

temporary differences can be controlled and it is probable that the temporary differences

will not reverse in the foreseeable future

39

Notes to Parent-company-only Financial Statements - (Continued) (Amounts Expressed in Thousands of New Taiwan Dollars unless Otherwise Specified)

Deferred tax assets are recognized for all deductible temporary differences, carry forward of unused tax credits and unused tax losses, to the extent that it is probable that taxable profit will be available against which the deductible temporary differences, and the carry forward of unused tax credits and unused tax losses can be utilized, except:

- i. Where the deferred tax asset relating to the deductible temporary difference arises from the initial recognition of an asset or liability in a transaction that is not a business combination, affects neither the accounting profit nor taxable profit or loss at the time of the transaction, and does not result in equivalent taxable and deductible temporary differences at the time of the transaction.
- ii. In respect of deductible temporary differences associated with investments in subsidiaries, associates and interests in joint arrangements, deferred tax assets are recognized only to the extent that it is probable that the temporary differences will reverse in the foreseeable future and taxable profit will be available against which the temporary differences can be utilized

Deferred tax assets and liabilities are measured at the tax rates that are expected to apply in the year when the asset is realized or the liability is settled, based on tax rates and tax laws that have been enacted or substantively enacted at the reporting date. The measurement of deferred tax assets and deferred tax liabilities reflects the tax consequences that would follow from the manner in which the Group expects, at the end of the reporting period, to recover or settle the carrying amount of its assets and liabilities. Deferred tax relating to items recognized outside profit or loss is recognized outside profit or loss. Deferred tax items are recognized in correlation to the underlying transaction either in other comprehensive income or directly in equity. Deferred tax assets are reassessed at each reporting date and are recognized accordingly.

Deferred tax assets and liabilities are offset, if a legally enforceable right exists to set off current income tax assets against current income tax liabilities and the deferred taxes relate to the same taxable entity and the same taxation authority.

5. SIGNIFICANT ACCOUNTING JUDGMENTS, ESTIMATES AND ASSUMPTIONS

The preparation of the Company's parent-company-only financial statements requires management to make judgments, estimates and assumptions that affect the reported amounts of revenues, expenses, assets and liabilities, and the accompanying disclosures, and the disclosure of contingent

Notes to Parent-company-only Financial Statements - (Continued)
(Amounts Expressed in Thousands of New Taiwan Dollars unless Otherwise Specified)

liabilities. However, uncertainty about these assumptions and estimates could result in outcomes that require a material adjustment to the carrying amount of assets or liabilities affected in future periods. Estimates and assumptions

The key assumptions concerning the future and other key sources of estimation uncertainty at the reporting date that would have a significant risk for a material adjustment to the carrying amounts of assets and liabilities within the next fiscal year are discussed below.

A. Fair value of financial instruments

Where the fair values of financial assets and financial liabilities recorded in the balance sheet cannot be derived from active markets, they are determined using valuation techniques including income approach (for example, the discounted cash flows model) or the market approach. Changes in assumptions about these factors could affect the reported fair value of the financial instruments. Please refer to Note 12 for more details.

B. Accounts receivables - estimation of impairment loss

The Company estimates the impairment loss of accounts receivables at an amount equal to lifetime expected credit losses. The credit loss is the present value of the difference between the contractual cash flows that are due under the contract (carrying amount) and the cash flows that expects to receive (evaluate forward looking information). However, as the impact from the discounting of short-term receivables is not material, the credit loss is measured by the undiscounted cash flows. Where the actual future cash flows are lower than expected, a material impairment loss may arise. Please refer to Note 6(15) for more details.

C. Inventory

Estimates of net realizable value of inventories take into consideration that inventories may be damaged, become wholly or partially obsolete, or their selling prices have declined. The estimates are based on the most reliable evidence available at the time the estimates are made. Please refer to Note 6(3) for more details.

D. Pension benefits

The cost of post-employment benefit and the present value of the pension obligation under defined benefit pension plans are determined using actuarial valuations. An actuarial valuation

Notes to Parent-company-only Financial Statements - (Continued) (Amounts Expressed in Thousands of New Taiwan Dollars unless Otherwise Specified)

involves making various assumptions. These include the determination of the discount rate and changes of the future salary etc. Please refer to Note 6(11) for more details.

E. Property, Plant and Equipment Impairment Assessment

During the asset impairment assessment process, the Company must rely on subjective judgments, including identifying the recoverable amount of the cash generating unit and determining the recoverable amount of the cash generating unit based on asset usage model and industry characteristics. The estimated changes brought about may cause significant impairment or reversal of recognized impairment losses in the future. Please refer to Note 6(5) for more details.

F. Share-based payment transactions

The Company measures the cost of equity-settled transactions with employees by reference to the fair value of the equity instruments at the date at which they are granted. Estimating fair value for share-based payment transactions requires determining the most appropriate valuation model, which is dependent on the terms and conditions of the grant. This estimate also requires determining the most appropriate inputs to the valuation model including the expected life of the share option, volatility and dividend yield and making assumptions about them. The assumptions and models used for estimating fair value for share-based payment transactions are disclosed in Note 6.

G. Income tax

Uncertainties exist with respect to the interpretation of complex tax regulations and the amount and timing of future taxable income. Given the wide range of international business relationships and the long-term nature and complexity of existing contractual agreements, differences arising between the actual results and the assumptions made, or future changes to such assumptions, could necessitate future adjustments to tax income and expense already recorded. The Company establishes provisions, based on reasonable estimates, for possible consequences of audits by the tax authorities of the respective counties in which it operates. The amount of such provisions is based on various factors, such as experience of previous tax audits and differing interpretations of tax regulations by the taxable entity and the responsible tax authority. Such differences of interpretation may arise on a wide variety of issues depending on the conditions prevailing in the respective Company company's domicile.

Deferred tax assets are recognized for all carryforward of unused tax losses and unused tax

Notes to Parent-company-only Financial Statements - (Continued) (Amounts Expressed in Thousands of New Taiwan Dollars unless Otherwise Specified)

credits and deductible temporary differences to the extent that it is probable that taxable profit will be available or there are sufficient taxable temporary differences against which the unused tax losses, unused tax credits or deductible temporary differences can be utilized. The amount of deferred tax assets determined to be recognized is based upon the likely timing and the level of future taxable profits and taxable temporary differences together with future tax planning strategies.

6. CONTENTS OF SIGNIFICANT ACCOUNTS

(1) Cash and cash equivalents

	As of		
	Dec. 31, 2023 Dec. 31, 2		
Cash on hand	\$75	\$106	
Saving	605,011	331,590	
Time deposit	1,227,180	152,130	
Total	\$1,832,266	\$483,826	

(2) Accounts receivable

_	As of		
	Dec. 31, 2023	Dec. 31, 2022	
Accounts receivable arising from operating activities	\$347,904	\$301,827	
Less: loss allowance	(47,430)	(47,425)	
Total	\$300,474	\$254,402	

Accounts receivable are generally on $30 \sim 105$ days terms. The total carrying amount were NT\$ 347,904 thousand and NT\$301,827 thousand as of December 31, 2023 and 2022, respectively. Please refer to Note 6(15) for more details on loss allowance of accounts receivable for the years ended December 31, 2023 and 2022, respectively. Please refer to Note 12 for more details on credit risk.

Account receivables were not pledged.

.

Notes to Parent-company-only Financial Statements - (Continued) (Amounts Expressed in Thousands of New Taiwan Dollars unless Otherwise Specified)

(3) Inventories

A. Details of inventories:

	As of		
	Dec. 31, 2023 Dec. 31,		
Raw material	\$311,274	\$202,648	
Work in process	74,570	92,955	
Finished goods	174,103	171,421	
Total	\$559,947	\$467,024	

B. The cost of inventories recognized in expenses amount to NT\$2,382,737 thousand and NT\$ 921,760 thousand for the years ended December 31, 2023 and 2022, respectively.

The following loss (gains) were included in cost of sale:

For the year ended December 3		
2023	2022	
\$(52,831)	\$(85,246)	
113,186	117,046	
-	215	
(298)	(381)	
99,638	105,572	
\$159,695	\$137,206	
	2023 \$(52,831) 113,186 - (298) 99,638	

Group recognized gains on reversal of inventory market decline because some of the inventories previously provided with market loss or obsolescence were disposed for the years ended December 31, 2023 and 2022.

C. The inventories were not pledged.

Notes to Parent-company-only Financial Statements - (Continued) (Amounts Expressed in Thousands of New Taiwan Dollars unless Otherwise Specified)

(4) Investments accounted for under equity method

	As of				
	Dec. 3	31, 2023	Dec. 3	1, 2022	
		Percentage		Percentage	
	Carrying	of ownership	Carrying	of ownership	
Investee Companies	amount	(%)	amount	(%)	
Investments in subsidiaries:					
Toplight Corporation	\$131,836	100%	\$126,347	100%	

A.Investments in subsidiaries were present in the parent-company-only financial statements under the caption of investments accounted for under equity method or credit for investment accounted for the equity method. Valuation adjustment is made if deemed necessary.

B. The Company's investments accounted for under the equity method were not pledged.

(5) Property, plant and equipment

	As of		
	Dec. 31, 2022	Dec. 31, 2021	
Owner occupied property, plant and equipment	\$654,255	\$706,069	

A. Owner occupied property, plant and equipment

		Machinery		Equipment			
			and	Office	Other	awaiting	
	Land	Buildings	Equipment	Equipment	Equipment	inspection	Total
Cost:							
As of Jan. 1, 2023	\$247,696	\$362,779	\$1,352,551	\$5,239	\$548	\$3,378	\$1,972,191
Additions	-	-	180	-	-	48,773	48,953
Disposals	-	-	(11,060)	-	-	-	(11,060)

Notes to Parent-company-only Financial Statements - (Continued) (Amounts Expressed in Thousands of New Taiwan Dollars unless Otherwise Specified)

D 1 10 11			40.270			(40.270)	
Reclassification			48,270			(48,270)	
As of Dec. 31, 2023	\$247,696	\$362,779	\$1,389,941	\$5,239	\$548	\$3,881	\$2,010,084
As of Jan. 1, 2022	\$247,696	\$362,779	\$1,330,373	\$5,239	\$-	\$27,574	\$1,973,661
Additions	-	-	-	-	-	8,138	8,138
Disposals	-	-	(9,608)	-	-	-	(9,608)
Reclassification		_	31,786		548	(32,334)	
As of Dec. 31, 2022	\$247,696	\$362,779	1,352,551	\$5,239	\$548	\$3,378	\$1,972,191
•			= =====================================				
Depreciation and impa	airment:						
As of Jan. 1, 2023	\$-	\$122,313	\$1,138,646	\$5,127	\$36	\$-	\$1,266,122
Depreciation	-	8,196	85,049	112	183	-	93,540
Impairment losses	-	-	7,209	-	-	-	7,209
Disposal		_	(11,042)			-	(11,042)
As of Dec. 31, 2023	\$-	\$130,509	\$1,219,862	\$5,239	\$219	\$-	\$1,355,829
			-	 .	 .		
As of Jan. 1, 2022	\$-	\$110,810	\$1,033,759	\$4,507	\$-	\$-	\$1,149,076
Depreciation	-	11,503	96,209	620	36	_	108,368
Impairment losses	-	-	15,354	-	-	-	15,354
Disposal	-	-	(6,676)	-	-	-	(6,676)
As of Dec. 31, 2022	\$-	\$122,313	\$1,138,646	\$5,127	\$36	\$-	\$1,266,122
Net carrying amount:							
As of Dec. 31, 2023	\$247,696	\$232,270	\$170,079	\$ -	\$329	\$3,881	\$654,255
As of Dec. 31, 2022	\$247,696	\$240,466	\$213,905	\$112	\$512	\$3,378	\$706,069
· · · · · · · · · · · · · · · · · · ·		· · · · · · · · · · · · · · · · · · ·				· · · · · · · · · · · · · · · · · · ·	

- B. The Company recognized an impairment loss amounting to NT\$7,227 thousand and NT\$15,381 thousand on certain real estate to an extent of the recoverable value in 2023 and 2022, respectively. The impairment loss has been recorded in the other gains and losses. The recoverable amount is measured at the value in use at the cash generating unit level.
- C. For the years ended December 31, 2023 and 2022, the NT\$18 thousand and NT\$ 27 thousand gain on reversal of impairment loss represented the sold of certain property, plant and equipment in the Company. These have been recognized in the other gains and losses.
- D. Please refer to Note 8 for more details on property, plant and equipment under pledged.

Notes to Parent-company-only Financial Statements - (Continued) (Amounts Expressed in Thousands of New Taiwan Dollars unless Otherwise Specified)

(6) Intangible assets

Computer software
\$31,465
850
\$32,315
\$29,245
2,220
\$31,465
\$30,847
594
\$31,441
\$28,725
2,122
\$30,847
\$874
\$618

Amounts of amortization recognized for intangible assets are as follows:

	For the year ende	For the year ended December 31,		
	2023	2022		
Operating costs	\$38	\$-		
Sales and marketing expenses	6	-		

Notes to Parent-company-only Financial Statements - (Continued) (Amounts Expressed in Thousands of New Taiwan Dollars unless Otherwise Specified)

General and administrative expenses	45	53
Research and development expenses	505	2,069
Total	\$594	\$2,122

(7) Other non-current assets

	As	As of		
	Dec. 31, 2023	Dec. 31, 2022		
Other non-current assets-others	\$3,845	\$304		
Net defined benefit asset	2,385	2,186		
Total	\$6,230	\$2,490		

(8) Short-term borrowings

	As of		
	Dec. 31, 2023 Dec. 31, 20		
Unsecured bank loans	\$-	\$52,821	
Interest rate (%)	-	5.26%	

The Company's unused short-term lines of credits amount to NT\$1,127,250 thousand and NT\$904,604 thousand as of December 31, 2023and 2022, respectively.

(9)Long-term borrowings

A. Details of long-term borrowings were as follows:

		Interest	
Debtor	As of Dec. 31, 2022	Rate (%)	Maturity date and terms of repayment
CTBC Bank	\$220,000	1.97%	Period from August 12, 2022 to August 12,
			2024, the total amount of the loan is
			NT\$220,000 thousand, the principal is paid in
			due, and the interest is paid monthly.
Less: current portion			
Non-current portion	\$220,000		

Notes to Parent-company-only Financial Statements - (Continued) (Amounts Expressed in Thousands of New Taiwan Dollars unless Otherwise Specified)

B. Please refer to Note 8 for more details on assets pledged for long-term loans.

(10)Post-employment benefits

Defined contribution plan

The Company adopt a defined contribution plan in accordance with the Labor Pension Act of the R.O.C. Under the Labor Pension Act, the Company will make monthly contributions of no less than 6% of the employees' monthly wages to the employees' individual pension accounts. The Company have made monthly contributions of 6% of each individual employee's salaries or wages to employees' pension accounts.

Expenses under the defined contribution plan for the years ended December 31, 2023 and 2022 were NT\$11,686 thousand and NT\$11,270 thousand, respectively.

Defined benefits plan

The Company adopt a defined benefit plan in accordance with the Labor Standards Act of the R.O.C. The pension benefits are disbursed based on the units of service years and the average salaries in the last month of the service year. Two units per year are awarded for the first 15 years of services while one unit per year is awarded after the completion of the 15th year. The total units shall not exceed 45 units. Under the Labor Standards Act, the Company contribute an amount equivalent to 2% of the employees' total salaries and wages on a monthly basis to the pension fund deposited at the Bank of Taiwan in the name of the administered pension fund committee. Before the end of each year, the Company assess the balance in the designated labor pension fund. If the amount is inadequate to pay pensions calculated for workers retiring in the same year, the Company will make up the difference in one appropriation before the end of March the following year.

The Ministry of Labor is in charge of establishing and implementing the fund utilization plan in accordance with the Regulations for Revenues, Expenditures, Safeguard and Utilization of the Labor Retirement Fund. The pension fund is invested in-house or under mandation, based on a passive-aggressive investment strategy for long-term profitability. The Ministry of Labor establishes checks and risk management mechanism based on the assessment of risk factors including market risk, credit risk and liquidity risk, in order to maintain adequate manager

Notes to Parent-company-only Financial Statements - (Continued) (Amounts Expressed in Thousands of New Taiwan Dollars unless Otherwise Specified)

flexibility to achieve targeted return without over-exposure of risk. With regard to utilization of the pension fund, the minimum earnings in the annual distributions on the final financial statement shall not be less than the earnings attainable from the amounts accrued from two-year time deposits with the interest rates offered by local banks. Treasury Funds can be used to cover the deficits after the approval of the competent authority. As the Company does not participate in the operation and management of the pension fund, no disclosure on the fair value of the plan assets categorized in different classes could be made in accordance with paragraph 142 of IAS 19. The Company expects to contribute NT\$30 thousand to its defined benefit plan during the 12 months beginning after December 31, 2023.

As of December 31, 2023 and 2022, the maturities of the Company defined benefit plan were expected in 2037 and 2039, respectively.

Pension costs recognized in profit or loss for the years ended December 31, 2023 and 2022:

	For the year ended December 31,		
	2023 2022		
Net interest of defined benefit liability (asset)	\$(988)	\$(10)	

Changes in the defined benefit obligation and fair value of plan assets are as follows:

	As of		
	Dec.31, 2023	Dec.31, 2022	Jan.1, 2022
Defined benefit obligation	\$2,423	\$2,406	\$3,029
Plan assets at fair value	(4,808)	(4,592)	(4,154)
Subtotal	(2,385)	(2,186)	(1,125)
Net defined benefit expected to contribute during the	-	-	-
12 months			
Other non-current liabilities – net defined benefit	\$(2,385)	\$(2,186)	\$(1,125)
1' 1 '1' (-	

liability (asset) on the consolidated balance sheets

Reconciliation of liability (asset) of the defined benefit plan is as follows:

	Present value		Net defined
	of defined		benefit
	benefit	Fair value of	liability
	obligation	plan assets	(asset)
As of Jan. 1, 2022	3,029	(4,154)	(1,125)

50

Notes to Parent-company-only Financial Statements - (Continued)
(Amounts Expressed in Thousands of New Taiwan Dollars unless Otherwise Specified)

	Present value of defined benefit	Fair value of	Net defined benefit liability
	obligation	plan assets	(asset)
Current period service costs			-
Net interest expense (revenue)	27	(37)	(10)
Past service cost, gains and losses arising from	-	-	-
settlements			
Subtotal	27	(37)	(10)
Remeasurements of the net defined benefit liability			
(asset):			
Actuarial gains and losses arising from changes	-	-	-
in demographic assumptions			
Actuarial gains and losses arising from changes			
in financial assumptions	(152)	-	(152)
Experience adjustments	(498)	(306)	(804)
Re-measurement on defined benefit assets	-	-	-
Subtotal	(650)	(306)	(956)
Payments from the plan	-		-
Contributions by employer	-	(95)	(95)
As of Dec. 31, 2022	\$2,406	\$(4,592)	\$(2,186)
Current period service costs	50	-	50
Net interest expense (revenue)	34	(1,072)	(1,038)
Past service cost, gains and losses arising from	-	-	-
settlements			
Subtotal	84	(1,072)	(988)
Remeasurements of the net defined benefit liability			
(asset):			
Actuarial gains and losses arising from changes	-	-	-
in demographic assumptions			
Actuarial gains and losses arising from changes	31	-	31
in financial assumptions			
Experience adjustments	(98)	995	897
Re-measurement on defined benefit assets			
Subtotal	(67)	995	928
Payments from the plan	-		-

Notes to Parent-company-only Financial Statements - (Continued) (Amounts Expressed in Thousands of New Taiwan Dollars unless Otherwise Specified)

	Present value		Net defined
	of defined		benefit
	benefit	Fair value of	liability
	obligation	plan assets	(asset)
Contributions by employer		(139)	(139)
As of Dec. 31, 2023	\$2,423	\$(4,808)	\$(2,385)

The following significant actuarial assumptions are used to determine the present value of the defined benefit obligation:

	As	As of		
	Dec.31, 2023	Dec.31, 2022		
Discount rate	1.30%	1.40%		
Expected rate of salary increases	2.00%	2.00%		

A sensitivity analysis for significant assumption as shown below:

	Effect on the defined benefit obligation				
	2023		2023 2022		22
	Increase	Decrease	Increase	Decrease	
	defined benefit	defined benefit	defined benefit	defined benefit	
	obligation	obligation	obligation	obligation	
Discount rate increase by 0.25%	\$-	\$(76)	\$-	\$(77)	
Discount rate decrease by 0.25%	81	-	80	-	
Future salary increase by 0.25%	78	-	78	-	
Future salary decrease by 0.25%	-	(74)	-	(75)	

The sensitivity analyses above are based on a change in a significant assumption (for example: change in discount rate or future salary), keeping all other assumptions constant. The sensitivity analyses may not be representative of an actual change in the defined benefit obligation as it is unlikely that changes in assumptions would occur in isolation of one another.

There was no change in the methods and assumptions used in preparing the sensitivity analyses compared to the previous period.

Notes to Parent-company-only Financial Statements - (Continued) (Amounts Expressed in Thousands of New Taiwan Dollars unless Otherwise Specified)

(11)Other payables

	A	As of	
	Dec. 31, 2023	Dec. 31, 2022	
Accrued expense	\$110,847	\$71,432	
Accrued interest	-	385	
Payables on equipment	1,048	2,954	
Total	\$111,895	\$74,771	

(12)Equity

Retained earnings and dividend policies

A. Common stock

The Company's authorized capital were NT\$2,000,000 thousand as of December 31, 2023 and 2022. The Company's paid-in capital were NT\$1,408,398 thousand and NT\$1,323,578 thousand, respectively, each share at par value of NT\$10, divided into 140,840 thousand shares and 132,358 thousand shares, respectively. Each share represents a voting right and a right to receive dividends.

On March 17, 2022, the board of directors resolved to cancel restricted stocks, and the amount of the capital reduction is NT\$580 thousand. The measurement date was on March 21, 2022.

On May 4, 2022, the board of directors resolved to cancel restricted stocks, and the amount of the capital reduction is NT\$757 thousand. The measurement date was on May 9, 2022.

On August 4, 2022, the board of directors resolved to cancel restricted stocks, and the amount of the capital reduction is NT\$200 thousand. The measurement date was on August 8, 2022.

On March 16, 2023, the board of directors resolved to cancel restricted stocks, and the amount of the capital reduction is NT\$180 thousand. The measurement date was on March 20, 2023.

On August 3, 2023, the board of directors resolved a cash capital increase by issuing 8,500 thousand shares, at an issuance price of \$139 per share, with the base date set on Dec. 18,

Notes to Parent-company-only Financial Statements - (Continued) (Amounts Expressed in Thousands of New Taiwan Dollars unless Otherwise Specified)

2023, and FSC(with Ruling No.1120358757) on September 28, 2023.

B.Capital surplus

		as of
	Dec. 31, 2023	Dec. 31, 2022
Additional paid-in capital	\$1,095,017	\$-
Restricted stocks for employees	3,650	3,909
Overdue unclaimed cash dividend listed as	481	237
capital surplus		
Total	\$1,099,148	\$4,146

According to the Taiwan Company Act, the capital surplus shall not be used except for making good the deficit of the company. When a company incurs no loss, it may distribute the capital surplus related to the income derived from the issuance of new shares at a premium or income from endowments received by the company up to a certain percentage of paid-in capital. The said capital surplus could be distributed in cash to its shareholders in proportion to the number of shares being held by each of them.

On June 17, 2022, the Company's shareholders' meetings resolved to offset the accumulated losses by the capital reserve of NT\$122,879 thousand.

A. Retained earnings and dividend policies

(a) Earning distribution

In accordance with the provisions of the Articles of Association of the Company as amended by the resolution of the shareholders' meeting on June 20, 2023, the Company's Articles of Incorporation, current year's earnings, if any, shall be distributed in the following order:

- a. Payment of all taxes and dues;
- b. Offset prior years' operation losses;
- c. Set aside 10% of the remaining amount as legal reserve;
- d. Set aside or reverse special reserve in accordance with law and regulations; and
- e. The distribution of the remaining portion, if any, When dividends and dividends are

Notes to Parent-company-only Financial Statements - (Continued) (Amounts Expressed in Thousands of New Taiwan Dollars unless Otherwise Specified)

distributed in whole or in part, by way of issuing new shares, they shall be distributed by resolution of the shareholders' meeting; Authorize the Board of Directors to attend the resolution of more than two-thirds of the Directors and a majority of the Directors in the event of cash distribution, and report to the shareholders' meeting; To distribute all or part of the statutory surplus reserve and capital reserve, authorize the board of directors to present at least two-thirds of the directors and the resolution of a majority of the directors present at the resolution of the directors to release cash and report to the shareholders' meeting.

(b) Dividend policies

The Company will take into account the future capital needs and long-term financial planning, and the surplus distribution will be appropriately paid by means of stock dividends or cash dividends, of which the total cash dividends shall not be less than 10% of the total dividends paid to shareholders in the current year.

(c) Legal reserve

According to the Company Act, legal reserve shall be set aside until such amount equal total authorized capital. Legal reserve can be used to offset deficits. If the Company does not incur any loss, the portion of legal reserve exceeding 25% of the paid-in capital may be distributed to shareholders by issuing new shares or by cash in proportion to the number of shares held by each shareholder.

(d)Special reserve

The FSC issued Order No. Financial-Supervisory-Securities-Corporate-1090150022 on March 31, 2021, which sets out the following provisions for compliance:

On a public company's first-time adoption of the IFRS, for any unrealized revaluation gains and cumulative translation adjustments (gains) recorded to shareholders' equity that the company elects to transfer to retained earnings by application of the exemption under IFRS 1, the company shall set aside special reserve. For any subsequent use, disposal or reclassification of related assets, the Company can reverse the special reserve by proportion and transfer to retained earnings.

The Company did not incur any special reserve upon the first-time adoption of T-IFRS.

Notes to Parent-company-only Financial Statements - (Continued) (Amounts Expressed in Thousands of New Taiwan Dollars unless Otherwise Specified)

(e)
Details of the 2023 and 2022 earnings distribution and dividends per share as approved and resolved by the board of directors' meeting and shareholders' meeting on March 8, 2024 and June 20, 2023, respectively, are as follows:

	Appropriation Appropriation		Dividend per	Dividend per
	of earnings	of earnings	share (in NT\$)	share (in NT\$)
	2023	2022	2023	2022
Legal reserve	\$44,146	\$10,943		
Special reserve	(5,489)	20,087		
Common stock – cash	201,401	7,849	1.4300	0.0593
dividend				
Total	\$240,058	\$38,879		

Information relevant to earnings distribution approved by shareholders' meeting can be obtained from the "Market Observation Post System" on the website of the TWSE.

Please refer to Note 6(16) for details on employees' compensation and remuneration to directors and supervisors.

(13)Share-based payment plans

A. Restricted stocks plan for employees

On June 14, 2019, the shareholders' meetings resolved to issue of 3,000 thousand shares of restricted stocks for employees. The grantee is limited to employees who meet certain conditions. The restricted stocks have been approved by the Securities and Futures Bureau. On May 5, 2020, and August 1, 2019, the board of directors resolved to issue 354 thousand shares and 2,646 thousand shares, respectively.

The relevant details of the aforementioned share-based payment plan are as follows:

			Total number of	Strike	Fair value of
		Vesting	share options	price	share options
Type of agreement	Date of grant	period	granted	(NT\$)	(NT\$)

Notes to Parent-company-only Financial Statements - (Continued) (Amounts Expressed in Thousands of New Taiwan Dollars unless Otherwise Specified)

			(in thousand shares)		
Restricted stocks	May 26, 2020	1 to 3 years	354	\$-	\$24.40
for employees		of service			
Restricted stocks	August 2, 2019	1 to 3 years	2,646	\$-	\$20.15
for employees		of service			

The vesting conditions of the aforementioned share-based payment plan are as below:

Vesting conditions	Proportion of vested shares		
Within 1 year starting the granted date	1/3 of allotted shares		
Within 2 years starting the granted date	1/3 of allotted shares		
Within 3 years starting the granted date	1/3 of allotted shares		

Restriction on employee's right after granted but before vested:

- (a) The granted employee commit to the custodian institution, and shall not sell, pledge, transfer, donate, or dispose in any other ways, the right of restricted shares before achieving the vesting conditions.
- (b)After new shares of restricted shares are issued, the granted employee should immediately commit to the custodian institution, and not to ask the trustee to return the restricted shares in any other reasons or ways before achieving the vesting conditions.
- (c)The restricted shares for employees can participate in receiving dividends during the vesting period.
- (d)The right to vote and elect in a shareholders' meeting shall be executed by custodian institution in accordance with related regulations.

If an employee voluntarily resigns, retires or was severed, the vested conditions of restricted shares were not meet, the Company will purchase and write off all shares of an employee who fails to comply with the vesting conditions at the lower of issuance price or TPEx closing price, and the dividend distributed should be returned to the Company also.

The following table contains further details on the aforementioned share-based payment plan:

For the year ended December 31,

Notes to Parent-company-only Financial Statements - (Continued) (Amounts Expressed in Thousands of New Taiwan Dollars unless Otherwise Specified)

	2023	2022
	Number of share	Number of share
	options outstanding	options outstanding
	(in thousand shares)	(in thousand shares)
Outstanding at beginning of period	21	502
Vested	(3)	(341)
Expired	(18)	(140)
Outstanding at end of period	-	21

B. Employees Share-based Payment Plan

On August 3, 2023, the Company issued new shares through the resolution of the Board of Directors to increase capital in cash, and retained part of them as employees to subscribe.

(1) The above information on the cash capital increase employee stock option plan is summarized below

	For the year ended December 31,2023			
		Weighted average		
	Unit	strike price (dollars/		
	(in thousand shares)	shares)		
Outstanding at beginning of period	-	\$-		
Issued	850	-		
Exercised	(803)	139		
Expired	(47)	-		
Outstanding at end of period				
The issue gives it a fair value for the options	\$1.73			
(dollars/ shares)				

(2) The Cash capital increase reserved for employee in 2023 is measured using the Black-Scholes optionpricing model. Relevant information is as follows:

	2023.10.02
Market price of grant	\$138
(dollars/ shares)	
Vested Price(dollars/ shares)	\$139
Expected price volatility rate	72.47%
Expected life	0.003 year

Notes to Parent-company-only Financial Statements - (Continued) (Amounts Expressed in Thousands of New Taiwan Dollars unless Otherwise Specified)

Risk-free interest rate

0.8550%

The expected volatility is annualized based on the standard deviation of the Company's trading day return in the previous year.

C. The expense recognized for employee services received for the years ended December 31 2023 and 2022, is shown in the following table:

	For the year ended December 31,		
	2023 202		
Total expense arising from equity-settled			
share-based payment transactions	\$1,078	\$(711)	

D. Modification or cancellation of the share-base payment plan for employees

No modification or cancellation of the share-base payment plan has occurred during the years ended December 31, 2023 and 2022.

(14)Operating revenue

	For the year ended December 31,		
	2023 2022		
Revenue from customer contracts			
Sales of goods	\$2,956,487	\$1,318,546	

A. Disaggregation of revenue

	Single Department		
	For the year ended December 31,		
	2023 2022		
a. Primary geographical markets			
Taiwan	\$139,243	\$107,154	
China	110,459	234,535	
North America	2,681,905	948,901	
Other	24,880	27,956	
Total	\$2,956,487	\$1,318,546	

Notes to Parent-company-only Financial Statements - (Continued) (Amounts Expressed in Thousands of New Taiwan Dollars unless Otherwise Specified)

_	Single Department		
_	For the year ended December 31,		
	2023	2022	
b. Major product			
Active components for optical			
communication and modules	\$2,734,665	\$1,124,429	
Chips	135,536	123,298	
Other	86,286	70,819	
Total	\$2,956,487	\$1,318,546	
The timing for revenue recognition:			
At a point in time	\$2,956,487	\$1,318,546	

B. Contract balances

Contract liabilities – current

	As of			
	Dec. 31, 2023	Dec. 31, 2022	Jan. 1, 2022	
Sales of goods	\$6,255	\$2,874	\$6,574	

For the year ended December 31, 2023, contract liabilities increased because part of the consideration was received from customers and the underlying obligations/services should be provided afterwards.

For the year ended December 31, 2022, contract liabilities decreased because certain performance obligations embedded in the beginning contract liabilities were fulfilled and recognized as revenues.

C. Transaction price allocated to unsatisfied performance obligations

As of December 31, 2023 and 2022, there were no information of unsatisfied performance obligations provided in the consolidated financial statements because the durations of the

Notes to Parent-company-only Financial Statements - (Continued) (Amounts Expressed in Thousands of New Taiwan Dollars unless Otherwise Specified)

Group's revenue contracts were all less than one year.

D. Assets recognized from costs to fulfill a contract

None.

(15)Expected credit losses

	For the year ended December 31,		
	2023 2022		
Operating expenses – Expected credit losses (gains)			
Accounts receivables	\$5	\$(4,680)	

Please refer to Note 12 for more details on credit risk.

The company measures the loss allowance of its accounts receivables (including note receivables and accounts receivables) at an amount equal to lifetime expected credit losses. The assessment of the company's loss allowance as of December 31, 2023 and 2022, respectively, are as follow:

A. The company considers the grouping of accounts receivables by counterparties' credit rating, by geographical region and by industry sector and its loss allowance is measured by using a provision matrix, details are as follow:

As of December 31, 2023

		Overdue			
				More than	
	Not yet due	1-120 days	121-365 days	365 days	Total
Gross carrying amount	\$299,650	\$854	\$-	\$47,400	\$347,904
Loss ratio	0.01~3%	$0.01 \sim 3\%$	30%	100%	
Lifetime expected credit losses	(30)	_		(47,400)	(47,430)
Carrying amount of accounts receivables	\$299,620	\$854	\$-	\$-	\$300,474

As of December 31, 2022

Notes to Parent-company-only Financial Statements - (Continued) (Amounts Expressed in Thousands of New Taiwan Dollars unless Otherwise Specified)

	Overdue				
				More than	
	Not yet due	1-120 days	121-365 days	365 days	Total
Gross carrying amount	\$244,809	\$9,619	\$-	\$47,399	\$301,827
Loss ratio	0.01~3%	0.01~3%	30%	100%	
Lifetime expected credit losses	(25)	(1)		(47,399)	(47,425)
Carrying amount of accounts receivables	\$244,784	\$9,618	\$-	\$-	\$254,402

B. The movement in the provision for impairment of note receivables, accounts receivables and other receivables during the years ended December 31, 2023 and 2022 respectively, is as follows:

	Note receivables	Accounts receivables	Other receivables
As of Jan. 1, 2023	\$-	\$47,425	\$3,003
Addition (reversal) to the current period		5	
As of Dec. 31, 2023	\$ -	\$47,430	\$3,003
As of Jan. 1, 2022	\$-	\$52,105	\$3,662
Addition (reversal) to the current period		(4,680)	(659)
As of Dec. 31, 2022	\$ -	\$47,425	\$3,003

(16)Summary statement of employee benefits, depreciation and amortization by function during the years ended December 31, 2023 and 2022, is as follows:

r i	For the year ended December 31,						
Function		2023			2022		
Nature	Operating	Operating	Total	Operating	Operating	Total	
Tittalo	costs	expenses	Total	costs	expenses		
Employee benefit							
Salaries & wages	\$195,904	\$58,975	\$254,879	\$173,816	\$60,002	\$233,818	
Labor and health insurance	21,712	4,774	26,486	18,003	5,121	23,124	
Pension	9,107	1,591	10,698	8,431	2,829	11,260	
Directors' remuneration	-	15,321	15,321	-	6,278	6,278	
Other employee benefit	10,575	4,849	15,424	9,040	2,774	11,814	

Notes to Parent-company-only Financial Statements - (Continued) (Amounts Expressed in Thousands of New Taiwan Dollars unless Otherwise Specified)

expense						
Depreciation	82,426	11,114	93,540	93,944	14,424	108,368
Amortization	1,320	594	1,914	627	2,180	2,807

- (1) The headcounts of the Company amounted to 431 and 380, respectively, as of December 31, 2023 and 2022. Among the Company's directors, there were 8 and 9 who were not the employees, respectively.
- (2) Companies who have been listed on Taiwan Stock Exchange or Taiwan Over The Counter Securities Exchange should disclose the following information:
 - 1. Average employee benefits of 2023 and 2022 are NT\$755 thousand and NT\$723 thousand, respectively.
 - 2. Average salaries of 2023 and 2022 are NT\$630 thousand and NT\$595 thousand, respectively.
 - 3. Change in average salaries are (4.29)%.
 - 4. The salary and remuneration policy of the Company:
 - (a) According to Articles 18 the Company's Articles of Incorporation, Directors of the Company are entitled to receive travel allowances, salaries and other regular remunerations no matter whether the Company has profit or loss. The board of directors is authorized to determine the amount based on the level of the director's participation in business operation and the value of the director's contribution after taking into account the remuneration levels in domestic and foreign industries. Salaries and remunerations received by independent directors are determined in the regulations for management of directors' remuneration and remuneration levels in the industry are reviewed by the remuneration committee periodically.(b) Remunerations to managers are reviewed by the remuneration committee and then resolved by the board of directors based on the duties, contribution and performance of each manager and taking the future risks of the Company into account. (c) An employee's salary includes a fixed salary and changeable rewards. The fixed salary is the base salary of the employee while the changeable rewards depend on business operation and profitability of the Company.

According to the Company's Articles of Incorporation, between 5% to 15% of profit of the current year is distributable as employees' compensation and no more than 5% of profit of the current year is distributable as remuneration to directors. However, the Company's accumulated losses shall have been covered. The Company may, by a resolution adopted by a majority vote at a meeting of Board of Directors attended by two-thirds of the total number of directors, have the profit distributable as employees' compensation in the form of shares or in cash; and in addition,

Notes to Parent-company-only Financial Statements - (Continued) (Amounts Expressed in Thousands of New Taiwan Dollars unless Otherwise Specified)

a report of such distribution is submitted to the shareholders' meeting. The pervading target given of shares or in cash includes the employees of the Company's subsidiaries or affiliated companies under certain requirements. Information on the Board of Directors' resolution regarding the employees' compensation and remuneration to directors can be obtained from the "Market Observation Post System" on the website of the TWSE.

Based on profit of the year ended December 31, 2023, the Company estimated the amounts of the employees' compensation and remuneration to directors to be NT\$23,784 thousand and NT\$9,514 thousand, respectively, which were recognized as payroll expenses. The Company recognized the amounts of the employees' compensation and remuneration to directors to be NT\$23,784 thousand and NT\$9,514 thousand for the year ended December 31, 2023.

A resolution was approved in a meeting of the Board of Directors held on March 8, 2024 to distribute NT\$23,784 thousand and NT\$9,514 thousand in cash as employees' compensation and remuneration to directors, respectively. There were no differences between the aforementioned approved amounts and the amounts charged against earnings in 2023.

Based on profit of the year ended December 31, 2022, the Company estimated the amounts of the employees' compensation and remuneration to directors to be NT\$5,832 thousand and NT\$2,333 thousand, respectively, which were recognized as payroll expenses. The Company recognized the amounts of the employees' compensation and remuneration to directors to be NT\$5,832 thousand and NT\$2,333 thousand for the year ended December 31, 2022.

A resolution was approved in a meeting of the Board of Directors held on March 16, 2023 to distribute NT\$5,832 thousand and NT\$2,333 thousand in cash as employees' compensation and remuneration to directors, respectively. There were no differences between the aforementioned approved amounts and the amounts charged against earnings in 2022.

(17)Non-operating incomes and expenses

A. Interest incomes

	For the year end	For the year ended December 31,		
	2023	2022		
Interest income				
Financial assets measured at	\$8,645	\$3,147		
amortized cost				

Notes to Parent-company-only Financial Statements - (Continued) (Amounts Expressed in Thousands of New Taiwan Dollars unless Otherwise Specified)

B. Other incomes

	For the year ended December 31,		
	2023	2022	
Government grants income	\$15	\$10	
Other income – others	593	4,183	
Total	\$608	\$4,193	

C. Other gains and losses

<u>-</u>	For the year ended December 31		
_	2023	2022	
Gain (Loss) on disposal of property,	\$182	\$159	
plant and equipment			
Loss on deposit of prepayments for	(7,227)	(15,381)	
equipment			
Impairment loss on property, plant and	18	27	
equipment			
Reversal of impairment loss on property	1,863	12,179	
plant and equipment			
Foreign exchange gain (loss), net	-	(611)	
Others expenses – others	\$(5,164)	\$(3,627)	
Total	\$182	\$159	

D. Finance costs

	For the year ended December 31,		
	2023	2022	
Interest on bank loans	\$4,671	\$7,086	

(18)Components of other comprehensive income

For the year ended December 31, 2023

Arising	Reclassification	Subtotal	Income tax	Other

Notes to Parent-company-only Financial Statements - (Continued) (Amounts Expressed in Thousands of New Taiwan Dollars unless Otherwise Specified)

	during the period	during the period		benefit (expense)	comprehensive income, net of tax
Items that not be reclassified subsequently to profit or loss:					
Remeasurements of defined	Φ(000)	Ф	Φ(020)	Φ	Φ(02 0)
benefit plans	\$(928)	\$-	\$(928)	\$-	\$(928)
Share of other comprehensive income (loss) of subsidiaries, associates and joint ventures accounted for under the equity method	5,489	-	5,489	-	5,489
Total of other comprehensive	\$4,561	\$-	\$4,561	\$-	\$4,561
income			-		

For the year ended December 31, 2022

	Arising during the period	Reclassification during the period	Subtotal	Income tax benefit (expense)	Other comprehensive income, net of tax
Items that not be reclassified subsequently to profit or loss:					
Remeasurements of defined					
benefit plans	\$956	\$-	\$956	\$-	\$956
Share of other comprehensive income (loss) of subsidiaries, associates and joint ventures accounted for under the equity method	(190,760)	-	(190,760)	-	(190,760)
Total of other comprehensive	\$(189,804)	<u> </u>	\$(189,804)	\$-	\$(189,804)
income					

(19)Income tax

A. The major components of income tax expense (income) are as follows:

Notes to Parent-company-only Financial Statements - (Continued) (Amounts Expressed in Thousands of New Taiwan Dollars unless Otherwise Specified)

Income tax expense (income) recognized in profit or loss

_	For the year ended December 31	
_	2023	2022
Current income tax expense (income):		
Current income tax expense	\$-	\$-
Deferred tax expense (income):		
Deferred tax expense (income) relating to origination and	-	-
reversal of temporary differences		
Total income tax expense	\$-	\$-

B. Reconciliation between tax expense and the product of accounting profit multiplied by applicable tax rates is as follows:

	For the year ended December	
	2023	2022
Accounting profit (loss) before tax from continuing	\$442,388	\$270,795
operations		
Tax payable at the enacted tax rates	\$88,478	\$54,159
Tax effect of expenses not deductible for tax purposes	9	15
Tax effect of deferred tax assets/liabilities	(88,936)	(54,449)
Adjustments in respect of current income tax of prior	449	275
periods		
Total income tax expense recognized in profit or loss	\$-	\$-

C. Deferred tax assets (liabilities) relate to the following:

As of December 31, 2023 and 2022, deferred tax assets (liabilities) both amount to NT\$0, respectively.

D. Unrecognized deferred tax assets

As of December 31, 2023 and 2022, deferred tax assets that have not been recognized as they may not be used to offset future taxable profits amount to NT\$273,849 thousand and NT\$362,785 thousand, respectively.

Notes to Parent-company-only Financial Statements - (Continued) (Amounts Expressed in Thousands of New Taiwan Dollars unless Otherwise Specified)

E. The following table contains the information of unused tax losses of the Company:

The Company

	As		
Year	Dec. 31, 2023	Dec. 31, 2022	Maturity
2017	\$-	\$310,160	2027
2018	378,344	433,701	2028
2019	306,436	306,436	2029
2020	130,302	130,302	2030
2021	336,455	336,455	2031
Total	\$1,151,537	\$1,517,054	

F. The assessment of income tax return

As of December 31, 2023, income tax returns of the Company was assessed and approved up to 2021.

(20)Earnings per share

A. Basic earnings per share

Basic earnings per share is calculated by dividing net profit for the year attributable to the ordinary shareholders of the parent entity by the weighted average number of common shares outstanding during the year.

	For the year ended December 31,	
	2023	2022
Profit (loss) attributable to ordinary equity holders		
of the Company (in thousand NT\$)	\$442,388	\$270,795
Weighted average number of ordinary shares		
outstanding (in thousand shares)	132,475	132,146
Basic earnings per share (in NT\$)	\$3.34	\$2.05

B. Diluted earnings per share

Notes to Parent-company-only Financial Statements - (Continued) (Amounts Expressed in Thousands of New Taiwan Dollars unless Otherwise Specified)

Diluted earnings per share amounts are calculated by dividing the net profit attributable to ordinary equity holders of the parent entity (after adjusting any influences) by the weighted average number of ordinary shares outstanding during the year plus the weighted average number of ordinary shares that would be issued on conversion of all the dilutive potential ordinary shares into ordinary shares.

	For the year ended December 31,	
	2023	2022
Profit (loss) attributable to ordinary equity holders		
of the Company (in thousand NT\$)	\$442,388	\$270,795
Weighted average number of ordinary shares		
outstanding (in thousand shares)	132,475	132,146
Effect of dilution:		
Employee bonus – stock (in thousand shares)	192	147
Weighted average number of common shares		
outstanding after dilution (in thousand shares)	132,667	132,293
Diluted earnings per share (in NT\$)	\$3.33	\$2.05

There have been no other transactions involving ordinary shares or potential ordinary shares between the reporting date and the date of completion of the financial statements.

7. RELATED PARTY TRANSACTIONS

(1) Deal with related parties as of the end of the reporting period

Related parties and Relationship

Related parties	Relationship
Optoway Technology Incorporation	The entity with significant influence over the
	Company
Chien Hui Bin	The sibling of the chairman of the company

(2) Significant transactions with related parties

Notes to Parent-company-only Financial Statements - (Continued) (Amounts Expressed in Thousands of New Taiwan Dollars unless Otherwise Specified)

A. Sales

	For the year ended December 31,	
	2023	2022
Optoway Technology Incorporation	\$-	\$581

Selling prices to related parties are similar to those to third party customers. The collection terms with related parties were about 30 days after monthly closing, whereas the terms with other customers were 30 to 105 days after monthly closing.

- B. Optoway Technology Incorporatiothe company provided the Company the technical services in the amount of NT\$ 8,685 thousand and NT\$6,462 thousand for the year ended December 31, 2023 and 2022, respectively, which was recorded under research and development expenses. As of December 31, 2023 and 2022, the amount of NT\$790 thousand has not been paid, which were recorded under other payables related parties.
- C. Chien Hui Bin provided the Company the consulting services in the amount of NT\$ 173 thousand for the year ended December 31, 2023, which was recorded under management expenses. As of December 31, 2023, the amount of NT\$30 thousand has not been paid, which were recorded under other payables related parties
- D. For the year ended December 31, 2023, the company sold machinery to Optoway Technology Incorporation in the amount of NT\$3,091 thousand and therefore recognized gain from disposal of property, plant and equipment in the amount of NT\$159 thousand and reversal of impairment losses in the amount of NT\$27 thousand, respectively.

E. Salaries and rewards to key management of the company

	For the year ended December 31,	
	2023	2022
Short-term employee benefits	\$20,989	\$14,452
Post-employee benefits	311	442
Share-based payment		131
Total	\$21,300	\$15,025

For detailed information on the total salaries and rewards to key management of the company, please refer to the annual report of the shareholders meeting.

Notes to Parent-company-only Financial Statements - (Continued) (Amounts Expressed in Thousands of New Taiwan Dollars unless Otherwise Specified)

8. PLEDGED ASSETS

The following assets of the Company are pledged as collaterals:

	Carrying Amount As of		
Item	Dec. 31, 2023	Dec. 31, 2022	Secured liabilities
Property, plant and equipment – land	\$247,696	\$247,696	Long-term secured loans
Property, plant and equipment – buildings	232,270	240,466	Long-term secured loans
Total	\$479,966	\$488,162	

9. SIGNIFICANT CONTINGENCIES AND UNRECOGNIZED CONTRACT COMMITMENTS

As of December 31, 2023 and 2022, the details of significant contingencies and unrecognized contract commitments were as follows (in thousand dollars):

	As of	
Nature of Contract	Dec. 31, 2023	Dec. 31, 2022
Guarantee notes issued as collateral for bank loans	USD 17,500	USD 17,500
	NTD 1,025,000	NTD 1,025,000

10. <u>SIGNIFICANT DISASTER LOSS</u>

None.

11. SIGNIFICANT SUBSEQUENT EVENT

None.

12. OTHERS

(1) Categories of financial instruments

Financial assets

Notes to Parent-company-only Financial Statements - (Continued) (Amounts Expressed in Thousands of New Taiwan Dollars unless Otherwise Specified)

	As of	
	Dec. 31, 2023	Dec. 31, 2022
Financial assets measured at amortized cost:		
Cash and cash equivalents (exclude cash on hand)	\$1,832,191	\$483,720
Accounts receivables	300,474	254,402
Other receivables	25,509	14,160
Total	\$2,158,174	\$752,282
Financial liabilities		
	As	of
	Dec. 31, 2023	Dec. 31, 2022
Financial liabilities at amortized cost:		

(2) Financial risk management objectives and policies

Other payables (includes related parties)

Short-term borrowings

Long-term borrowings

Accounts payables

Total

The Company's principal financial risk management objective is to manage the market risk, credit risk and liquidity risk related to its operating activates. The Company identifies, measures, and manages the aforementioned risks based on Company's policy and risk appetite.

\$-

362,421

112,715

\$475,136

\$52,821

302,121

75,561

220,000

\$650,503

The Company has established appropriate policies, procedures and internal controls for financial risk management. Before entering into significant transactions, the due approval process by the Board of Directors and Audit Committee must be carried out based on related protocols and internal control procedures. The Company complies with its financial risk management policies at all times.

(3) Market risk

Market risk is the risk that the fair value or future cash flows of a financial instrument will fluctuate because of the changes in market prices. Market risk comprises currency risk, interest

LuxNet Corporation

Notes to Parent-company-only Financial Statements - (Continued)

(Amounts Expressed in Thousands of New Taiwan Dollars unless Otherwise Specified)

rate risk and other price risk (such as equity instruments).

In practice, it is rarely the case that a single risk variable will change independently from other risk variables. There are usually interdependencies between risk variables. However, the sensitivity analysis disclosed below does not take into account the interdependencies between risk variables.

Foreign currency risk

The Company's exposure to the risk of changes in foreign exchange rates relates primarily to the Company's operating activities (when revenue or expense is denominated in a different currency from the Company's functional currency) and the Company's net investments in foreign subsidiaries.

The Company has certain foreign currency receivables to be denominated in the same foreign currency with certain foreign currency payables; therefore natural hedge is received. Furthermore, as net investments in foreign subsidiaries are for strategic purposes, they are not hedged by the Company.

The foreign currency sensitivity analysis of the possible change in foreign exchange rates on the Company's profit is performed on significant monetary items denominated in foreign currencies as at the end of the reporting period. The Company's foreign currency risk is mainly related to the volatility in the exchange rates for foreign currency USD. The information of the sensitivity analyses is as follows:

When NTD is weakened/strengthened against foreign currency USD by 5%, the profit for the years ended December 31, 2023 and 2022 increased/decreased by NT\$13,595 thousand and NT\$5,714 thousand, respectively.

Interest rate risk

Interest rate risk is the risk that the fair value of future cash flows of a financial instrument will fluctuate because of changes in market interest rates. The Company's exposure to the risk of changes in market interest rates relates primarily to the Company's loans and receivables at variable interest rates, bank borrowings with fixed interest rates and variable interest rates.

73

Notes to Parent-company-only Financial Statements - (Continued) (Amounts Expressed in Thousands of New Taiwan Dollars unless Otherwise Specified)

The interest rate sensitivity analysis is performed on items exposed to interest rate risk as of the end of the reporting period, including investments and borrowings with variable interest rates. If interest rate increases/decreases by 10 basis points, the net income (loss) for the years ended December 31, 2023 and 2022 would increase/decrease by NT\$605 thousand and decreases / increases by NT\$59 thousand, respectively.

Equity price risk

The fair value of the Company's unlisted equity securities to market price risk arising from uncertainties about future values of the investment securities. The Company's unlisted equity securities measured at financial assets measured at fair value through other comprehensive income. The Company manages the equity price risk through diversification and placing limits on individual and total equity instruments. Reports on the equity portfolio are submitted to the Company's senior management on a regular basis. The Company's board of directors reviews and approves all equity investment decisions.

Please refer to Note 12(8) for sensitivity analysis information of other equity instruments whose fair value measurement is categorized under Level 3.

(4) Credit risk management

Credit risk is the risk that counterparty will not meet its obligations under a contract, leading to a financial loss. The Company is exposed to credit risk from operating activities (primarily for accounts receivables and notes receivables) and from its financing activities, including bank deposits and other financial instruments.

Credit risk is managed by each business unit subject to the Company's established policy, procedures and control relating to credit risk management. Credit limits are established for all counterparties based on their financial position, rating from credit rating agencies, historical experience, prevailing economic condition and the Company's internal rating criteria, etc. Certain counterparties' credit risk will also be managed by taking credit enhancing procedures, such as requesting for prepayment.

As of December 31, 2023 and 2022, accounts receivables from top ten customers represented 85% and 83% of the total accounts receivables of the Company, respectively. The credit concentration risk of other accounts receivable is relatively insignificant.

Notes to Parent-company-only Financial Statements - (Continued) (Amounts Expressed in Thousands of New Taiwan Dollars unless Otherwise Specified)

Credit risk from balances with banks and other financial instruments is managed by the Company's treasury in accordance with the Company's policy. The Company only transacts with counterparties approved by the internal control procedures, which are banks and financial institutions with good credit rating and with no significant default risk. Consequently, there is no significant credit risk for these counterparties.

The Group adopted IFRS 9 to assess the expected credit losses. Except for the trade receivables, the remaining debt instrument investments which are not measured atfair value through profit or loss, low credit risk for these investments is a prerequisite upon acquisition and by using their credit risk as a basis. An assessment is made at each reporting date as to whether the credit risk has substantially increased in order to determine the method of measuring the loss allowance and the loss ratio. As of December 31, 2023 and 2022, the Group didn't have debt instrument investments which are not measured atfair value through profit or loss.

Financial assets are written off when there is no realistic prospect of future recovery (the issuer or the debtor is in financial difficulties or bankruptcy).

(5) Liquidity risk management

The Company's objective is to a balance between continuity of funding and flexibility through the use cash and cash equivalents, bank loans, etc. The table below summarizes the maturity profile of the Company's financial liabilities based on the contractual undiscounted payments and contractual maturity. The payment amount includes the contractual interest. The undiscounted interest payment relating to borrowings with variable interest rates is extrapolated based on the estimated interest rate yield curve as at the end of the reporting period.

Non-derivative financial liabilities

	Less than 1 year	1 to 5 years	Total
As of December 31, 2023			
Accounts payables	\$362,421	\$-	\$362,421
Other payables	112,715	-	112,715

As of December 31, 2022

Notes to Parent-company-only Financial Statements - (Continued) (Amounts Expressed in Thousands of New Taiwan Dollars unless Otherwise Specified)

Short-term borrowings	\$53,284	\$-	\$53,284
Accounts payables	302,121	-	302,121
Other payables	75,561	-	75,561
Long-term borrowings	3,991	222.322	226.313

(6) Reconciliation of liabilities arising from financing activities

Reconciliation of liabilities for the year ended December 31, 2023:

			Total liabilities
	Short-term	Long-term	from financing
	borrowings	borrowings	activities
As of Jan. 1, 2023	\$52,821	\$220,000	\$272,821
Cash flows	(52,821)	(220,000)	(272,821)
Non-cash flows			
As of Dec. 31, 2023	\$ -	\$ -	\$ -

Reconciliation of liabilities for the year ended December 31, 2022:

			Total liabilities
	Short-term	Long-term	from financing
	borrowings	borrowings	activities
As of Jan. 1, 2022	\$88,150	\$320,000	\$408,150
Cash flows	(35,329)	(100,000)	(135,329)
Non-cash flows			
As of Dec. 31, 2022	\$52,821	\$220,000	\$272,821

(7) Fair values of financial instruments

A. The methods and assumptions applied in determining the fair value of financial instruments

Fair value is the price that would be received to sell a financial assets or paid to transfer a financial liabilities in an orderly transaction between market participants at the measurement date. The following methods and assumptions were used by the Company to measure or disclose the fair values of financial assets and liabilities:

Notes to Parent-company-only Financial Statements - (Continued) (Amounts Expressed in Thousands of New Taiwan Dollars unless Otherwise Specified)

- (a) The carrying amount of cash and cash equivalents, receivables, payables and other current liabilities approximate their fair value due to their short maturities.
- (b) For financial assets and liabilities traded in an active market with standard terms and conditions, their fair value is determined based on market quotation price (including listed equity securities etc.) at the report date.
- (c) Fair value of equity instruments without market quotations (including private company equity securities) are estimated using the market method valuation techniques based on parameters such as prices based on market transactions of equity instruments of identical or comparable entities and other relevant information (for example, inputs such as discount for lack of marketability, P/E ratio of similar entities and Price-Book ratio of similar entities).
- (d) Fair value of bank loans and other non-current liabilities are determined based on the counterparty prices or valuation method. The valuation method uses DCF method as a basis, and the assumptions such as the interest rate and discount rate are primarily based on relevant information of similar instrument (such as yield curves published by the Taipei Exchange, average prices for Fixed Rate Commercial Paper published by Reuters and credit risk, etc.).
- (e) The fair value of derivatives which are not options and without market quotations, is determined based on the counterparty prices or discounted cash flow analysis using interest rate yield curve for the contract period.

B. Fair value of financial instruments measured at amortized cost

The carrying amount of the Company's financial assets and liabilities measure at amortized cost approximates their fair value.

C. Fair value measurement hierarchy for financial instruments

Please refer to Note 12(8) for fair value measurement hierarchy for financial instruments of the Company.

(8) Fair value measurement hierarchy

Notes to Parent-company-only Financial Statements - (Continued) (Amounts Expressed in Thousands of New Taiwan Dollars unless Otherwise Specified)

A. Fair value measurement hierarchy

All assets and liabilities for which fair value is measured or disclosed in the financial statements are categorized within the fair value hierarchy, based on the lowest level input that is significant to the fair value measurement as a whole. Level 1, 2 and 3 inputs are described as follows:

- Level 1 Quoted (unadjusted) market prices in active markets for identical assets or liabilities that the entity can access at the measurement date
- Level 2 Inputs other than quoted prices included within Level 1 that are observable for the asset or liability, either directly or indirectly

Level 3 – Unobservable inputs for the asset or liability

For assets and liabilities that are recognized in the financial statements on a recurring basis, the Company determines whether transfers have occurred between Levels in the hierarchy by re-assessing categorization at the end of each reporting period.

B. Fair value measurement hierarchy of the Company's assets and liabilities

The Company does not have assets that are measured at fair value on a non-recurring basis and fair value measurement hierarchy of the Company's assets and liabilities.

Transfers between Level 1 and Level 2 during the period

For the year ended December 31, 2023 and 2022, there were no transfers between Level 1 and Level 2 fair value hierarchy.

Reconciliations for fair value measurement in Level 3 of the fair value hierarchy

For the year ended December 31, 2023 and 2022, there were no fair value hierarchy for movements during the period.

(9) Significant financial assets and liabilities denominated in foreign currencies

	As of	
December 31, 2022		December 31, 2021

Notes to Parent-company-only Financial Statements - (Continued)
(Amounts Expressed in Thousands of New Taiwan Dollars unless Otherwise Specified)

	Foreign	Exchange		Foreign	Exchange	
_	currencies	rate	NTD	currencies	rate	NTD
Financial assets						
Monetary items:						
USD	\$18,322	30.70	\$562,779	\$13,918	30.71	\$427,432
Financial liabilities	<u> </u>					
Monetary items:						
USD	\$9,475	30.70	\$290,887	\$10,197	30.71	\$313,150

The above information is disclosed based on the carrying amount of foreign currency (after converted to functional currency).

The Company's entities' functional currencies are various and hence is not able to disclose the information of exchange gains and losses of monetary financial assets and liabilities by each significant assets and liabilities denominated in foreign currencies. The foreign exchange gain (loss) were NT\$1,863 thousand and NT\$12,179 thousand for the years ended December 31, 2023 and 2022, respectively.

(10) Capital management

The primary objective of the Company's capital management is to ensure that it maintains a strong credit rating and healthy capital ratios in order to support its business and maximize shareholder value. The Company manages and adjusts its capital structure considering changes in economic conditions. To maintain or adjust the capital structure, the Company may adjust dividend payment to shareholders, return capital to shareholders or issue new shares.

13. OTHER DISCLOSURES

(1) Information on significant transactions

A. Financing provided to others: Please refer to attachment 1.

Notes to Parent-company-only Financial Statements - (Continued) (Amounts Expressed in Thousands of New Taiwan Dollars unless Otherwise Specified)

- B. Endorsement/Guarantee provided to others: None.
- C. Marketable securities held as of December 31, 2023 (excluding investments in subsidiaries, associates and joint ventures): Please refer to attachment 2.
- D. Individual securities acquired or disposed of with accumulated amount of at least NT\$ 300 million or 20 percent of the paid-in capital for the year ended December 31, 2023: None.
- E. Acquisition of individual real estate with amount of at least NT\$300 million or 20 percent of the paid-in capital for the year ended December 31, 2023: None.
- F. Disposal of individual real estate with amount of at least NT\$300 million or 20 percent of the paid-in capital for the year ended December 31, 2023: None.
- G. Related party transactions with purchase or sales amount of at least NT\$100 million or 20 percent of the paid-in capital for the year ended December 31, 2023: None.
- H. Receivables from related parties of at least NT\$100 million or 20 percent of the paid-in capital as of December 31, 2023: None.
- I. Derivative instrument transactions: None.

(2) Information on investees

- A. Investees over whom the Company exercises significant influence or control (excluding investees in Mainland China): Please refer to attachment 3.
- B. Investees over which the Company exercises control shall be disclosed of information under Note 13(1):
 - (a) Financing provided to others: None.
 - (b) Endorsement/Guarantee provided to others: None.
 - (c) Marketable securities held as of December 31, 2023 (excluding investments in subsidiaries, associates and joint ventures): None.

Notes to Parent-company-only Financial Statements - (Continued) (Amounts Expressed in Thousands of New Taiwan Dollars unless Otherwise Specified)

- (d) Individual securities acquired or disposed of with accumulated amount of at least NT\$300 million or 20 percent of the paid-in capital for the year ended December 31, 2023: None.
- (e) Acquisition of individual real estate with amount of at least NT\$300 million or 20 percent of the paid-in capital for the year ended December 31, 2022: None.
- (f) Disposal of individual real estate with amount of at least NT\$300 million or 20 percent of the paid-in capital for the year ended December 31, 2023: None.
- (g) Related party transactions with purchase or sales amount of at least NT\$100 million or 20 percent of the paid-in capital for the year ended December 31, 2023: None.
- (h) Receivables from related parties of at least NT\$100 million or 20 percent of the paid-in capital as of December 31, 2022: None.
- (i) Derivative instrument transactions: None.
- (3) Information on investments in Mainland China: None.
- (4) Information of major shareholders:

Shares		Percentage of
Name	Number of shares	ownership
Optoway Technology Incorporation	n 15,620,000	11.09%
TriKnight Capital Corporation	12,930,990	9.18%

14. OPERATING SEGMENT

The Company has provided the operating segments disclosure in the consolidated financial statements.

LUXNET CORPORATION

Loans to other parties

For the Years Ended December 31, 2023

Attachment 1

(In Thousands of New Taiwan Dollars)

														Limit of	
									Amount of sales					financing	
			Financial	Maximum		Actual			to	Reason	Loss	Colla	ateral	amount for	Limit of total
NO.			accounting	balance for the	Ending	amount	Interes	Nature of	(purchases from)	for	Allowanc			individual	financing
(Note1)	Lender	Counter-party	account	period	balance	provided	t rate	financing	counter-party	financing	e	Item	Value	counter-party	amount
	Luxnet	(Suzhou)						Need for short							
	Corporatio	Corporation						term		Business					
0	n	Limited	Other receivables	\$3,003	\$18,156	\$3,003	2.00%	financing	\$-	turnover	\$3,003	-	\$-	\$303,599	\$1,214,394
				(NI (5)	(NT 4 5)	(NI / 5)									(NI 4 2)
				(Note 5)	(Note 5)	(Note 5)								(Note 2,4)	(Note 3)

Note 1: Luxnet corporation is coded "0".

Note 2: The amount loaned to a company from the Company or from subsidiaries shall not exceed 10% of the entity's net worth.

Note 3: The total amounts loaned to all companies shall not exceed 40% of the Company's net worth.

Note 4: According to the Company's "Procedure to provide financing to others", a public offering company that meets the requirements of Article 3, paragraph 4

LUXNET CORPORATION

Marketable Securities Held (Excluding Investments in Subsidiaries, Associates and Jointly Ventures)

As of December 31, 2023

Attachment 2

		5		As of December 31, 2022			van Dollar	
Name of Held Company	Type and Name of Marketable Securities	Relationship with the Issuer	Financial Statement Account	Shares (Unit)	Book Value	Percentage of ownership	Fair Value	Note
	Stock:	155001	T manetar statement recount	(Cint)	Dook value	or ownership	1 an value	11000
Luxnet Corporation	BANDWIDTH10, INC	-	Financial assets measured at fair val	220	\$2,951	-%	\$-	
I			through other comprehensive					
			income, noncurrent					
Toptrans Corporation Limit	Toptrans (Suzhou) Corporation Limited	-	Financial assets measured at fair val	-	143,483	9.90%	131,836	
			through other comprehensive					
			income, noncurrent					
	Subtotal				146,434		\$131,836	
	Add: Unrealized gains (losses) on equity				(14,598)			
	instruments investment measured at fair							
	value through other comprenensive income							
	Total				\$131,836			

LUXNET CORPORATION

Investees over Which the Company Exercise Significant Influence or Control Directly or Indirectly (Excluding Investees in Mainland China)

As of December 31, 2023

Attachment 3

(In Thousands of Foreign Currency / New Taiwan Dollars)

				Original Invest	ment Amount		Ending bal	ance	Net Income	Share of Income	
			Main Business and	As of Dec.	As of Dec.		ownership		(Loss) of	(Loss) of the	
Investor	Investee	Business Location	Product	31, 2022	31, 2021	Shares	(%)	Book Value	the Investee	Investee	Note
Luxnet Corporation	Toplight Corporation	Seychelles	Holding company	\$122,980	\$122,980	4,000	100.00%	\$131,836	\$-	\$-	Subsidary
Toplight Corporation	Toptrans Corporation Limite	Hong Kong	Holding company	\$122,980	\$122,980	4,000	100.00%	\$131,836	\$-	\$-	Sub-subsidary

LUXNET CORPORATION

1. Statement of Cash and cash equivalents

As of December 31, 2022

Item	Description	Amount	(In Thousands of New Taiwan Dollars) Note
Cash on hold	Description	\$75	1.Cash and Cash Equivalents
Cush on hold		Ψ13	were not pledged.
			2.Exchange Rate on December 31, 2023
			USD 1=NTD 30.70
			RMB 1=NTD 4.32
			JPY 1=NTD 0.2174
Savings:			JF1 1-N1D 0.21/4
First Bank - Heping Branch	Saving Account	241,164	
CTBC Bank - Taoyuan Branch	Saving Account	175,577	
·			
Fubon Bank - Chungli Branch	Saving Account	70,965	
Changhua Bank - Puhsin Branch	Saving Account	39,245	
Mega Bank - Hsinchu Science Park Chutsuen Branch	Saving Account	30,412	LICDA74
CTBC Bank - Taoyuan Branch	Foreign currency	14,544	USD474
Changhua Bank - Puhsin Branch	Foreign currency	11,898	USD388
Taishin Bank - Offshore banking Unit	Saving Account	11,567	
Fubon Bank - Chungli Branch	Foreign currency	3,868	USD126
First Bank - Heping Branch	Foreign currency	ŕ	USD78
Taishin Bank - Offshore banking Unit	Foreign currency	1,813	USD59
Others (lower than 1,000 of the account balance.)	Foreign currency	1,568	
Subtotal		605,011	
Time deposits:			
Fubon Bank - Chungli Branch	Interest rate 1.37%	1,000,000	
CTBC Bank - Taoyuan Branch	Interest rate 5.19%	46,050	USD1,500
CTBC Bank - Taoyuan Branch	Interest rate 5.25%	61,400	USD2,000
CTBC Bank - Taoyuan Branch	Interest rate 5.31%	76,750	USD2,500
Mega Bank - Hsinchu Science Park Chutsuen Branch	Interest rate 4.73%	42,980	
Subtotal		1,227,180	
Total		\$1,832,191	

LUXNET CORPORATION

2. Statetment of Accounts receivable, net

As of December 31, 2023

Client Name	Description	Amount	Note
Customer of LC01082		\$245,324	The account receivables incurred mainly from
Customer of LC20176		47,400	operating activities.
Customer of LC20188		40,883	
Others	The amount of individual client included	14,297	
	in others does not exceed 5% of the account balance.		
Subtotal		347,904	
Less: loss allowance		(47,430)	
Net		\$300,474	
		+000,000	

LUXNET CORPORATION

3. Statetment of Other receivables, net

As of December 31, 2023

Item	Amount	Note
VAT refund	\$24,896	
Interest receivable	613	
Subtotal	25,509	
Other receivable	3,003	
Less: loss allowance	(3,003)	
Subtotal	<u>-</u>	
Total	\$25,509	

LUXNET CORPORATION

4. Statetment of Current tax assets, net

As of December 31, 2023

Item	Amount	Note
Income tax refund	\$870	

LUXNET CORPORATION

5. Statement of Inventories

As of December 31, 2023

	Α	Amount	nousands of ivew Tarwan Donars)
Item	Cost	Net Realizable Value	Note
Raw materials	\$366,018		1.Inventories were not pledged.
Less: allowance for inventory valuation losses	(54,744)		2.Inventories are valued at
Subtotal	311,274	\$312,174	lower of cost or net
Work in progress	79,440		realizable value item by item.
Less: allowance for inventory valuation losses	(4,870)		
Subtotal	74,570	74,570	
Finished goods	203,941		
Less: allowance for inventory valuation losses	(29,838)		
Subtotal	174,103	174,606	
Net	\$559,947	\$561,350	

LUXNET CORPORATION

6.Statement of Other prepaid expense

As of December 31, 2023

Item	Amount	Note
Prepaid repair and maintenance	\$2,263	
Prepaid insurance	498	
Prepaid fixture	281	
Prepaid professional services fees	236	
Other prepaid expense	274	
Total	\$3,552	

LUXNET CORPORATION

7. Statement of Other current assets

As of December 31, 2023

Amount	Note
2,039	
108	
\$2,361	
	108

LUXNET CORPORATION

8. Statement of Changes in Investment Accounted for Under the Equity Method

For the Year ended December 31, 2023

(In Thousands of New Taiwan Dollars; thousand shares)

	As of Janu	uary 1, 2023	Add	litions	De	crease	As of	December 3	31, 2023	Fair Value/N	et assets value		
	G.		a.		G1		a.			Unit		Collateral	Note
Investee companies	Shares	Amount	Shares	Amount	Shares	Amount	Shares	%	Amount	price(NTD)	Total amount		
Toplight Corporation	4,000	\$126,347	-	\$5,486	-	\$-	4,000	100.00%	\$131,833	\$32.96	\$131,833	None	

Note1: Including unrealized gain (loss) on equity instruments measured at fair value through other comprehensive income recognized under equity method amounted to NT\$(190,760) thousand.

LUXNET CORPORATION

9. Statement of Contract Liabilities

As of December 31, 2023

Item	Description	Amount	Note
Customer of LC01082		\$5,543	
Customer of LC01004		712	
Total		\$6,255	

LUXNET CORPORATION

10. Statement of Accounts Payable

As of December 31, 2023

X7 1 X7	D. J. J.	A .	(In Thousands of New Taiwan Dollars)
Vendor Name	Description	Amount	Note
Supplier of LV221309		\$173,019	The account payables incurred mainly from
Supplier of LV221085		67,087	operating activities and not related party transactions.
Supplier of LV221208		30,253	The account payables incurred mainly from
Supplier of LV221076		25,353	operating activities and not related party transactions.
Others	The amount of individual vendor included	66,709	
	in "others" does not exceed 5% of the		
	account balance.		
Total		\$362,421	

LUXNET CORPORATION

11. Statement of Other Payables

As of December 31, 2023

	(III III)	usands of New Tarwan Donars)
Item	Amount	Note
Accrued payroll	\$34,656	
Accrued employee compensation	23,784	
Accrued insurance	9,514	
Accrued packaging consumables	5,872	
Accrued repair and maintenance	2,730	
Accrued professional services fees	2,183	
Accrued directors remuneration	2,113	
Others	31,043	
Total	\$111,895	

LUXNET CORPORATION

12. Statement of Other Current Liabilities

As of December 31, 2023

Item	Amount	Note
Temporary receipts	\$1,444	
Receipts under custody	1,256	
Total	\$2,700	

LUXNET CORPORATION

13. Statement of Operating Revenues

For the Year ended December 31, 2023

-		(III THOUSanus (of New Taiwan Dollars)
Item	Quanity	Amount	Note
Sale of goods			
Active components for optical	1,059	\$2,734,665	
communication and modules			
Chips	3,502	135,536	
Others	248	86,286	
Total		\$2,956,487	

14. Statement of Operating Costs

For the Year ended December 31, 2023

	(III Thousands of	New Taiwan Dollars)
Item	Amount	Note
Raw materials		
Beginning balance of raw materials	\$244,673	
Add: Raw materials purchased	1,993,063	
Less:Transferred to sale	(1,358)	
Transferred to department	(18,772)	
Transferred to expenses and others	75,477	
Transferred to finish goods	(846)	
Loss from disposed	(9,841)	
Ending balance	(366,018)	
Raw materials used	1,916,378	
Direct labor	131,853	
Manufacturing overhead (Detailed list 17)	280,144	
Transferred to service cost	(56,727)	
Manufacturing cost	2,271,648	
Work in process, beginning balance	93,989	
Add: Others	805	
Less:Transferred to sale	(7,313)	
Work in process, ending balance	(79,440)	
Cost of finished goods	2,279,689	
Finished goods, beginning balance	270,646	
Add: Transferred from raw materials		
Others	846	
Less:Transfer to department	(4,846)	
Loss from disposed	(103,345)	
Finished goods, ending balance	(203,941)	
Cost of goods sold and production	2,239,049	
Cost of raw material and work in process sold	8,671	
Loss (Gain) from inventory market decline	(52,831)	
and write-off obsolescence		
Loss from disposed	113,186	
Gains on sale of scrap	(298)	
Service cost	56,727	
Others - employee compensation	18,233	
Total	\$2,382,737	

LUXNET CORPORATION

15. Statement of Manufacting Overhead

For the Year ended December 31, 2023

Itom		Note
Item	Amount	Note
Salaries and wages	\$82,005	
Repairs and maintenances expenses	14,177	
Packing expenses	7,666	
Utilities expense	23,731	
Insurance expense	9,735	
Taxes expence	2,217	
Depreciation	82,426	
Amortization	1,320	
Meal expense	3,494	
Consumable materials and tools	21,742	
Inspection expense	4,887	
Gas expense	4,615	
Others	22,129	
Total	\$280,144	

LUXNET CORPORATION

16. Statement of Selling and Marketing

For the Year ended December 31, 2023

	(III THE	busands of New Taiwan Dollars)
Item	Amount	Note
Salaries and wages	\$5,954	
Travelling expense	302	
Shipping	459	
Postage expenses	162	
Insurance expense	636	
Entertainment expense	116	
Depreciation	157	
Amortization	7	
Meal expense	196	
Others	606	
Total	\$8,595	

LUXNET CORPORATION

17. Statement of General and Administrative

For the Year ended December 31, 2023

	(In Tho	usands of New Taiwan Dollars)
Item	Amount	Note
Salaries and wages	\$46,620	
Travelling expense	970	
Repairs and maintenances expenses	1,829	
Insurance expense	2,378	
Depreciation	606	
Amortization	83	
Meal expense	635	
Employee benefits	2,970	
Professional service fees	4,175	
Miscellaneous purchase	3,883	
Others	4,093	
Total	\$68,242	

LUXNET CORPORATION

18. Statement of Research and Development

For the Year ended December 31, 2023

	(III THOU	Isanus of New Tarwan Donars)
Item	Amount	Note
Salaries and wages	\$23,313	
Insurance expense	2,202	
Depreciation	10,351	
Amortization	504	
Meal expense	708	
Professional service fees	9,085	
Others	7,775	
Total	\$53,938	

LUXNET CORPORATION Chairman Huei Ming Chien